S ш \supset G ۹ ш ۷ Œ ш O O 0 S ш ۲ _ Z _



012





UNITED SOCCER LEAGUES

1715 N. Westshore Blvd., Suite 825

Tampa, FL 33607 P: 813.963.3909

F: 813.963.3807

THE DEVELOPMENT LEADER

Founded in 1986, the original vision for USL's system of leagues was to provide teams with the opportunity to create a true soccer pyramid. That vision soon became reality and more than a quarter-century later USL clubs are able to field teams starting at the youth level (Super Y League & Super-20 League), the amateur level (PDL & W-League) and the professional level (USL PRO & MISL).

What will the future bring? With soccer's momentum growing at all levels throughout North America and the Caribbean, USL will continue to explore growth opportunities and set the standard for the quality of the action on the field and the level of service provided to clubs by the dedicated staff at league headquarters in Tampa, Florida.

ACKNOWLEDGEMENTS

Special Thanks: USL Staff, U.S. Soccer, Major League Soccer, Canadian Soccer Association, CONCACAF Photography Thanks for Media Guide and USLsoccer.com - MLS, USSF, CSA, Getty Images

© 2012 United Soccer Leagues, LLC, All rights reserved.

* ALL SCHEDULES IN ET & SUBJECT TO CHANGE

© 2012 United Soccer Leagues, LLC, All rights reserved. Confidential: do not copy or redistribute.



TABLE OF CONTENTS

Growing the Game. 4 USL Online 5 Expanding International Horizons. 6 League Alignments 7 About USL 8 Key Dates/NuRock Soccer Holdings 9 Contact USL 10 USL Staff 11-16 US Soccer Federation. 17 US Open Cup. 18 Open Cup History. 19
USL PRO
Antigua Barracuda FC24
Charleston Battery
Dayton Dutch Lions27
Harrisburg City Islanders28
LA Blues SC
Pittsburgh Riverhounds31
Richmond Kickers
Wilmington Hammerheads34
MISL
MISL36
PDL
2011 PDL Championship38
Austin/Baltimore39
Bermuda/Boston
Carolina/Central Jersey41
,
CFC/Chicago Fire43
Chicago Inferno/Cincinnati44
Chicago Inferno/Cincinnati
Chicago Inferno/Cincinnati 44 Des Moines/El Paso 45 FC Jax/FC Tucson 46 Forest City/Fraser Valley 47
Chicago Inferno/Cincinnati 44 Des Moines/EI Paso 45 FC Jax/FC Tucson 46 Forest City/Fraser Valley 47 Fredericksburg/Fresno 48
Chicago Inferno/Cincinnati 44 Des Moines/El Paso 45 FC Jax/FC Tucson 46 Forest City/Fraser Valley 47
Chicago Inferno/Cincinnati. 44 Des Moines/El Paso. 45 FC Jax/FC Tucson. 46 Forest City/Fraser Valley. 47 Fredericksburg/Fresno. 48 Fort Lauderdale/GPS Portland 49 Hamilton/IMG Bradenton. 50 Jersey/Kansas City. 51
Chicago Inferno/Cincinnati 44 Des Moines/El Paso 45 FC Jax/FC Tucson 46 Forest City/Fraser Valley 47 Fredericksburg/Fresno 48 Fort Lauderdale/GPS Portland 49 Hamilton/IMG Bradenton 50 Jersey/Kansas City 51 Kitsap/LA Misioneros 52
Chicago Inferno/Cincinnati. 44 Des Moines/El Paso. 45 FC Jax/FC Tucson. 46 Forest City/Fraser Valley. 47 Fredericksburg/Fresno. 48 Fort Lauderdale/GPS Portland. 49 Hamilton/IMG Bradenton. 50 Jersey/Kansas City. 51 Kitsap/LA Misioneros. 52 Laredo/Long Island. 53 Michigan/Mississippi. 54
Chicago Inferno/Cincinnati 44 Des Moines/El Paso 45 FC Jax/FC Tucson 46 Forest City/Fraser Valley 47 Fredericksburg/Fresno 48 Fort Lauderdale/GFS Portland 49 Hamilton/IMG Bradenton 50 Jersey/Kansas City 51 Kitsap/LA Misioneros 52 Laredo/Long Island 53 Michigan/Mississippi 54 Nashville/New Jersey 55
Chicago Inferno/Cincinnati 44 Des Moines/El Paso. 45 FC Jax/FC Tucson 46 Forest City/Fraser Valley. 47 Fredericksburg/Fresno 48 Fort Laudendale/GPS Portland 49 Hamilton/IMG Bradenton 50 Jersey/Kansas City 51 Kitsap/LA Misioneros 52 Laredo/Long Island 53 Michigan/Mississippi 54 Nashville/New Jersey 55 New Orleans/North Sound 56
Chicago Inferno/Cincinnati. 44 Des Moines/El Paso. 45 FC Jax/FC Tucson. 46 Forest City/Fraser Valley. 47 Fredericksburg/Fresno. 48 Fort Lauderdale/GPS Portland 49 Hamilton/IMG Bradenton. 50 Jersey/Kansas City. 51 Kitsap/LA Misioneros. 52 Laredo/Long Island. 53 Michigan/Mississippi. 54 Nashville/New Jersey. 55 New Orleans/North Sound. 56 Northern Virginia/Ocala. 57 Ocean City/Ogden. 58
Chicago Inferno/Cincinnati 44 Des Moines/El Paso 45 FC Jax/FC Tucson 46 For St. City/Fraser Valley 47 Fredericksburg/Fresno 48 Fort Lauderdale/GFS Portland 49 Hamilton/IMG Bradenton 50 Jersey/Kansas City 51 Kitsap/LA Misioneros 52 Laredo/Long Island 53 Michigan/Mississippi 54 Nashville/New Jersey 55 New Orleans/North Sound 56 Northern Virginia/Ocala 57 Ocean City/Ogden 58 Orange County/Orlando City 59
Chicago Inferno/Cincinnati 44 Des Moines/El Paso. 45 FC Jax/FC Tucson. 46 Forest City/Fraser Valley. 47 Fredericksburg/Fresno. 48 Fort Lauderdale/GPS Portland. 49 Hamilton/IMG Bradenton. 50 Jersey/Kansas City. 51 Kitsap/LA Misioneros. 52 Laredo/Long Island. 53 Michigan/Mississippi. 54 Nashville/New Jersey. 55 New Orleans/North Sound. 56 Northern Virginia/Ocala. 57 Ocean City/Ogden 58 Orange County/Orlando City. 59 Ottawa/Pali. 60 Palmetto FC/Panama City Beach. 61
Chicago Inferno/Cincinnati. 44 Des Moines/El Paso. 45 FC Jax/FC Tucson 46 Forest City/Fraser Valley. 47 Fredericksburg/Fresno 48 Fort Lauderdale/GPS Portland 49 Hamilton/IMG Bradenton 50 Jersey/Kansas City 51 Kitsap/LA Misioneros 52 Laredo/Long Island 53 Michigan/Mississippi 54 Nashville/New Jersey 55 New Orleans/North Sound 56 Northern Virginia/Ocala 57 Ocean City/Ogden 58 Orange County/Orlando City 59 Ottawa/Pali 60 Palmetto FC/Panama City Beach 61 Portland/Reading 62
Chicago Inferno/Cincinnati 44 Des Moines/El Paso. 45 FC Jax/FC Tucson. 46 Forest City/Fraser Valley. 47 Fredericksburg/Fresno. 48 Fort Lauderdale/GPS Portland. 49 Hamilton/IMG Bradenton. 50 Jersey/Kansas City. 51 Kitsap/LA Misioneros. 52 Laredo/Long Island. 53 Michigan/Mississispip. 54 Nashville/New Jersey. 55 New Orleans/North Sound. 56 Northern Virginia/Ocala. 57 Ocean City/Ogden. 58 Orange County/Orlando City. 59 Ottawa/Pali. 60 Palmetto FC/Panama City Beach. 61 Portland/Reading. 62 Real Colorado/Real Maryland. 63
Chicago Inferno/Cincinnati. 44 Des Moines/El Paso. 45 FC Jax/FC Tucson. 46 For St. City/Fraser Valley. 47 Fredericksburg/Fresno. 48 Fort Lauderdale/GPS Portland. 49 Hamilton/IMG Bradenton. 50 Jersey/Kansas City. 51 Kitsap/LA Misioneros. 52 Laredo/Long Island. 53 Michigan/Mississippi. 54 Nashville/New Jersey. 55 New Orleans/North Sound. 56 Northern Virginia/Ocala. 57 Ocean City/Ogden. 58 Orange County/Orlando City. 59 Ottawa/Pali. 60 Palmetto FC/Panama City Beach. 61 Portland/Reading. 62 Real Colorado/Real Maryland. 63 River City/Seacoast. 64 Sounders FC/Southern California. 65
Chicago Inferno/Cincinnati. 44 Des Moines/El Paso. 45 FC Jax/FC Tucson. 46 Forest City/Fraser Valley. 47 Fredericksburg/Fresno. 48 Fort Lauderdale/GPS Portland. 49 Hamilton/IMG Bradenton. 50 Jersey/Kansas City. 51 Kitsap/LA Misioneros. 52 Laredo/Long Island. 53 Michigan/Mississispip. 54 Nashville/New Jersey. 55 New Orleans/North Sound. 56 Northern Virginia/Ocala. 57 Ocean City/Ogden. 58 Orange County/Orlando City. 59 Ottawa/Pali. 60 Palmetto FC/Panama City Beach. 61 Portland/Reading. 62 Real Colorado/Real Maryland. 63 River City/Seacoast. 64 So. West Virginia/Springfield. 66
Chicago Inferno/Cincinnati. 44 Des Moines/El Paso. 45 FC Jax/FC Tucson. 46 For St. City/Fraser Valley. 47 Fredericksburg/Fresno. 48 Fort Lauderdale/GPS Portland. 49 Hamilton/IMG Bradenton. 50 Jersey/Kansas City. 51 Kitsap/LA Misioneros. 52 Laredo/Long Island. 53 Michigan/Mississippi. 54 Nashville/New Jersey. 55 New Orleans/North Sound. 56 Northern Virginia/Ocala. 57 Ocean City/Ogden. 58 Orange County/Orlando City. 59 Ottawa/Pali. 60 Palmetto FC/Panama City Beach. 61 Portland/Reading. 62 Real Colorado/Real Maryland. 63 River City/Seacoast. 64 Sounders FC/Southern California. 65 So. West Virginia/Springfield. 66 St. Louis/Texas. 67 Thunder Bay/Toronto. 68
Chicago Inferno/Cincinnati. 44 Des Moines/El Paso. 45 FC Jax/FC Tucson. 46 Forest City/Fraser Valley. 47 Fredericksburg/Fresno. 48 Fort Lauderdale/GPS Portland. 49 Hamilton/IMG Bradenton. 50 Jersey/Kansas City. 51 Kitsap/LA Misioneros. 52 Laredo/Long Island. 53 Michigan/Mississippi. 54 Nashville/New Jersey. 55 New Orleans/North Sound. 56 Northern Virginia/Ocala. 57 Ocean City/Ogden. 58 Orange County/Orlando City. 59 Ottawa/Pali. 60 Palmetto FC/Panama City Beach. 61 Portland/Reading. 62 Real Colorado/Real Maryland. 63 River City/Seacoast. 64 Sounders FC/Southern California. 65 So. West Virginia/Springfield. 66 St. Louis/Texas. 67 Thunder Bay/Toronto. 68 Vancouver/Ventura County.
Chicago Inferno/Cincinnati. 44 Des Moines/El Paso. 45 FC Jax/FC Tucson. 46 For St. City/Fraser Valley. 47 Fredericksburg/Fresno. 48 Fort Lauderdale/GPS Portland. 49 Hamilton/IMG Bradenton. 50 Jersey/Kansas City. 51 Kitsap/LA Misioneros. 52 Laredo/Long Island. 53 Michigan/Mississippi. 54 Nashville/New Jersey. 55 New Orleans/North Sound. 56 Northern Virginia/Ocala. 57 Ocean City/Ogden. 58 Orange County/Orlando City. 59 Ottawa/Pali. 60 Palmetto FC/Panama City Beach. 61 Portland/Reading. 62 Real Colorado/Real Maryland. 63 River City/Seacoast. 64 Sounders FC/Southern California. 65 So. West Virginia/Springfield. 66 St. Louis/Texas. 67 Thunder Bay/Toronto. 68







TABLE OF CONTENTS





W-LEAGUE

W-LEAGUE	
2011 W-League Championship	77
Atlanta/Central SC	78
Charlotte/Colorado Rapids	79
Colorado Rush/D.C. United	80
Dayton/FC Jax	81
Fredericksburg/Hamilton	82
LA/Laval	83
London/Long Island	84
NJ Rangers/NJ Wildcats	85
New York/North Jersey	
Northern Virginia/Ottawa	87
Pali/Quebec City	88
Rochester/Santa Clarita	89
Seattle/Toronto	90
Vancouver/Victoria	91
Virginia Beach/VSI Tampa	92

SUPER-20 & SUPER '

SUPER-EU & SUPER	
About Super Y	94
About Super-20	95
SYL First 11	96
S20 First 11	97
SYL ODP	98
2011 SYL North American Finals99	-105
2011 Super-20 Finals106-	107

MB5

About Major Beach Soccer......109

GENERAL INFO

GENERAL INFO	
2012 Rules	111-112
USL Hall of Fame	113-115
Historical Info/Attendance	116-117
USL PRO History	118
USL-1 History	119-131
USL-2 History	
PDL History	143-161
W-League History	162-174
All-Time USL Youth Champions	175
USL Partners	176
MLS Directory	177
Federation Directories	178
MLS/WPS Drafts	179
Kids Kicking Cancer	180





GROWING THE GAME

When USL launched its outdoor program in 1989, there were only 19 professional soccer teams in the country and no organized lower divisions for the sport. That eight-team USL outdoor league has grown into the 73-team Premier Development League while USL has developed into one of the most sophisticated sports organizations in the U.S. and Canada.

Always a pioneer in the sport, USL launched the W-League in 1995 - long before women's professional soccer was born - and created the first national youth league with the Super Y-League in 1999. Today, USL oversees the development of players, coaches, referees and administrators that participate in six different leagues that encompass more than 120 men's and women's franchises and more than 500 youth teams.



USL has also seen its players go on to represent their countries in international competition. This summer the U.S. Men's National Team will begin qualifying for the 2014 World Cup with players who have developed through the USL system such as Tim Howard, Jozy Altidore, Juan Agudelo, Teal Bunbury, C.J. Sapong and Tim Ream likely to play key roles, as will Canada with players such as 2011 MLS Most Valuable Player Dwayne De Rosario. The list includes veterans who got their break in the professional game in the USL First Division, such as De Rosario with the Richmond Kickers, to Premier Development League products like Ream, Bunbury and Sapong.

Leading the charge as the first generation of Super Y-League alums to reach the world stage was Altidore, and he has now been joined by Agudelo. The vertically-integrated structure of USL has been in place for a decade and the dividends of the early years are already beginning to show. With USL and Major League Soccer teams focused on growing the game through a dedicated pyramid of soccer leagues from the youth ranks to the pros, future generations will continue to improve, year after year and tournament after tournament.

The dedication USL has shown to the women's game through the W-League has paid off for not only the U.S. and Canadian Women's National Teams, but also for players from other countries. At the 2011 Women's World Cup in Germany, 62 former W-League players took to the field, including the United States' Abby Wambach, Christie Rampone and Alex Morgan, Canada's Christine Sinclair and Japan's Homare Sawa, who was named the FIFA Women's World Player of the Year after leading her nation to victory.

In January of 2012, the Major League Soccer SuperDraft saw 26 PDL players selected, including No.1 selection Andrew Wenger of Reading United and the Carolina Dynamo, and the WPS Draft featured 11 former W-League players, including No.1



selection Sydney Leroux, who was the W-League's Rookie of the Year in 2011, and will return to the league this summer as a member of the Seattle Sounders Women and a fully-fledged member of the U.S. Women's National Team.



USLSOCCER.COM

USLsoccer.com is a network of league-specific websites, providing fans of each of USL's leagues a distinctly branded home base on the web. The USL Soccer Network features a distinct USLsoccer.com home page encompassing all of USL's professional and amateur leagues, and it offers unique sites for each league as well. Redesigned recently, the sites offer, the sites offer easier navigation, new and improved content options and a unique league brand for soccer

fans to connect with while continuing to provide all the latest news, scores and features from throughout USL.

The five stand-alone sites feature USL PRO, the MISL, the PDL, the W-League and USL Youth Development. An easy-to-use drop down box allows fans to navigate back and forth between the various league sites on the USL Soccer Network.

Fans visiting the USL PRO, MISL, PDL, W-League and Youth Development sites will receive the latest news and notes regarding each league as well as team and player information, schedules, stats and standings. The "News" tab offers

fans access to all the scores and highlights from national and international events featuring USL clubs, such as the Lamar Hunt U.S. Open Cup and the CONCACAF Champions League.

The "Events" tab is where fans can go for features and info about annual USL events such as the Super Y-League North American Finals, men's and women's player combines and the Super Y-League ODP showcases.



JOIN US NOW!



USL on Facebook

www.facebook.com/uslsoccer www.facebook.com/USLPRO www.facebook.com/ MajorIndoorSoccerLeague www.facebook.com/USLPDL www.facebook.com/USLWLeague www.facebook.com/SUPER20League www.facebook.com/SUPERYLeague www.facebook.com/MajorBeachSoccer



USL on Twitter

@USLsoccer @USLPRO

@MISLsoccer

@USLPDL

@USLWLeague

@Super20League @SuperYLeague



YouTube Channel www.youtube.com/ UnitedSoccerLeagues

EXPANDING INTERNATIONAL HORIZONS

USL has long been a leader when it comes to international influence of players, clubs, and executives in North America. Given the organization's unique landscape of clubs from the youth to professional ranks, USL provides many opportunities for foreign clubs to develop affiliations and partnerships with its franchises.

Identifying talented players and creating new commercial opportunities is a priority for clubs around the world, and USL provides clubs the best platform to connect these opportunities with clubs that desire to have a presence in North America.

In 2008, USL embarked on an international development initiative to connect USL clubs with foreign counterparts. As part of this initiative, USL partnered with Beswicks Sports, the specialist sports division of the United Kingdom-based legal group Beswicks. As USL's representative in the UK to broker partnerships between British football clubs and USL franchises, Beswicks Sports has been able to open up new avenues for clubs from across the Atlantic to make new professional partnerships.

The partnership with Beswicks Sports paid immediate dividends for USL, formalizing affiliations with English clubs such as Burnley and Stoke City FC. In addition, Beswicks was integral to the hiring of former West Ham United player Anthony Hudson when he took the coaching reins at Real Maryland FC of the USL Second Division for the 2009 season.





More recently, Beswicks helped broker the deal that led to UK-based VisionPro Sports Institute's 2011 partnership with USL and the Brandon, Fla. Flames, resulting in the creation of a boys academy in Brandon and the announcement of new teams in USL PRO, the PDL, the W-League and the Super-20 League.

"The interest levels in USL and its various leagues have never been higher throughout Europe," said Gary Mellor, partner at Beswicks. "European clubs recognize that USL provides them with unequalled access to North American young talent as well as the opportunity to forge strategic partnerships and the commercial opportunities that follow."





LEAGUE ALIGNMENT

USL PRO

Antigua Barracuda FC Charleston Battery Charlotte Eagles Dayton Dutch Lions Harrisburg City Islanders Los Angeles Blues Orlando City Lions Pittsburgh Riverhounds Richmond Kickers Rochester Rhinos Wilmington Hammerheads

MISL

Eastern Division

Baltimore Blast Norfolk SharX Rochester Lancers Syracuse Silver Knights

Central Division

Milwaukee Wave Missouri Comets Wichita Wings

PDL

CENTRAL CONF.

<u>Great Lakes Division</u> Chicago Fire

Chicago Inferno Cincinnati Kings Forest City London Hamilton FC Rage Michigan Bucks River City Rovers Toronto Lynx

Heartland Division

Des Moines Menace Kansas City Brass Real Colorado Foxes Springfield Demize St. Louis Lions Thunder Bay Chill WSA Winnipeg

EASTERN CONF.

Northeast Division Boston Victory

GPS Portland Phoenix Ottawa Fury Seacoast Utd. Phantoms Vermont Voltage Western Mass Pioneers Worcester Hydra

Mid Atlantic Division

Baltimore Bohemians
Bermuda Hogges
Brooklyn Knights
Central Jersey Spartans
Jersey Express
Long Island Rough Riders
New Jersey Rangers FC
Ocean City Nor'easters
Reading United AC
Westchester Flames

South Atlantic Division

Carolina Dynamo Fredericksburg Hotspur Nashville Metros Northern Virginia Royals Palmetto FC Bantams Real Maryland Monarchs FC Southern WV King's Warriors Virginia Beach Piranhas West Virginia Chaos

SOUTHERN CONF.

Mid South Division

Austin Aztex El Paso Patriots Laredo Heat New Orleans Jesters Texas Dutch Lions West Texas Sockers

Southeast Division

FC Jax Destroyers Ft. Lauderdale Schulz Acad. IMG Bradenton Acad. Mississippi Brilla Ocala Stampede Orlando City U23 Panama City Bch. Pirates VSI Tampa Flames

WESTERN CONF.

Northwest Division

Fraser Valley Mariners FC Kitsap Pumas North Sound SeaWolves Portland Timbers U-23s Sounders FC U23 Van. Whitecaps FC U-23 Victoria Highlanders FC Washington Crossfire

Southwest Division

BYU Cougars FC Tucson Fresno Fuego LA Misioneros FC Ogden Outlaws Orange County Blue Star Pali Blues So. California Seahorses Ventura County Fusion

W-LEAGUE

CENTRAL CONF.

Hamilton FC Rage Laval Comets London Gryphons Ottawa Fury Quebec City Amiral Rochester Ravens Toronto Lady Lynx

EASTERN CONF.

Atlantic Division

Dayton Dutch Lions D.C. United Women Fredericksburg Impact Northern Virginia Majestics Virginia Beach Piranhas

Northeast Division

Long Island Rough Riders New Jersey Rangers FC New Jersey Wildcats New York Magic North Jersey Valkyries

Southeast Division

Atlanta Silverbacks Central SC Cobras Charlotte Lady Eagles FC Jax Destroyers VSI Tampa Flames

WESTERN CONF.

Colorado Rapids Women Colorado Rush LA Strikers Pali Blues Santa Clarita Blue Heat Seattle Sounders Women Vancouver Whitecaps Victoria Highlanders FC USL has become the largest organization of elite-level soccer leagues in North America by building on the vision, commitment, and passion of players, fans and investors. Now in its third decade of operation, USL continues to be a driving force in the growth of soccer in the United States, Canada and Caribbean. USL provides a clearly defined path for the progression of male and female soccer players beginning at the youth level (Super Y-Léague/Super-20 League), continuing through the amateur level (PDL/W-League) and up to the professional level, both outdoor and indoor (USL PRO/MISL). A platform for countless players to reach for their dreams each year, USL is devoted to developing the sport at the grassroots level in every community across the region.

PROFESSIONAL LEAGUES

USL PRO

USL PRO is the strongest, best operated and most experienced North American men's professional soccer league below MLS, both on and off the field. Focused

on franchise stability and longevity, USL PRO features 11 teams in 2012 and an unprecedented six teams with more than a decade of operational experience. The league is focused on aggressive but deliberate growth by adding teams fully capable of meeting USL and USSF standards, which are located in markets that further promote regional league play. In addition to league play, USL PRO teams will compete in the Lamar Hunt U.S. Open Cup as well as various domestic and international exhibitions. USL PRO is affiliated with the U.S. Soccer Federation.



USL acquired the Major Indoor Soccer League (MISL) in May, 2011 and began operating North America's most storied and tradition-rich professional indoor soccer for the 2011-12 season. The MISL represents the top level of professional indoor soccer in North America

and currently consists of seven franchises. The league roster includes franchises in Baltimore, Kansas City, Milwaukee, Norfolk, Rochester, Syracuse and Wichita.

SENIOR DEVELOPMENT LEAGUES



The top developmental men's league in North America, the PDL features 73 teams within four conferences across the United States and Canada. The PDL season consists of 16 regular season matches for each team, eight home and eight away, and provides elite collegiate players the opportunity to taste a higher level of competition while maintaining

their eligibility. In addition to league play, PDL teams compete in the Lamar Hunt U.S. Open Cup as well as various exhibitions. The PDL has proven to be an important stepping-stone for top professionals now playing throughout the world.



W-LEAGUE

The first and longest-standing women's league in North America, the W-League represents the highest level of women's soccer in the United States and Canada. The 2012 W-League campaign features 30 teams in three regional conferences playing 12-14 regular season matches. In addition to featuring international and

professional stars, elite amateur players have the opportunity to compete in the W-League while maintaining their collegiate eligibility. The league is recognized throughout the world for providing superior competition for female players, while offering affordable family entertainment for fans across North America.

YOUTH DEVELOPMENT LEAGUES



SUPER-20 LEAGUE

As the longest standing and most sophisticated U20 men's and women's North American amateur league, the Super-20 League provides the platform for top 17- to 20-year-olds in the United States and Canada to compete at the elite level. While serving as a reserve team system for many W-League and PDL teams, the USL Super-20 League features teams competing in regional divisions, consisting of 8-10 regular season matches throughout the summer months.



SUPER Y-LEAGUE

Founded in 1999, the Super Y-League is dedicated to the progression of future professional players. Averaging 700 teams since 2004, the Super Y-League has steered the course for development of elite clubs, players, and coaches. Affiliated with U.S. Soccer, the Super Y-League ODP Program has opened countless doors for players to be identified for U.S. National Team programs. The Super Y-League contains the youth academies of Major League Soccer clubs, USL PRO clubs, PDL and W-League clubs. The league also serves clubs looking

to develop the game from the ground up. Top youth academies such as the Chicago Magic, Mass Premier Soccer and TSF Academy have been members of the league for several seasons. USL's Super Y-League has revolutionized youth player development in North America.

2012 IMPORTANT DATES

March 27	SYL Season Opens
April 6	USL PRO Season Opens
April 22	PDL Season Opens
May 11	W-League Season Opens
May 13	Super-20 Season Opens
May 15	U.S. Open Cup Begins
May 22	U.S. Open Cup Round 2
May 29	U.S. Open Cup Round 3
	U.S. Open Cup Round 4
June 26	U.S. Open Cup Quarterfinals
July 8	Super-20 Season Ends
	U.S. Open Cup Semifinals
July 11	W-League Roster Freeze
July 11	PDL Roster Freeze
July 15	W-League Season Ends
July 15	PDL Season Ends
July 16-22	PDL Conference Playoffs

July 19-22	Super-20 League
•	Championships
July 20-22	W-League Conference
•	Tournaments
July 20	USL PRO Roster Freeze
July 26-29	
	W-League Championship
	PDL Championship
	U.S. Open Cup Final
August 19	USL PRO Season Ends
	USL PRO Quarterfinals
August 31-Sept. 2.	USL PRO Semifinals
September 7-9	USL PRO Championship
Mid-September	SYL Season Ends
December 13-16	USL Annual General
	Meeting
December	SYL North American Finals

NUROCK SOCCER HOLDINGS

NuRock Soccer Holdings acquired USL from NIKE in August of 2009. Based in Atlanta, NuRock is led by its principals Rob Hoskins and Alec Papadakis.

As Chairman of NuRock, Hoskins is one of the country's largest and most respected real estate developers in residential housing, and brings his valuable management and branding experience to the soccer industry. Papadakis, Chief Executive Officer and Managing Partner of NuRock Soccer Holdings, is a franchise attorney who played soccer both collegiately and professionally in the U.S.

USL's day-to-day operations take place at its corporate headquarters in the thriving Westshore Business District, adjacent to Tampa International Airport. In addition to new headquarters, NuRock

Soccer Holdings has enhanced the USL business model with the additions of experienced team services staff in the areas of league operations, creative services, communications & new media, marketing, franchise & sponsorship sales, and registration.



EXECUTIVE MANAGEMENT

Chairman	Rob Hoskins
Chief Executive Officer	Alec Papadakis
President	Tim Holt

USL COMMUNICATIONS

Director of Communications	Jay Preble
Director, New Media	
Coordinator, Communications	

USL CONTACT INFORMATION

United Soccer Leagues 1715 N. Westshore Boulevard, Suite 825 Tampa, FL 33607

P: (813)963-3909 F: (813)963-3807

www.uslsoccer.com



NAME & TITLE

Alec Papadakis, Chief Executive Office	r
Tim Holt, President	

Casey Armstrong, Director, Creative Services Jason Arnold, Sr. Dir., Youth League Development Brian Bachelder, Manager, Youth League Ops Amanda Duffy, Senior Director, W-League Elizabeth Eastman, Player Reg./AGM Coordinator Chris Economides, Sr. Director, USL PRO & MISL Brad Freeman, Controller Jeff McRaney, Senior Director, PDL Francisco Marcos, Founder & Intl. Development Peter Mellor, National Technical Director Nicholas Murray, Coordinator, Communications Jay Preble, Director, Communications Steven Short, Dir., League Growth & Partnership David Wagner, Legal Counsel, Pro Leagues Ops Dir. David Winner, Regional Representative Seth Witkowicz, Director, New Media

EMAIL

alec.papadakis@uslsoccer.com	813.963.3909
tim.holt@uslsoccer.com	813.269.1348
casey.armstrong@uslsoccer.com	813.269.1358
jason.arnold@uslsoccer.com	813.269.1353
bryan.bachelder@uslsoccer.com	813.269.1348 x2529
amanda.duffy@uslsoccer.com	813.269.1356
elizabeth.eastman@uslsoccer.com	813.269.1352
chris.economides@uslsoccer.com	813.269.1355
brad.freeman@uslsoccer.com	813.269.1344
jeff.mcraney@uslsoccer.com	813.269.1354
francisco.marcos@uslsoccer.com	813.269.1340
peter.mellor@uslsoccer.com	813.269.1342
nicholas.murray@uslsoccer.com	813.269.1350
jay.preble@uslsoccer.com	813.269.1343
steven.short@uslsoccer.com	813.269.1359
david.wagner@uslsoccer.com	813.269.1341
david.winner@uslsoccer.com	813.466.9892
seth.witkowicz@uslsoccer.com	813.269.1345

PHONE

ALEC PAPADAKIS - CHIEF EXECUTIVE OFFICER

As Chief Executive Officer of USL, Papadakis serves as USL's top executive as well as an owner. Also the Chief Executive Officer and Managing Partner of NuRock Soccer Holdings, Papadakis has 35 years of domestic and international experience as a franchise attorney.

As a player in the North American Soccer League for the Atlanta Chiefs and the Boston Minutemen,

Papadakis had a long, successful career in the United States at the collegiate and professional level, earning numerous accolades. He played in Atlanta for three seasons, the first two with the Chiefs and the third with the Apollos, appearing in 39 games. He finished his career with the Boston Minutemen in 1974. His teams captured conference regular season championships in 1971 and 1974.

Papadakis attended Hartwick College (New York) where he was a threetime First Team All-American. He received his law degree in 1976 at the University of Akron, where he also served as an assistant soccer coach.



TIM HOLT - PRESIDENT

Tim Holt joined USL in 1999 originally serving as the A-League & Super Y-League Operations Director. He added the responsibilities of overseeing the operations of all USL senior leagues in 2002 and was named Vice President in 2004. Holt became President following the acquisition of USL by NuRock Soccer Holdings in 2009.

Holt's numerous responsibilities include the day-to-day management of USL business operations, developing and implementing the strategic plan for all USL leagues, the supervision of compliance with league regulations and policies, franchise relations, personnel management and regular communication with the leadership of the US, Canada, Bermuda and Antigua & Barbuda Federations. During his period of leadership with USL, the organization has become the largest system of elite soccer leagues in North America.

Holt served on the US Soccer Federation (USSF) Board of Directors from 2003-06, and is currently Co-Chairman of the Lamar Hunt US Open Cup Committee. Holt also serves USSF as a member of its Professional Council and has been a member of its Credentials and Open Cup Disciplinary Committees. From 2005-09,

he was the Men's Professional Representative on the National Soccer Coaches Association of America (NSCAA) Board of Directors. In 2006, Holt was named one of Soccer America's 'Rising Stars,' recognizing the top American



soccer executives under the age of 35, and has an extensive network of relationships at all levels of American soccer.

A native of suburban Philadelphia and product of the respected FC DELCO youth club in eastern Pennsylvania, Holt is a member of the Radnor (PA) High School Soccer Hall of Fame and still ranks amongst the school's all-time top leading scorers. Holt graduated "With Distinction" from Penn State University with a BS in Management and went on to earn his Masters Degree in Sport Administration at Florida State University.

LEAGUE DIRECTORS

CHRIS ECONOMIDES - SENIOR DIRECTOR, USL PRO AND MISL

A member of the USL Hall of Fame as a Builder, the former co-owner and co-founder of both the Rochester Rhinos and Carolina RailHawks joined USL in November of 2008. He was a regular member of the USL-1 Executive Committee and helped guide the Rhinos to four league and Open Cup championships. His success helped earn recognition on Street & Smith's Sports Business Journal's Top 40 Under 40 list of sports executives in 1999 and the 2001 USL-1 Executive of the Year honor.



AMANDA DUFFY - SENIOR DIRECTOR, W-LEAGUE

Duffy took over as senior director of the W-League in September of 2010 after three seasons managing the operations of USL Second Division while also overseeing the operations of USL First Division in 2008. The former W-League player helped guide the Hampton Roads Piranhas to their only league championship as well as 21-game undefeated and 23-game unbeaten streaks. She also played with the Raleigh Wings and Central Florida Krush, and amassed an overall 51-7-3 W-League record. Duffy also spent time with the Carolina Courage of WUSA before ending her playing career after one season with Danmarks IF in Sweden. An East Carolina University graduate, Duffy concluded her college career as the leader in career goals and single-season goals as well as career points, and received honors from NSCAA, Soccerbuzz and Conference USA before serving as a graduate assistant coach for the program and earning her Masters Degree in Sports Management. Most recently she has coached club soccer teams at Tampa Bay United in Tampa. Florida.



JEFF MCRANEY - SENIOR DIRECTOR, PDL

McRaney was named senior director of the Premier Development League in 2010 and oversees operations and administration for USL's most successful brand. He joined the USL staff as Senior Director of Youth Development in May, 2007. McRaney's extensive background includes serving on the staff for all of the various U.S. National Teams, and his responsibilities took him to the 1998 World Cup in France, the 1998 U.S. Women's Cup and the 1998 Goodwill Games. In 1999, he helped implement and manage the first U.S. Under-17 National Team Residency Program in Bradenton, Fla. His five years there included travel to 30 countries and three FIFA Youth World Championship tournaments. McRaney has a Master's Degree in Sport Management and a BBA in Management from Georgia Southern.



JASON ARNOLD - SENIOR DIRECTOR, YOUTH LEAGUE DEVELOPMENT

A three-time NCAA College Cup final four participant with the University of Maryland, Arnold joined USL in 2010 as USL PRO & MISL Operations Manager and was named to his current post in March, 2012. Arnold works with Bryan Bachelder to steer the course for the development of elite clubs, players and coaches throughout North America. Prior to joining USL Arnold, a Virginia native who won a National Championship at the youth level with the Braddock Road Warhawks, served as program director for i9 Sports Tampa Bay. He received his B.A. in Criminology & Criminal Justice from Maryland in 2004.



TEAM SERVICES STAFF

CASEY ARMSTRONG - DIRECTOR, CREATIVE SERVICES

Armstrong joined USL in March, 2010 after three years as a creative designer for the NFL's Tampa Bay Buccaneers. She manages and designs USL print and graphics projects while working with team marketing and communications representatives to provide enhanced support and guidance for all team creative projects. She has also developed style guides and templates for team use in operations, marketing and communications, and assists expansion franchises in brand creation. Prior to joining the Buccaneers Armstrong served as senior graphic designer for Westgate Resorts. A graduate of the University of Central Florida (Graphic Design), Armstrong founded Jet Set Designs in 2003.



BRYAN BACHELDER - MANAGER, YOUTH LEAGUE OPERATIONS

Bachelder joined USL as Manager of Super Y-League Operations in February of 2012. Bryan previously served as the Operations Intern for the Super Y-League from May-December, 2010. Prior to joining USL, Bryan spent two years working for the Marketing Department of Liberty University Athletics, a Division I member of the Big South Conference. During his time there, he oversaw in-game promotional activities, advertisement distribution, and volleyball game-day operations. He also interned for the Big South Conference, coordinating Big South promotions within Liberty University's athletic events. He completed his B.S. in Sport Management at Liberty University in 2011.



ELIZABETH EASTMAN - PLAYER REGISTRAR & AGM COORDINATOR

A graduate of Sacred Heart University's John F. Welch College of Business (Fairfield, CT), Eastman joined the USL staff in 2011. She earned a Bachelor of Science in both Sport Management and Business Administration at Sacred Heart, and was a John F. Welch Scholar, Gold Medal recipient in Sport Management, and a member of the NCAA Division I women's soccer team and women's softball team. Eastman previously worked with the American Hockey League's Bridgeport Sound Tigers, the U.S. Soccer Federation's Referee Program, and Sacred Heart University's Athletics Department.



BRAD FREEMAN - CONTROLLER

Freeman joined USL as controller in 2011 and oversees all accounting, human resources and IT functions for the organization. After graduating from Florida State University, Freeman joined Vestal & Wiler in Orlando then later Deloitte & Touche in Tampa where he serviced clients in the manufacturing, real estate development, utilities, hospitality, and insurance industries. Freeman later became the Florida Controller for Anthony & Sylvan Pools, a national manufacturer of pools.



FRANCISCO MARCOS – FOUNDER & INTERNATIONAL DEVELOPMENT

One of the undisputed leaders in the growth of soccer in North America, Marcos played collegiately at Hartwick College, where he graduated in 1968. Marcos joined the Tampa Bay Rowdies in 1974 as director of public relations and director of soccer operations and development, and shifted to the NASL's Dallas Tornado in 1979, where he served as vice president of player personnel. In 1980 he joined the Calgary Boomers before returning to Tampa in 1981 as executive VP of the Rowdies.



Marcos' greatest soccer vision – a group of national leagues blanketing the United States - took off in 1986 with the birth of USL. In 2007 Marcos was honored with the U.S. Soccer Werner Fricker Builder Award, the greatest recognition bestowed by U.S. Soccer upon members. The award is presented annually to an individual who has worked tirelessly in furthering the interest of the sport of soccer without regard to personal recognition or advancement. Adding to his list of honors, Marcos was nominated for Induction into the U.S. Soccer Hall of Fame in 2011 and 2012.

PETER MELLOR - NATIONAL TECHNICAL DIRECTOR

A former professional goalkeeper and longtime member of the U.S. National Team coaching staff, Mellor became USL's first national technical director in February of 2010. A staff coach with the United States Soccer Federation since 1992, Mellor manages the technical aspects of USL's player development programs and assists USL teams in scouting, development and advancement of players. A professional goalkeeper for two decades, Mellor played 17 years in the top three tiers of English professional soccer with Manchester City, Burnley, Fulham, Hereford United and Portsmouth, as well as a stint playing in the NASL in 1981 for the Edmonton Drillers. He also served as the England U-23 National Team goalkeeper from 1969-70. Mellor also played for Fulham against West Ham in the prestigious 1975 FA Cup Final at Wembley stadium in London England.



Mellor's acclaim in the USA, however, is for his coaching. He joined the U.S. National Team staff in 1992 and became one of the foremost goalkeeping instructors in the United States. He has worked with every level of the US Men's National Team program and was an assistant and goalkeeping coach with the U17 residency program from 1999-2003, and was an assistant coach for the 2000 USA Men's Olympic Team which finished fourth in Australia. In 2003 Mellor then moved on to an assistant coach position with Real Salt Lake (MLS).

NICHOLAS MURRAY - COORDINATOR, COMMUNICATIONS

Murray joined USL in 2010 from The Tampa Tribune, where he spent eight years as both a freelance sports reporter and staff member. While there he served as the beat writer for the USSF Division 2-Pro League while also being the lead writer for prep soccer and an assistant editor. Murray has covered multiple Florida high school championship games, SYL North American Finals and Disney Soccer Showcases. He also covered the 2009 NCAA Division II Men's and Women's Final Four. Murray has contributed to ESPN HS, and had his work has appeared in the Newark Star-Ledger, the Daytona Beach News-Journal, the Austin American-Statesman, the Miami Herald, the Fort Lauderdale Sun-Sentinel and the Manchester Evening News (England).



TEAM SERVICES STAFF

JAY PREBLE - DIRECTOR, COMMUNICATIONS

Preble joined USL as director of communications in 2010 after 13 years in a similar role with the Tampa Bay Lightning of the National Hockey League. He oversees the development of strategic communications plans for all USL leagues and teams as well as USL's team services plan to increase media relations efforts. He also serves as USL's main contact for national and international media. A 1992 graduate of the University of South Florida (Mass Communications/Public Relations), the South Florida native also previously worked as a sports writer for The Tampa Tribune and The Associated Press.



STEVEN SHORT - DIRECTOR, LEAGUE GROWTH & PARTNERSHIPS

Short joined USL in 2010 and is focused on driving USL's expansion into current and new markets. In addition to league growth, Short is also responsible for effectively partnering with external businesses in order to promote USL. A native of Louisville, Kentucky, Short previously served as a marketing assistant with multiple organizations including the University of Tennessee Athletic Department and Electronic Arts, and served as an event management intern with Disney Sports Attractions. He is a graduate of the University of Tennessee where he earned a Master of Science in Sport Management ('05) and a Bachelor of Science in Communications and Public Relations ('03).



DAVID WAGNER – LEGAL COUNSEL & PRO LEAGUES OPERATIONS DIRECTOR

Wagner joined USL in June 2010 and works with Chris Economides on USL PRO and MISL operations while also overseeing the company's legal department, administering all of USL's franchise documents, contracts and trademarks. Wagner, who served as a league operations intern for USL in 2008, obtained his law degree in 2010 from Syracuse University College of Law. He received a master's in Media Management from Syracuse University's S.I. Newhouse School of Public Communications in 2010 and his Bachelor of Science in Business Administration in 2007 from SUNY Geneseo.



SETH WITKOWICZ - DIRECTOR. NEW MEDIA

Witkowicz joined the USL staff in early June of 2008 and was named director, new media in 2010. In addition to managing the social media efforts of USL and its teams, Witkowicz oversees all broadcasting efforts for the league. A native of Lincoln, Nebraska, the University of Nebraska graduate completed his graduate studies at the University of Miami and St. Gregory the Great Seminary in Seward, Nebraska. He previously served a three-year stint as the director of communications with the American Council of Engineering Companies in Lincoln and had a two-year stop in Miami as a Public Relations Associate with the Miami-Dade County Health Department.



PLAYER & TEAM DEVELOPMENT SUPPORT STAFF

TONY WAITERS - TECHNICAL ADVISOR

Former Canadian National Team coach Tony Waiters joined USL as a technical advisor in 2010. One of the most respected coaches in North America, Waiters works directly with USL National Technical Director Peter Mellor to support the development of all USL leagues from the Super Y-League to USL PRO. Based in Vancouver, British Columbia, Waiters focuses mainly on using his wealth of coaching experience to promote and develop the USL pyramid in Canada while also supporting the growth of USL teams in the U.S. and the Caribbean.



Not only was Waiters the first Director of the National Soccer Coaches Association of America's Goalkeeping Institute, he remains a National Staff Coach for the NSCAA and U.S. Soccer. He also has served as an English FA Staff Coach, a Canadian Soccer Association Staff Coach, a coaching director at the Liverpool Youth Development Program, a member of the FIFA Panel of Instructors and a member of the CONCACAF Coaching Commission. He was inducted into the Canadian Soccer Hall of Fame as a builder in 2001.

Waiters is best known as the only coach to lead Canada to the World Cup Finals, accomplishing the feat in 1986. He also led the Vancouver Whitecaps to the 1979 title in the now-defunct North American Soccer League.

SIGGI NAGELE - SUPER Y-LEAGUE LEARNING LAB REPRESENTATIVE

Siggi Nagele assists USL as its Super Y-League Learning Lab Representative, assisting players, coaches, teams and clubs through promotions and live presentations. The USL Super Y-League College Learning Center is focused on providing student-athletes the opportunity to obtain a quality education and play soccer at the next level. Nagele is a Region III Olympic Development Program (ODP) coach and a coach for the Clearwater (Fla.) Soccer Club. A former college soccer player, Nagele was the head women's soccer coach at Eckerd College and has been a committee member for both the NCAA and the NSCAA.



The launch of the USL Super Y-League College Learning Center and the hiring of Nagele provides new levels of support for young athletes, their parents, and USL clubs. While players are able to purchase access to the USL Super Y-League College Learning Center now, Nagele's services are offered to USL clubs at all levels throughout North America. Upon request, Nagele is available to provide college preparation presentations for young athletes.







U.S. SOCCER FEDERATION

ABOUT THE U.S. SOCCER FEDERATION

As the governing body of soccer in all its forms in the United States, U.S. Soccer has played an integral part in charting the course for the sport in the USA for almost 100 years. In that time, the Federation's mission statement has been very simple and very clear: to make soccer, in all its forms, a preeminent sport in the United States and to continue the development of soccer at all recreational and competitive levels.

To that end, the sports exponential growth in the past two decades has been nothing short of remarkable. Multiple soccer-specific stadiums have opened their doors to resounding success, and new arenas around the country are currently being planned and built. The National Training Center in Carson, California is entering its seventh year of existence, and in 2007 the U.S. Soccer Development Academy kicked off with much fanfare at the state of the art facility.

The progress of soccer in the United States has been astounding and is all the more astonishing when one considers where the sport was a mere 20 years ago. In 1989, the U.S. Men's National Team hadn't played in a World Cup in 40 years and the U.S. Women's program was just four-years old. U.S. Soccer was playing games in small stadiums that were rarely filled to capacity. There were few games being televised (and none without commercials during play). There were no soccer-specific stadiums, and there were no high-level professional outdoor leagues of which to speak.

Since that time, the state of U.S. Soccer has evolved significantly. The U.S. MNT has played in six consecutive World Cups,

nas played in six consecutive World Cups, and advanced to the quarterfinals at the 2002 event. U.S. Soccer is a world leader in women's soccer at every level, and the team has won two Women's World Cups, along with three Olympic Gold Medals. The United States has also hosted three World Cups with the support of its members and strong organizational abilities.

Coaching continues to get bigger in the United States, and with more classes being offered around the country, the number of licensed, well-educated trainers and managers is larger than ever. As soccer continues to grow, the education level amongst coaches has been tailored to match the expanding pool of talent in the United States, and in 2006 the U.S. Soccer offered its first ever Goalkeeper Coaching License.

In 2007, full-time officials were hired for the first time in the federation's history, and more programs are being planned as U.S. Soccer continues to set positive trends for referees in CONCACAF to help improve referee development across the spectrum of all grades and at all ages.

For more information on all U.S. soccer programs, visit the official organization website at ussoccer. com.

US OPEN CUP

Dating back to 1914, the Lamar Hunt U.S. Open Cup is the oldest cup competition in United States soccer and is among the oldest in the world. Open to all affiliated amateur and professional teams in the United States, the annual U.S. Open Cup is a single-elimination tournament.

NATIONAL TEAMS

The U.S. Soccer Federation is charged with the responsibility of managing the senior and youth national teams that participate in official FIFA competitions.

FIFA WORLD CUP

In addition to the U.S. men competing in their sixth consecutive World Cup, the US Soccer Federation has played host to three FIFA World Cup events. The U.S. hosted the 1994 Men's World Cup and the FIFA Women's World Cup of 1999 and 2003.





U.S. OPEN CUP





The Dewar Cup is awarded to the tournament champion

Dating back to 1914, the Lamar Hunt U.S. Open Cup is the oldest cup competition in United States soccer and is among the oldest in the world. Open to all affiliated amateur and professional teams in the United States, the annual U.S. Open Cup is a single-elimination tournament.

A total of 64 professional and amateur teams will compete in the Lamar Hunt U.S. Open Cup when it kicks off in May. The tournament will feature all 16 U.S.-based MLS clubs, the 10 U.S.-based USPRO teams, six additional professional clubs, 16 qualifiers from the PDL and 16 amateur qualifiers.

Although the tournament proper, conducted by the USSF, only consists of 64 teams, qualifying for the event includes nearly 100 clubs total from United Soccer Leagues and Major League Soccer alone. The USASA's National Open tournament provides hundreds of other teams from around the country the opportunity to qualify for the honor of competing in the event.

The U.S. Open Cup is a single-elimination tournament, with games tied after regulation being decided in two 15-minute overtime halves. If neither team scores during the overtime period, the winner is decided on penalty kicks. The team that advances the furthest from each level except Division 1 earns a \$10,000 cash prize. The runner-up takes home \$50,000, while the champion collects \$100,000. The winner also will have the team's name engraved on the historic Dewar Challenge Trophy, the oldest trophy in American team sports.

US OPEN CUP REVIEW

The Richmond Kickers carried the USL flag in the 2011 Lamar Hunt U.S. Open Cup, making their deepest run in the tournament since their victory in 1995 as they reached the semifinals while creating a new piece of history along the way.

Led by David Bulow, who finished the tournament as its top scorer with six goals, the Kickers became the first lower division team in the tournament's history to win a pair of road games against MLS opposition. After taking victories against USL PRO's Dayton Dutch Lions and Pittsburgh Riverhounds in the opening two rounds, Richmond went on the road and stunned the Columbus Crew 2-1, Matt Delicâte's goal with five minutes to play proving the game-winner.

Two weeks later in the quarterfinals, the Kickers did it against Sporting Kansas City, as second-half goals by Shaka Bangura and Bulow gave them a 2-0 victory. In addition to their second win on the road against MLS opposition, the Kickers also became the first visiting team to earn victory at SKC's LiveStrong Sporting Park, a venue where Sporting only lost twice in MLS play all season while finishing top of the Eastern Division regular season standings.

Richmond's run came to an end at the hands of the Chicago Fire, who claimed a 2-1 victory against Leigh Cowlishaw's side at Toyota Park. After falling behind 2-0 midway through the second half, William Yomby pulled a goal back for the Kickers, but while their rally came up short, the poise and quality of play they displayed throughout their run impressed all who saw them.

Elsewhere, USL PRO teams gave their MLS counterparts a run for their money, but were unable to find a way through into the later stages of the tournament. USL PRO champion Orlando City came close to forcing overtime against FC Dallas, only to see a stoppage time goal eliminate them 3-2, while the Los Angeles Blues fell 2-1 to eventual MLS Cup champions the Los Angeles Galaxy.

The PDL saw two teams reach the third round, with 2011 champion Kitsap Pumas giving the Seattle Sounders a test in their meeting at the Starfire Sports Complex. The Chicago Fire Premier, who saw a record 11 players selected in the MLS SuperDraft this past January, also made it to the third round before falling to Sporting Kansas Citv.

With the expansion of the Open Cup to 64 teams this season, allowing 16 members of the PDL and all 10 of USL PRO's U.S.-based teams to participate, the tournament appears set to take an even larger place in the U.S. Soccer community in the coming year and beyond.



1ST ROUND

June 14

June 14

June 14

OPEN CUP HISTORY

2011 CHAMPIONSHIP ΔWΔΥ ΤΕΔΜ

Western Mass Pioneers (PDL) 0:3

Reading United (PDL)

Chattanooga FC (NPSL)

June 14	Dayton Dutch Lions (USL PRO	0)1:4	Richmond Kickers (USL PRO)
June 14	Charlotte Eagles (USL PRO)	3:1	Carolina Dynamo (PDL)
June 14	Brooklyn Italians (NPSL)	1:2	NY Pancyprian Freedoms (USASA)
June 14	Central Florida Kraze (PDL)	0:4	Wilmington Hammerheads (USL PRO
June 14	ASC New Stars (USASA)	0:4	Orlando City SC (USL Pro)
June 14	Regals FC (USASA)	0:2	Charleston Battery (USL PRO)
June 14	Phoenix SC (USASA)	1:2	Rochester Rhinos (USL PRO)
June 14	AAC Eagles (USASA)	0:4	Madison 56ers (NPSL)
June 14	Hollywood United (NPSL)	1:3	Los Angeles Blues (USL PRO)
June 14	Chicago Fire PDL (PDL)	1:0	Iowa Menace (USASA)
June 14	DV8 Defenders (USASA)	0:5	Real Colorado Foxes (PDL)
June 14	Kitsap Pumas (PDL)	0:0	Chivas El Paso Patriots (PDL)
	(6	3:5 PKs)	
June 14	Doxa Italia (USASA)	1:3	Ventura County Fusion (PDL)
2ND ROUND	AWAY TEAM S	CORE	HOME TEAM
June 21	FC New York (USL PRO)	0:0	NY Pancyprian Freedoms (USASA)
	()	(6:5 PKs	
June 21	Rochester Rhinos (USL PRO)	1:0	Harrisburg City Islanders (USL PRO)
June 21	Pittsburgh Riverhounds (USL	PRO) 1:4	Richmond Kickers (USL PRO)
June 21	Charlotte Eagles (USL PRO)	2:3	Wilmington Hammerheads (USL PRO
		(AET)	
June 21	Orlando City SC (USL PRO)	1:0	Charleston Battery (USL PRO)
June 21	Real Colorado Foxes (PDL)	1:3	Kitsap Pumas (PDL)
June 21	Los Angeles Blues (USL PRO) 1:0	Ventura County Fusion (PDL)

SCORE

1.2

2.3

(AFT)

.......

June 22

3RD ROUND	AWAY TEAM	S	
June 28	FC New York (USL PRO)		•
June 28	Chicago Fire (MLS)		•
June 28	Richmond Kickers (USL PRO)		2
June 28	Wilmington Hammerheads (USL F	PRO)	(
June 28	Orlando City (USL PRO)		2
June 28	Chicago Fire PDL (PDL)		1
June 28	Los Angeles Blues (USL PRO)		
June 28	Kitsap Pumas (PDL)		
QUARTERFINAL	_S AWAY TEAM S	CORE	Ε

Chicago Fire PDL (PDL)

QUARTERFINALS AWAY TEAM

July 12	New York Red Bulls (MLS)	0:4
July 12	Richmond Kickers (USL PRO)	2:0
July 12	Real Salt Lake (MLS)	0:2
July 13	Los Angeles Galaxy (MLS)	1:3

SEMIFINALS August 30 August 30

ΔWΔΥ ΤΕΔΜ SCORE Richmond Kickers (USL PRO) 1:2 FC Dallas (MLS) 0.1

ΔWΔΥ ΤΕΔΜ SCORE FINΔI Chicago Fire (MLS) October 4 0.5

Quarterfinalists from USL since 1996

- Rochester Rhinos 2009, 2005, 2004, 1999, 1996
- Charleston Battery 2010, 2009, 2008, 2007, 2004, 1999 Seattle Sounders - 2008, 2007, 2003, 1996
- Richmond Kickers 2007, 2004, 2001
- Wilmington Hammerheads 2009, 2003
 Harrisburg City Islanders 2010, 2009, 2007
- Minnesota Thunder 2005, 2004
- Crystal Palace Baltimore 2008
- · Carolina RailHawks 2007 • Milwaukee Rampage - 2002
- Pittsburgh Riverhounds 2001
- · Staten Island Vipers 1999
- Nashville Metros 1998 · San Francisco Seals - 1997
- Long Island Rough Riders 1997
- · Chicago Stingers 1997
- Carolina Dynamo 1996

Semifinalists from USL since '96

- Richmond Kickers 2011
 Rochester Rhinos 2009, 1999, 1996

HOME TEAM

FC New York (USL PRO) Harrisburg City Islanders (USL PRO) Pittsburgh Riverhounds (USL PRO)

2:0 Madison 56ers (NPSL)

SCORE HOME TEAM

1:2 New York Red Bulls (MLS) 1.0 Rochester Rhinos (USL PRO) 2.1 Columbus Crew (MLS)

O) 0:2 Real Salt Lake (MLS) FC Dallas (MLS) 2.3

Sporting Kansas City (MLS) 0.3 Los Angeles Galaxy (MLS) Seattle Sounders (MLS) 1.2

1.2

HOME TEAM Chicago Fire (MLS)

Sporting Kansas City (MLS) FC Dallas (MLS) Seattle Sounders (MLS)

HOME TEAM

Chicago Fire (MLS) Seattle Sounders (MLS)

HOME TEAM

Seattle Sounders (MLS)

Charleston Battery - 2008, 2004, 1999 Seattle Sounders - 2008, 2007

- Carolina RailHawks 2007
- Minnesota Thunder 2005
- San Francisco Seals 1997

Finalists from USL since '96

Rochester Rhinos - 1999, 1996

Charleston Battery - 2008

All-time Champions From USL Rochester Rhinos - 1999

• Richmond Kickers - 1995

- Milwaukee Rampage 2002
- Pittsburgh Riverhounds 2001
- · Staten Island Vipers 1999
- Nashville Metros 1998
- San Francisco Seals 1997 Long Island Rough Riders - 1997
- Chicago Stingers 1997

AMAZING RUNS

Rochester Raging Rhinos

1999 U.S. Open Cup Round 2: Rochester 2, New York (PDL) 1 OT Round 3: Rochester 1, Chicago (MLS) 0 Quarterfinals: Rochester 2, Dallas (MLS) 1 OT Semifinals: Rochester 3, Columbus (MLS) 2 Final: Rochester 2, Colorado (MLS) 0

1996 U.S. Open Cup Round 2: Rochester 2, Fort Myers (PDL) 0 Quarterfinals: Rochester 4, Tampa Bay (MLS) 3 Semifinals: Rochester 3, Colorado (MLS) 0 Final: D.C. (MLS) 3, Rochester 0

Charleston Battery

2008 U.S. Open Cup Round 1: Charleston 3, ASC (USASA) 0

Round 2: Charleston 2, Charlotte (USL-2) 1 Round 3: Charleston 1 (4), Houston (MLS) 1 (3) PK Quarterfinals: Charleston 3, Dallas (MLS) 1

Semifinals: Charleston 1 (4), Seattle (USL-1) 1 (3) PK Final: Charleston 1 DC (MLS) 2

Richmond Kickers

1995 U.S. Open Cup Round 1: Richmond 6, Maryland (USASA) 4 Quarterfiinals: Richmond 2, Atlanta (USL-1) 1 Semifinals: Richmond 4, Chicago (USL-2) 3 Final: Richmond 1 (4), El Paso (PDL) 1 (2) PK

San Francisco Seals

1997 U.S. Open Cup

Round 1: SF Bay 4, Inter SC (USASA) 0 Round 2: SF Bay 1, Seattle (USL-1) 0 Round 3: SF 2, Kansas City (MLS) 1 Quarterfinals: SF Bay 2, San Jose (MLS) 1 Semifinals: D.C. (MLS) 2, SF Bay 1

Minnesota Thunder

2005 U.S. Open Cup Round 2: Minnesota 2, Chicago (PDL) 1 Round 3: Minnesota 6, Salt Lake (MLS) 4 OT Round 4: Minnesota 4, Colorado (MLS) 1 Quarterfinals: Minnesota 3, Kansas City (MLS) 1 Semifinals: Minnesota 2, Los Angeles (MLS) 5

Des Moines Menace

2005 U.S. Open Cup Round 1: Des Moines 1 (4), Pittsburgh (USL-2) 1 (2) PK

Round 2: Des Moines 3, Charleston (USL-1) 2 Round 3: Des Moines 5, Atlanta (USL-1) 1 Round 4: Des Moines 1, Kansas City (MLS) 6 Semifinals: D.C. (MLS) 2, SF Bay 1

Carolina Dynamo

2006 U.S. Open Cup

Round 1: Carolina 4, Cape Cod (PDL) 3 Round 2: Carolina 1, Richmond (USL-2) 0 Round 3: Carolina 3, Seattle (USL-1) 2 OT

Round 4: Carolina 2, Houston (MLS) 4

Seattle Sounders

2007 U.S. Open Cup

Round 1: Seattle 4, Banat Arsenal (USASA) 1 Round 2: Seattle 2, Portland (USL-1) 1
Round 3: Seattle 3, Chivas USA (MLS) 1 Quarterfinals: Seattle 5, Colorado (MLS) 0 Semifinals: Dallas (MLS) 2, Seattle 1

Carolina Dynamo - 1996

GIVE YOUR FANS THE WEBSITE THEY EXPECT... WITH DEMOSPHERE!

Features include:

- > Professionally designed graphics
- > Update content easily
- > Full hosting and support
- Custom roster & schedule pages direct from USLSoccer.com
- Complete website statistics (great for selling sponsorships!)
- Integrated Ticket Sales
- Merchandise Sales
- Camp Registration
- > Manage Your Youth Club or Affiliate

Examples of Demosphere-powered USL Clubs



RICHMOND KICKERS



RIVER CITY ROVERS



demosphere.com

facebook.com/demosphere

twitter.com/demosphere







PASSION & EXCITEMENT & TRADITION







USL PRO, formed from the merger of USL's First and Second Divisions into a single league property prior to the 2011 season, was designed to help ensure the long-term stability of professional soccer in North America.

USL PRO is the strongest, best operated and most experienced North American men's professional soccer league below MLS, both on and off the field. Focused on franchise stability and longevity, USL PRO features 11 teams in 2012 and an unprecedented six teams with more than a decade of operational experience. The league is focused on aggressive but deliberate growth by adding teams fully capable of meeting USL and USSF standards, which are located in markets that further promote regional league play.

USL PRO is a national league featuring a predominantly regional competition model to build natural rivalries and reduce travel-related costs. The U.S. Soccer Federation-affiliated league benefits from the leadership of the dedicated and experienced professional staff at USL's Tampa headquarters as well as the developmental support of USL's proven and integrated system of leagues.

USL's professional staff includes not only experienced league administrators, but also a large staff of sports professionals to assist teams in the areas of franchise development, international partnerships, marketing, ticket sales, corporate sponsorships, communications, new media, broadcast production, web services and player registration.



PASSION 🛨 EXCITEMENT 🛨 TRADITION

USL also features a full-time National Technical Director, Peter Mellor, to assist teams with player identification and to help create opportunities for player advancement both domestically and internationally. Mellor, a longtime U.S. Soccer Staff Coach, oversees the annual USL Men's Combine at IMG Academies in Bradenton, Florida, which has helped more than 150 players sign professional contracts with USL, MLS and international squads since its debut in 2006.

Recent beneficiaries of the event include rising star Tom Heinemann, who signed with the Charleston Battery following the 2008 Combine. Heinemann was named MVP of the 2010 USL-2 title game, finished the 2010 season in the USSF D2 League and is now a member of the Columbus Crew of MLS.





2011 CHAMPIONSHIP

Orlando City goalkeeper Sean Kelley wasn't expecting to play much of a role in the USL PRO Championship Game.

"In a game like that, if I were to have to come in, something would have had to go wrong," he said.

Something went wrong for Orlando City, with starting goalkeeper Miguel Gallardo being sent off just after the halftime break, but Kelley turned in an MVP performance as the Lions capped an outstanding season by defeating the Harrisburg City Islanders 3-2 in a penalty shootout after the two teams had played to a 2-2 draw through regulation and overtime.

"He comes in every day, trains so hard and at times it must be hard for him when he's behind Miguel," Orlando coach Adrian Heath said. "Tonight it was strange; I said to him before the penalties that I had a feeling he was going to be big."

Kelley saved the City Islanders' first two penalties in the shootout, denying Nelson Becerra and Jose Angulo with saves to his right, and the Lions held a 2-0 advantage after Lewis Neal and Yordany Alvarez both scored. But Harrisburg got back on even terms as J.T. Noone and Stephen Basso each scored and Orlando's Charlie Campbell and Luke Boden both skied their shots, leaving the teams tied 2-2 entering the final round of shots.

Harrisburg's Sainey Touray missed that shot wide left to open the fifth round, opening the door for Devorn Jorsling to give the Lions the championship, and he obliged, shooting low into the left corner of the net to send the majority of the crowd of 11,220 at the Florida Citrus Bowl into massive celebrations.

"I don't know if I've ever been in a game that crazy before," Lions midfielder Jamie Watson said. "It's an unbelievable feeling right now."

While both teams had chances in the first half - the best falling to Harrisburg's Brian Schofield, who shot over the crossbar from 15 yards after beating Orlando's offside trap - the game didn't come alive properly until the second half. Four minutes after the break Touray was played in down the left channel and was brought down outside the penalty area by Gallardo, who was shown a red card for preventing a goal-scoring opportunity.

That gave the City Islanders the upper hand, and they tried to take advantage with Touray proving a constant menace, knifing past his marker in the 62nd minute only for Kelley to smother his shot as he closed down on the attacker.

But while they were down to 10 men, Orlando continued to push men forward at every opportunity, taking the game to the City Islanders as the half wore on. Watson had a glorious opportunity in the 70th minute as he broke through on goal and rounded Harrisburg goalkeeper Chase Harrison, only for a heavy touch to allow defender Geoff Bloes to recover and clear to safety.

The Lions' pressure paid off in the 89th minute, though, when Lawrence Olum appeared to have given his side a dramatic victory after arriving late at the top of the



penalty area to be found by a pass from Lewis Neal and rifling a shot home from 15 yards into the right side of the net.

But the drama was just beginning. Harrisburg threw everything forward in stoppage time, and off a third consecutive corner the City Islanders found their reward. Kelley came for the cross, but couldn't gather, and Noone was on hand to poke the ball home from six yards out with what proved to be the final kick of regulation.

Harrisburg then took the lead five minutes into overtime, Touray heading home a near-post corner from Jason Pelletier to give his side the lead. The City Islanders almost added to their lead in the 110th minute, with Angulo's header coming back off the post and being scrambled to safety by Orlando's defense.

Five minutes after Langley's header almost sealed the City Islanders' second USL Championship, the Lions gave themselves a chance at their first. A good ball into the penalty area found Dennis Chin, and he was brought down by Bloes, earning the defender a red card and Orlando a penalty kick and a chance to tie. Neal calmly slotted home from the spot to tie the game.

Either side could have won the game at the death, with Touray's header with a minute to go flashing just wide of Orlando's right post and Harrison saving brilliantly from Chin to deny the Lions, but Orlando wouldn't be denied in the shootout, with Kelley proving the hero. After a season that saw the side win both the regular season title and the league championship, the victory was a sweet one.





ANTIGUA BARRACUDA FC





Head Coach

CHAIRMAN - GORDON DERRICK DIRECTOR OF SOCCER - FERNANDO ABRAHAM

(268) 770-3056, nandoabraham@hotmail.com

HEAD COACH - TOM CURTIS

Tom.Curtis@antiguabarracudafc.com

ASSISTANT COACH - LENNY HEWLETT

(268) 724-1909, lenny.hewlett@antiguabarracudafc.com

COMMUNICATIONS COORDINATOR - MARK BOWERS

(268) 771-0866, mark.bowers@antiguabarracudafc.com

2012 SCHEDULE

2011 RESULTS

TEAM HISTORY

4/8 4/26 4/28 5/2 5/4 5/13 6/15 6/17 6/29 7/14 7/17 7/14 7/17 7/12 8/3 8/4 8/91 8/11 8/17 6/17	Pittsburgh Pittsburgh Charlotte Charlotte @ Wilmington @ Charleston Orlando Orlando @ Charleston @ Oflando Charleston @ Orlando Charleston @ Orlando Charleston @ Rochester @ Harrisburg Los Angeles Los Angeles @ Pittsburgh @ Dayton @ Richmond @ Los Angeles @ Los Angeles Richmond	7 p.m. 4:30 p.m. 7 p.m. 4:30 p.m. 7 p.m. 4:30 p.m. 7 p.m. 7:30 p.m. 7 p.m. 4:30 p.m. 7 p.m. 10:30 p.m. 7 p.m. 10:30 p.m. 7 p.m.
	Richmond	4:30 p.m.

4/17	Los Angeles	L 1-2
4/21	Sevilla	L 0-1
4/23	Sevilla	W 3-2
4/27	@ PR United	W 7-0
4/29	@ River Plate	W 1-0
5/1	@ Los Angeles	W 1-0
5/6	River Plate	W 2-0
5/8	River Plate	W 1-0
5/14	@ Rochester	L 0-2
5/20	@ Charlotte	L 0-2
6/3	Rochester	L 1-2
6/5	Rochester	D 2-2
6/10	@ Orlando	W 2-1
6/24	Orlando	L 1-3
6/26	Orlando	L 1-2
7/1	@ New York	L 0-2
7/3	@ Pittsburg	L 0-2
7/8	Wilmington	L 0-1
7/10	Wilmington	L 2-3
7/16	@ Richmond	L 0-1
7/29	@ Los Angeles	W 2-1
7/31	@ Los Angeles	L 1-2
8/2	@ Los Angeles	D 1-1
8/7	Los Angeles	W 3-0

Year	League	W-L-T	Pts.	PO
2011	USL PRO	9-13-2	29	-

Contact Information:
Antigua Barracuda FC
Sticky Wicket Grounds
Pavilion Drive
St. John's, Antigua
www.antiguabarracudafc.com
Facebook:
http://www.facebook.com/#!/pages/Antigua-

nttp://www.facebook.com/#!/pages/Antigua-Barracuda-FC/108181885929833

Twitter: @anubarracudafc

Stadium: Sticky Wicket Grounds Pavilion Drive St. John's, Antigua Capacity: 10,000 Surface: Grass Size: 110 x 75



CHARLESTON BATTERY





Head Coach Mike Anhaeuser

PRESIDENT - ANDREW BELL

(843) 971-4625 ext. 210, andrew.bell@charlestonbattery.com **DIRECTOR OF MARKETING - WHITNEY WOODS** (843) 971-4625 ext. 201, whitney.woods@charlestonbattery.com

DIRECTOR OF SALES - AMY GEGE

(843) 971-4625 ext. 206, amy.gege@charlestonbattery.com

ACCOUNTING/BUSINESS OPERATIONS - LUCY MCLANE (843) 971-4625 ext. 217, lucy.mclane@charlestonbattery.com

DIRECTOR OF TICKETS - SUZANNE SUDZINA

(843) 971-4625 ext. 218, Suzanne.sudzina@charlestonbattery.com

2012 SCHEDULE

2011 RESULTS

TEAM HISTORY

4/7	@ Richmond	5 p.m.
4/14	Richmond	7:30 p.m.
4/17	@ Charlotte	7 p.m.
4/27	Pittsburgh	7:30 p.m.
5/4	Antiqua	7:30 p.m.
5/12	Rochester	7:30 p.m.
5/26	Los Angeles	7:30 p.m.
5/31	@ Pittsburgh	7 p.m.
6/2	@ Dayton	8 p.m.
6/9	@ Orlando	7:30 p.m.
6/15	Antigua	7:30 p.m.
6/23	Harrisburg	7:30 p.m.
6/29	@ Antigua	7 p.m.
7/1	@ Antigua	4:30 p.m.
7/6	Charlotte	7:30 p.m.
7/7	@ Charlotte	8 p.m.
7/14	Wilmington	7:30 p.m.
7/10	Orlando	7:30 p.m.
7/28	@ Orlando	7:30 p.m.
8/3	Wilmington	7:30 p.m.
8/4	@ Wilmington	7:30 p.m.
8/8	@ Harrisburg	7 p.m.
8/11	@ Rochester	7:05 p.m.
8/18	Dayton	7:30 p.m.

4/9	Charlotte	W 1-0
4/16	@ Dayton	W 2-1
4/23	@ Richmond	L 1-2
4/29	@ Charlotte	W 2-1
4/30	Pittsburgh	D 0-0
5/6	@ Pittsburgh	D 0-0
5/7	@ Rochester	L 0-1
5/13	New York	L 0-1
5/21	@ Wilmington	L 0-3
5/24	Richmond	W 2-1
5/28	Harrisburg	W 2-1
6/3	@ New York	D 1-1
6/4	@ Harrisburg	L 0-1
6/14	Regals FC*	W 2-0
6/17	Dayton	W 1-0
6/21	Orlando*	L 0-1
6/24	@ Wilmington	W 2-0
6/25	Pittsburgh	L 0-2
7/1	Los Angeles	D 0-0
7/9	Orlando	W 1-0
7/14	Wilmington	W 2-1
7/23	@ Dayton	D 2-2
7/30	Rochester	L 0-1
8/3	@ Orlando	L 0-1
8/6	@ Orlando	L 1-2
8/12	Charlotte	W 4-3
8/20	@ Orlando+	L 1-3

Year	League	W-L-T	Pts.	PO
2011	USL PRO	10-9-5	35	Div. Semi
2010	USL-2	11-4-5	38	Champs
2009	USL-1	14-5-11	53	Qt. Fnls.
2008	USL-1	11-12-7	40	Qt. Fnls.
2007	USL-1	8-14-6	30	•
2006	USL-1	13-8-7	46	Semi.
2005	USL-1	9-14-5	32	
2004	USL-1	7-15-6	27	-
2003	USL-1	15-6-7	52	Champs
2002	USL-1	19-3-6	89	Cnf. Semi
2001	USL-1	16-9-1	73	1st Rnd.
2000	USL-1	18-8-2	87	Cnf. Semi
1999	USL-1	15-13	68	Cnf. Qt.
1998	USL-1	12-16	34	Cnf. Qt.
1997	USL-1	12-16	32	Cnf. Fnl.
1996	USL-2	12-4	34	Champs
1995	USL-2	17-3	146	Sel. Six
1994	PDL	14-4	111	Semi.
1993	PDL	8-8	72	1st Rnd.

Contact Information: 1990 Daniel Island Drive Charleston, SC 29492 www.charlestonbattery.com battery@charlestonbattery.com

P: (843) 971-4625 F: (843) 856-6958

Facebook: www.facebook.com/charleston.battery

Twitter: www.twitter.com/chas_battery

Stadium: Blackbaud Stadium 1990 Daniel Island Drive Charleston, SC 29492 P: (843) 971.4625 Capacity: 5,113 Grass: 120 x 75



CHARLOTTE EAGLES





Mark Steffens

PRESIDENT - PATRICK STEWART

(704) 841-8644 ext. 50 • pstewart@charlotteeagles.com

GENERAL MANAGER - TOM ENGSTROM

(704) 841-8644 ext. 13 • tengstrom@charlotteeagles.com

MARKETING COMMUNICATIONS – BENJAMIN RESSLER

(704) 841-8644 ext. 27 • bressler@charlotteeagles.com

HEAD COACH - MARK STEFFENS

(704) 841-8644 ext. 22 • msteffens@charlotteeagles.com

OPERATIONS MANAGER – ALLEN COURTRIGHT (704) 841-8644 ext. 30 • acourtright@charlotteeagles.com

2012 SCHEDULE

2011 RESULTS

TEAM HISTORY

4/7	Orlando	7 p.m.
4/13	Dayton	7 p.m.
4/17	Charleston	7 p.m.
4/20	Harrisburg	7 p.m.
4/26	@ Antigua	7 p.m.
4/28	@ Antigua	4:30 p.m.
5/4	@ Harrisburg	7 p.m.
5/5	@ Rochester	7:05 p.m.
5/11	Rochester	8 p.m.
5/19	@ Wilmington	7:30 p.m.
5/26	@ Orlando	7:30 p.m.
6/9	@ Richmond	7 p.m.
6/16	Richmond	8 p.m.
6/28		7 p.m.
7/6	@ Charleston	7:30 p.m.
7/7	Charleston	8 p.m.
7/14	Pittsburgh	8 p.m.
7/21	Wilmington	7 p.m.
7/27	Richmond	7 p.m.
7/28	@ Richmond	7 p.m.
8/4	Antigua	7 p.m.
8/10	@ Pittsburgh	7 p.m.
8/11	@ Dayton	7:30 p.m.
8/18	@ Wilmington	7:30 p.m.

4/9 4/16 4/23 4/29 5/12 5/12 5/28 6/2 6/11 6/14 6/14 6/21 6/24 7/2 7/4 7/8 7/9 7/15	New York Charleston @ Los Angeles @ Los Angeles Antigua @ Dayton @ Orlando Wilmington Carolina* Dayton @ Wilmington* Pittsburgh @ Herrisburg @ New York @ Richmond Richmond Harrisburg Wilmington	L 0-1 L 0-1 D 0-0 L 1-2 L 1-2 W 2-1 W 2-0 D 1-1 D 0-0 W 3-1 W 2-0 L 2-3 W 2-0 L 0-4 W 3-1 W 2-1 L 1-2 D 1-1 U 2-1
	Harrisburg	
7/22		W 1-0
7/23)	L 0-3
7/29		D 2-2
8/5	@ Rochester	W 3-0
8/6	@ Pittsburgh	D 2-2
8/10	Harrisburg	L 0-1
8/12	@ Charleston	L 3-4

Year	League	W-L-T	Pts.	PO
2011	USL PRO	9-9-6	33	-
2010	USL-2	5-8-7	22	-
2009	USL-2	8-5-7	31	Final
2008	USL-2	13-2-5	44	Final
2007	USL-2	11-7-2	35	Semi.
2006	USL-2	8-4-8	32	Final
2005	USL-2	13-5-2	41	Champs
2004	USL-2	14-4-2	44	Final
2003	USL-1	6-15-7	25	
2002	USL-1	10-14-4	50	1st Rnd.
2001	USL-1	14-10-2	66	1st Rnd.
2000	USL-2	11-4-3	54	Champs
1999	USL-2	14-4-0	63	Semi.
1998	USL-2	11-7-0	31	Qt. Fnls.
1997	USL-2	12-6-0	32	Final
1996	USL-2	12-4-0	36	Final
1995	USL-2	14-6-0	126	Cnf. Fnl.
1994	PDL	10-8-0	95	Div. Fnl.
1993	PDL	5-11-0	52	

Contact Information: 1020 Crews Road, Suite N Matthews, NC 28105 www.charlotteeagles.com P: (704)841-8644 F: (704)841-8652

info@charlotteeagles.com

Facebook: www.facebook.com/pages/ Charlotte-Eagles-Soccer-Club/108094648504

Twitter: @CharlotteEagles

Stadium: Charlotte Christian Stadium 7301 Sardis Rd. Charlotte, NC 28270 Capacity: 1,500 Turf: 120 x 70



DAYTON DUTCH LIONS





Head Coach Ivar Van Dinteren

CO-OWNER/PRESIDENT - MIKE MOSSEL CO-OWNER/TECHNICAL ADVISOR - ERIK TAMMER

(937) 760-6064, e.tammer@dutchlionsfc.com

WEB CONTENT MANAGER - JACQ ROOS

j.roos@daytondutchlionsfc.com

HEAD COACH - IVAR VAN DINTEREN

(937) 760-6090, i.vandinteren@daytondutchlionsfc.com

BUSINESS MANAGER - KOEN DRIESSEN

(937) 760-6067, k.driessen@daytondutchlionsfc.com

MARKETING AND SALES - LAURIE SMALLEY

(937) 344-3478, I.smalley@daytondutchlionsfc.com

2012 SCHEDULE

2011 RESULTS

TEAM HISTORY

4/13	@ Charlotte	7 p.m.
4/21	@ Pittsburgh	7 p.m.
4/28	Rochester	7:30 p.m.
5/5	Richmond	7:30 p.m.
5/11	Los Angeles	7:30 p.m.
5/18	@ Rochester	7:35 p.m.
5/19	@ Harrisburg	6 p.m.
5/26	Rochester	7:30 p.m.
6/2	Charleston	8 p.m.
6/9	Pittsburgh	8 p.m.
6/15	@ Los Angeles	10:30 p.m.
6/17	@ Los Angeles	8 p.m.
6/23	Wilmington	8 p.m.
6/29	Orlando	8 p.m.
7/4	Pittsburgh	7:30 p.m.
7/7	@ Rochester	7:05 p.m.
7/13	@ Harrisburg	6 p.m.
7/18	Harrisburg	7:30 p.m.
7/20	@Wilmington	7:30 p.m.
7/21	@ Richmond	7 p.m.
7/29	Antigua	7:30 p.m.
8/11	Charlotte	7:30 p.m.
8/17	@ Orlando	7:30 p.m.
8/18	@ Charleston	7:30 p.m.

4/16	Charleston	L 1-2
4/23	Rochester	L 2-3
4/30	Richmond	L 0-6
5/7	Orlando	L 0-1
5/20	Los Angeles	D 1-1
5/28	Charlotte	D 1-1
6/4	Pittsburgh	W 2-1
6/8	@ Harrisburg	L 1-4
6/10	@ New York	L 0-3
6/14	@ Richmond*	L 1-4
6/17	@ Charleston	L 0-1
6/18	@ Charlotte	L 0-2
6/25	@ Rochester	L 0-1
7/4	@ Richmond	L 1-3
7/8	@ Orlando	D 0-0
7/10	@ Harrisburg	D 2-2
7/15	@ Los Angeles	D 1-1
7/17	@ Los Angeles	L 1-4
7/20	@ Pittsburgh	L 1-3
7/23	Charleston	D 2-2
7/27	Harrisburg	L 2-3
7/31	New York	W 2-0
8/6	@ Richmond	L 0-3
8/10	New York	L 0-5
8/13	Wilmington	L 1-2

Year	League	W-L-T	Pts.	PO
2011	USL PRO	2-16-6	12	
2010	PDL	8-3-5	29	

Contact Information: 8 E. Franklin St. Bellbrook, OH 45305 www.dutchlionsfc.com info@dutchlionsfc.com P: (937)310-1066 F: (937)310-1197

Facebook: www.facebook.com/DaytonDutchLionsFC

Twitter: @DaytonDutchLions

Stadium: Miami Valley South Stadium 3737 Upper Bellbrook Road Bellbrook, Ohio, 45305 Capacity: 4,000 Surface: Turf

Dimensions: 120 x 70







Head Coach Bill Becher

GENERAL MANAGER - JOHN GREGG

john@cityislanders.com

DIR. OF CORPORATE MARKETING - PATRICE PETTIS patrice@cityislanders.com

DIRECTOR OF YOUTH ACADEMY - DAVE KERN

dave@cityislanders.com

COORDINATOR OF YOUTH ACADEMY - KIM ST. CLAIRE

kim@cityislanders.com

OFFICE MANAGER/INTERN COORDINATOR - BRIAN OSBORNE

brian@cityislanders.com

2012 SCHEDULE 2011 RESULTS

4/16	Pittsburgh	7:00	4/23	@ Pittsburgh	L 0-1
4/23	@ Pittsburgh	7:00	5/7	@ New York	D 1-1
4/30	Rochester	7:00	5/10	Rochester	W 1-0
5/7	@ FC New York	7:30	5/14	Richmond	D 1-1
5/14	Richmond	7:00	5/22	Orlando	L 1-3
5/22	Orlando City	3:00	5/28	@ Charleston	L 1-2
5/28	@ Charleston	7:30	5/31	Pittsburgh	W 4-2
6/4	Charleston	7:00	6/4	Charleston	W 1-0
6/8	Dayton	7:00	6/8	Dayton	W 4-1
6/11	@ Rochester	7:00	6/11	@ Rochester	L 0-1
6/17	@ Richmond	7:00	6/14	Reading*	W 2-1
6/24	@ Los Angeles	10:30	6/17	@ Richmond	W 1-0
6/26	@ Los Angeles	8:00	6/21	Rochester*	L 0-1
6/2	Charlotte	7:00	6/24	@ Los Angeles	D 1-1
6/6	River Plate	7:00	6/26	@ Los Angeles	W 2-1
6/10	Dayton	3:00	7/2	Charlotte	W 4-0
6/15	@ Charlotte	8:00	7/10	Dayton	D 2-2
6/16	@ Wilmington	7:30	7/15	@ Charlotte	D 1-1
6/23	Los Angles	7:00	7/16	@ Wilmington	L 1-3
6/27	@ Dayton	7:30	7/20	New York	W 5-1
6/30	Wilmington	7:00	7/23	Los Angeles	D 1-1
8/5	FC New York	7:00	7/27	@ Dayton	W 3-2
8/10	@ Charlotte	7:00	7/30	Wilmington	L 1-2
8/12	@ Orlando City	7:35	8/5	New York	0-0
			8/10	@ Charlotte	W 1-0
			8/12	Orlando	L 0-4
			8/19	Los Angeles+	W 3-2

@ Rochester+

@ Orlando+

8/26

9/3

W 2-1

L 2-2 (2-3 PK)

TEAM HISTORY

Year	League	W-L-T	Pts.	PO
2011	USL PRO	10-7-7	37	Final
2010	USL-2	4-9-7	19	-
2009	USL-2	9-7-4	31	Semi.
2008	USL-2	7-3-10	31	1st Rnd.
2007	USL-2	11-4-5	38	Champs
2006	USL-2	8-9-3	27	-
2005	USL-2	12-3-5	41	Semi.
2004	USL-2	10-7-3	33	Qt. Fnls.

Contact Information: 2090 Linglestown Rd., Suite 201 Harrisburg, Pa., 17110 www.cityislanders.com john@cityislanders.com P: (717)441-4625 (GOAL)

F: (717)441-4626

Facebook: www.facebook.com/#!/pages/Harrisburg-City-

Islanders/85180659597 Twitter: @city islanders Stadium: Skyline Sports Complex 201 Championship Way Harrisburg, PA 17011 Capacity: 2,200 Surface: Grass

Size: 110 x 72



LOS ANGELES BLUES





Head Coach Charlie Naimo

VP/GM/HEAD COACH - CHARLIE NAIMO

Charlie@bluessoccerclub.com

VP OF BUSINESS DEVELOPMENT - STEVE DONNER

Steve@bluessoccerclub.com

DIRECTOR OF SALES - FRANK BATRES-LANDAETA

Frank@bluessoccerclub.com

DIRECTOR OF COMMUNICATIONS - GUNNAR BERNDT

Gunnar@bluessoccerclub.com

BUSINESS MANAGER - SOPHIE RUSSELL

Sophie@bluessoccerclub.com

TECHNICAL OPERATIONS MANAGER - TRACY CORBIN

Tracy@bluessoccerclub.com

2012 SCHEDULE

2011 RESULTS

r League W-L-T I	Pts.	PO
USL PRO 8-7-9	33	Div. Semi

4/14	Rochester	10:30 p.m.
4/20	Rochester	10:30 p.m.
5/4	Wilmington	10:30 p.m.
5/6	Wilmington	8 p.m.
5/11	@ Dayton	7:30 p.m.
5/12	@ Pittsburgh	7 p.m.
5/24	@ Orlando	7:30 p.m.
5/26	@ Charleston	7:30 p.m.
6/15	Dayton	10:30 p.m.
6/17	Dayton	8 p.m.
6/28	@ Charlotte	7 p.m.
6/30	@ Wilmington	7:30 p.m.
7/3	@ Richmond	7:30 p.m.
7/6	Orlando	10:30 p.m.
7/8	Orlando	8 p.m.
7/12	@ Antigua	7 p.m.
7/14	@ Antigua	4:30 p.m.
7/27	@ Rochester	7:35 p.m.
7/28	@ Harrisburg	7 p.m.
7/31	@ Pittsburgh	7 p.m.
8/9	Antigua	10:30 p.m.
8/11	Antigua	10:30 p.m.
8/17	Harrisburg	10:30 p.m.
8/19	Harrisburg	8 p.m.

4/15	@ Sevilla	W 3-0
4/17	@ Antigua	W 2-1
4/20	@ PR United	W 4-2
4/23	@ River Plate	D 1-1
5/1	Antigua	L 0-1
5/12		W 2-1
5/14	Charlotte	L 1-2
5/20	@ Dayton	D 1-1
5/22	@ Pittsburgh	W 3-0
6/14	Hollywood*	W 3-1
6/21	Ventura County*	W 1-0
6/24	Harrisburg	D 1-1
6/26	Harrisburg	L 1-2
6/28	@ LA Galaxy*	L 1-2
7/1	@ Charleston	D 0-0
7/2	@ Wilmington	L 2-4
7/15	Dayton	D 1-1
7/17	Dayton	W 4-1
7/22	@ Richmond	W 2-1
7/23	@ Harrisburg	D 1-1
7/29	Antigua	L 1-2
7/31	Antigua	W 2-1
8/2	Antigua	D 1-1
8/5	@ Wilmington	L 1-2
8/7	@ Antigua	L 0-3
8/12	Richmond	D 0-0
8/14	Richmond	D 0-0
8/19	@ Harrisburg+	L 2-3

Contact Information: 801 E. Chapman Ave., Fullerton, CA 92831 www.labluesprosoccer.com

info@bluessoccerclub.com P: (714)738-8011 F: (714)738-8131

Facebook: www.facebook.com/LosAngelesBlues

Twitter: @LABluesPro

Stadium: Titan Stadium 800 N State College Blvd., Fullerton, CA 92834 Capacity: 10,000 Surface: Grass Dimensions: 120 x 75



ORLANDO CITY





Adrian Heath

OWNER/PRESIDENT - PHIL RAWLINS

(407) 436-5368, prawlins@orlandocitysoccer.com

DIRECTOR OF COMMUNICATIONS - ADAM SOUCIE (407) 536-5145, asoucie@orlandocitysoccer.com

DIRECTOR OF OPERATIONS - ALEX WOLF

(407) 536-5148, awolf@orlandocitysoccer.com

2012 SCHEDULE

2011 RESULTS

TEAM HISTORY

ĺ			
	4/7	@ Charlotte	7 p.m.
	4/15	Wilmington	6 p.m.
	4/21	@ Richmond	7 p.m.
	4/28	Richmond	7:30 p.m.
	5/5	Pittsburgh	7:30 p.m.
	5/11	@ Antigua	7 p.m.
	5/13	@ Antigua	4:30 p.m.
	5/24	Los Angeles	7:30 p.m.
	5/26	Charlotte	7:30 p.m.
	6/2	@ Wilmington	7:30 p.m.
	6/9	Charleston	7:30 p.m.
	6/17	Antigua	6 p.m.
	6/22	Harrisburg	7:30 p.m.
	6/29	@ Dayton	8 p.m.
	6/30	@ Pittsburgh	7 p.m.
	7/6	@ Los Angeles	10:30 p.m.
	7/8	@ Los Angeles	8 p.m.
	7/14	Rochester	7:30 p.m.
	7/19	@ Charleston	7:30 p.m.
	6/25	Wilmington	7:30 p.m.
	7/28	Charleston	7:30 p.m.
	8/1	@ Harrisburg	7 p.m.
	8/3	@ Rochester	7:35 p.m.
	8/17	Dayton	7:30 p.m.

4/2	@ Richmond	L 0-2
4/9	New York	W 3-0
4/16	@ Charlotte	W 1-0
4/22	PR United	D 2-2
4/30	@ New York	W 2-1
5/7	@ Dayton	W 1-0
5/14	Pittsburgh	W 1-0
5/20	@ Rochester	D 0-0
5/22	@ Harrisburg	W 3-1
5/25	Richmond	W 2-0
6/2	Charlotte	D 0-0
6/4	@ Wilmington	W 4-2
6/10		L 1-2
6/14	ASC New Stars*	W 4-0
6/18	Wilmington	D 1-1
6/21		W 1-0
6/24	@ Antigua	W 3-1
6/26	@ Antigua	W 2-1
6/28	@ FC Dallas*	L 2-3
7/1	@ Pittsburgh	D 0-0
7/3	@ Rochester	W 1-0
7/8	Dayton	D 0-0
7/9	@ Charleston	L 0-1
7/16	Rochester	W 2-1
8/3	Charleston	W 1-0
8/6	Charleston	W 2-1
8/12		W 4-0
8/20		W 3-1
8/27	Richmond+	W 3-0
9/3	Harrisburg	W 2-2
		(3-2 Pk

Year	League	W-L-T	Pts.	PO
2011	USL PRO	15-3-6	51	Champ
2010	USD2	15-7-8	53	Qt. Fnls.
2009	USL-1	5-17-8	23	-

Contact Information: 1540 International Parkway Suite 2000 Lake Mary, FL 32746 www.orlandocitysoccer.com info@orlandocity.com P: (407)536-5368 F: (407)536-5301

Facebook: www.facebook.com/orlandocitysoccer

Twitter: @OrlandoCitySC

Stadium: Citrus Bowl 1610 W Church St Orlando, FL 32805 Capacity: 15,000 Surface: Turf Dimensions: 115 x 75







CEO - JASON KUTNEY

(412)539-1191 • jkutney@greentreesportsplex.com

TECHNICAL DIRECTOR – GENE KLEIN

(412)539-1191 • gklein@riverhounds.com

HEAD COACH – JUSTIN EVANS

(412)539-1191 • jevans@riverhounds.com

TEAM OPERATIONS – JOHN ROTZ (412)539-1191 • jrotz@riverhounds.com

GAMEDAY OPERATIONS - SEAN WEST

(412)539-1191 • swest@greentreesportsplex.com

2012 SCHEDULE

2011 RESULTS

TEAM HISTORY

4/6	@ Antigua	7 p.m.
4/8	@ Antigua	4:30 p.m.
4/21	Dayton	7 p.m.
4/27	@ Charleston	7:30 p.m.
4/28	@ Wilmington	7:30 p.m.
5/5	@ Orlando	7:30 p.m.
5/12	Los Angeles	7 p.m.
5/16	@ Harrisburg	7 p.m.
5/19	Richmond	7 p.m.
5/31	Charleston	7 p.m.
6/9	@ Dayton	8 p.m.
6/17	Rochester	3 p.m.
6/22	Wilmington	7 p.m.
6/30	Orlando	7 p.m.
7/4	@ Dayton	7:30 p.m.
7/6	Harrisburg	7 p.m.
7/13	@ Richmond	7 p.m.
7/14	@ Charlotte	8 p.m.
7/20	Harrisburg	7 p.m.
7/21	Rochester	7:05 p.m.
7/27	Antigua	7 p.m.
7/31	Los Angeles	7 p.m.
8/10	Charlotte	7 p.m.
8/18	@ Rochester	7:05 p.m.

4/9	@ Richmond L 1-2
4/23	Harrisburg W 1-0
4/29	@ Wilmington L 1-3
4/30	@ Charleston D 0-0
5/6	Charleston D 0-0
5/14	@ Orlando L 0-1
5/21	New York W 2-0
5/22	Los Angeles L 0-3
5/28	Wilmington D 0-0
5/31	@ Harrisburg L 2-4
6/4	@ Dayton L 1-2
6/10	@ Wilmington L 1-3
6/14	Chattanooga* W 3-2
6/17	@ Rochester L 0-3
6/21	@ Richmond L 1-4
6/24	@ Charlotte L 0-2
6/25	@ Charleston W 2-0
7/1	Orlando D 0-0
7/3	Antigua W 2-0
7/9	New York W 2-1
7/16	@ New York D 1-1
7/20	Dayton W 3-1
7/22	@ Rochester L 0-3
7/30	Richmond W 2-0
8/6	Charlotte D 2-2
8/13	@ Rochester L 0-1
8/19	@ Rochester+ 0-4

Year	League	W-L-T	Pts.	PO
2011	USL PRO	7-11-6	27	Div. Semi
2010	USL-2	7-5-8	29	Semi.
2009	USL-2	6-10-4	22	-
2008	USL-2	4-10-6	18	-
2007	DNP	1	-	-
2006	USL-2	8-6-6	30	Semi.
2005	USL-2	6-11-3	21	-
2004	USL-2	17-2-1	52	Semi.
2003	USL-1	15-9-4	49	1
2002	USL-1	8-15-5	50	-
2001	USL-1	10-12-4	50	Qt. Fnls.
2000	USL-1	10-14-4	49	-
1999	USL-1	16-12-0	72	-

Contact Information: 600 Iron City Drive Pittsburgh, PA 15205 www.riverhounds.com info@riverhounds.com P: (412)539-1191 F: (412)250-0090

Facebook: www.facebook.com/PittsburghRiverhounds Twitter: @PGHRiverhounds

Stadium: Chartiers Valley Stadium 50 Thoms Run Road Bridgeville, PA 15017 Capacity: 5,000 Turf: 120 x 65



RICHMOND KICKERS





Head Coach Leigh Cowlishaw

GENERAL MANAGER - SHELLEY SOWERS

ssowers@richmondkickers.com

DIRECTOR OF SALES - HUNTER LEEMON

hleemon@richmondkickers.com

SALES & MARKETING COORDINATOR - CODY JOHNSON

cody@richmondkickers.com

CLUB ADMINISTRATOR - EMILY CARNAHAN

emily@richmondkickers.com

2012 SCHEDULE

2011 RESULTS

TEAM HISTORY

4/7	Charleston	5 p.m.
4/14	@ Charleston	7:30 p.m.
4/21	Orlando	7 p.m.
4/28	@ Orlando	7:30 p.m.
5/5	@ Dayton	7:30 p.m.
5/12	Harrisburg	7 p.m.
5/19	@ Pittsburgh	7 p.m.
5/26	Wilmington	7 p.m.
6/1	@ Harrisburg	7 p.m.
6/2	@ Rochester	7:05 p.m.
6/9	Charlotte	7 p.m.
6/15	@ Wilmington	7:30 p.m.
6/16	@ Charlotte	8 p.m.
6/23	Rochester	7 p.m.
7/3	Los Angeles	7 p.m.
7/7	@ Wilmington	7:30 p.m.
7/13	Pittsburgh	7 p.m.
7/21	Dayton	7 p.m.
7/27	@ Charlotte	7 p.m.
7/28	Charlotte	7 p.m.
8/3	Antigua	7 p.m.
8/11	Harrisburg	7 p.m.
8/17	@ Antigua	7 p.m.
8/19	@ Antigua	4:30 p.m.

4/2	Orlando	W 2-0
4/9	Pittsburgh	W 2-1
4/15	Rochester	W 1-0
4/23	Charleston	W 2-1
4/30	@ Dayton	W 6-0
5/7	Wilmington	W 2-1
5/14	@ Harrisburg	D 1-1
5/24	@ Charleston	L 1-2
5/25	@ Orlando	L 0-2
5/28	New York	D 2-2
6/12	@ New York	W 2-0
6/14	Dayton*	W 4-1
6/17	Harrisburg	L 0-1
6/21	Pittsburgh*	W 4-1
6/24	@ New York	D 0-0
6/28	@ Columbus*	W 2-1
7/1	@ Rochester	L 1-2
7/4	Dayton	W 3-1
7/8	Charlotte	L 1-2
7/9	@ Charlotte	W 2-1
7/12	@ Kansas City*	W 2-0
7/16	Antigua	W 1-0
7/22	Los Angeles	W 2-1
7/30	@ Pittsburgh	L 0-2
8/6	Dayton	W 3-0
8/10	@ Wilmington	W 2-0
8/12		D 0-0
8/14		D 0-0
8/19	@ Wilmington+	D 0-0
		(W 6-5 Pk
8/27)	L 0-3
8/30	@ Chicago*	L 1-2

Year	League	W-L-T	Pts.	PO
2011	USL PRO	12-7-5	41	Final
2010	USL-2	9-5-6	33	Final
2009	USL-2	11-3-6	39	Champs
2008	USL-2	14-4-2	44	Semi.
2007	USL-2	12-3-5	31	Final
2006	USL-2	13-3-4	43	Champs
2005	USL-1	10-9-9	39	Final
2004	USL-1	17-8-3	54	Qt. Fnls.
2003	USL-1	12-9-7	43	-
2002	USL-1	13-9-6	65	Final
2001	USL-1	16-7-3	76	Qt. Fnls.
2000	USL-1	20-7-1	84	Cnf. Semi
1999	USL-1	17-11-0	69	2nd Rnd.
1998	USL-1	21-7-0	57	Cnf. Semi
1997	USL-1	15-13-0	45	Div. Semi
1996	USL-2	10-8-0	28	Final
1995	PDL	15-3-0	128	Champs
1994	PDL	4-14-0	44	-
1993	PDL	8-8-0	78	Div. Semi

Contact Information: 2001 Maywill Street Richmond, VA 23230 www.RichmondKickers.com publicrelations@richmondkickers.com P: (804)644-5425 F: (804)591-2680

Facebook: Facebook.com/RichmondKickers Twitter: @richmondkickers

Stadium: Richmond City Stadium 3201 Maplewood Avenue Richmond, Va., 23221 Capacity: 22,600 Surface: Grass Size: 117 x 72



ROCHESTER RHINOS





Head Coach Jesse Myers

OWNER AND CEO - ROB CLARK PRESIDENT AND COO - PAT ERCOLI

(585)454-3000 x. 104 / percoli@rhinossoccer.com

VICE-PRESIDENT - DAVID CIESLINSKI

(585)454-3000 x. 111 / davec@rhinossoccer.com

HEAD COACH - JESSE MYERS

(585)454-3000 x.110 / jmyers@rhinossoccer.com

ASSISTANT COACH - WILLIAM SEDGEWICK

(585)454-3000 x. 121 / bsedgewick@rhinossoccer.com

2012 SCHEDULE

2011 RESULTS

TEAM HISTORY

4/14	@ Los Angeles	10:30 p.m.
4/20	@ Los Angeles	10:30 p.m.
4/28	@ Dayton	7:30 p.m.
5/5	Charlotte	7:05 p.m.
5/11	@ Charlotte	8 p.m.
5/12	@ Charleston	7:30 p.m.
5/18	Dayton	7:35 p.m.
5/25	@ Harrisburg	6 p.m.
5/26	@ Dayton	7:30 p.m.
6/2	Richmond	7:05 p.m.
6/8	Wilmington	7:35 p.m.
6/15	@ Harrisburg	6 p.m.
6/17	@ Pittsburgh	3p.m.
6/23		7 p.m.
6/30	Harrisburg	7:05 p.m.
7/4	Antigua	7:55 p.m.
7/7	Dayton	7:05 p.m.
7/12	@ Wilmington	7:30 p.m.
7/14	@ Orlando	7:30 p.m.
7/21	Pittsburgh	7:05 p.m.
7/27	Los Angeles	7:35 p.m.
8/3	Orlando	7:35 p.m.
8/11	Charleston	7:05 p.m.
8/18	Pittsburgh	7:05 p.m.

4/15	@ Richmond	L 0-1
4/17	@ Wilmington	L 0-1
4/23	@ Dayton	W 3-2
5/7	Charleston	W 1-0
5/10	@ Harrisburg	L 0-1
5/14		W 2-0
5/20	Orlando	D 0-0
5/27	Wilmington	D 1-1
5/30	@ New York	L 1-2
6/3	@ Antigua	W 2-1
6/5	@ Antigua	W 2-2
6/11		W 1-0
6/14	Phoenix SC*	W 2-1
6/17	@ Pittsburgh	W 3-0
6/21	@ Harrisburg*	W 1-0
6/25		W 1-0
6/28		L 0-1
7/1		W 2-1
7/3	Orlando	L 0-1
7/8		W 3-1
7/16	@ Orlando	L 1-2
7/22		W 3-0
7/29	@ Charlotte	D 2-2
7/30	@ Charleston	W 1-0
8/5	Charlotte	L 0-3
8/7	@ New York	L 1-2
8/13		W 1-0
8/19		W 4-0
8/26	Harrisburg+	L 1-2

Year	League	W-L-T	Pts.	PO
2011	USL PRO	12-8-4	40	Final
2010	USD2	16-8-6	54	Qt. Fnls.
2009	USL-1	11-9-10	43	Qt. Fnls.
2008	USL-1	11-9-10	43	Semi
2007	USL-1	12-10-6	42	1st Rnd.
2006	USL-1	13-4-11	50	Final
2005	USL-1	15-7-6	51	Semi.
2004	USL-1	15-10-3	48	Div. Fnl.
2003	USL-1	15-7-6	51	Semi.
2002	USL-1	17-8-3	72	Semi.
2001	USL-1	16-6-4	74	Champs
2000	USL-1	17-9-2	75	Champs
1999	USL-1	22-6-0	92	Final
1998	USL-1	24-4-0	70	Champs
1997	USL-1	14-14-0	42	1st Rnd.
1996	USL-2	14-13-0	36	Final

Contact Information: Rochester Rhinos 460 Oak Street Rochester, N.Y., 14608 www.rhinossoccer.com davec@rhinossoccer.com P: (585)454-3000 F: (585)454-7000

Facebook: www.facebook.com/rochesterrhinos

Twitter: @RochesterRhinos

Stadium:
Sahlen's Stadium
460 Oak Street
Rochester, N.Y., 14608
Opened: 2006
Capacity: 12,500
Surface: Turf
Dimensions: 120 x 77







Head Coach David Irving

PRESIDENT - BILL RUDISILL GENERAL MANAGER - SCOTT REZENDES

gm@wilmingtonhammerheads.com

SALES MANAGER - MATT SADLER

matt@wilmingtonhammerheads.com

GAME DAY OPS MANAGER - ROXANNE DEMONTE

roxanne@wilmingtonhammerheads.com

MARKETING & SALES COORDINATOR -

DANIELLE DORANTICH

marketing@wilmingtonhammerheads.com

2012 SCHEDULE

2011 RESULTS

TEAM HISTORY

4/15	@ Orlando	6 p.m.
4/21	Harrisburg	7:30 p.m.
7/28	Pittsburgh	7:30 p.m.
5/2	Antigua	7 p.m.
5/4	@ Los Angeles	10:30 p.m.
5/6	@ Los Angeles	8 p.m.
5/19	Charlotte	7:30 p.m.
5/26	@ Richmond	7 p.m.
6/2	Orlando	7:30 p.m.
6/8	@ Rochester	7:35 p.m.
6/9	@ Harrisburg	7 p.m.
6/15	Richmond	7:30 p.m.
6/22	@ Pittsburgh	7 p.m.
6/23	@ Dayton	8 p.m.
6/30	Los Angeles	7:30 p.m.
7/7	Richmond	7:30 p.m.
7/12		7:30 p.m.
7/14	@ Charleston	7:30 p.m.
7/20	Dayton	7:30 p.m.
7/21	@ Charlotte	7 p.m.
7/25	©	7:30 p.m.
8/3	@ Charleston	7:30 p.m.
8/4	Charleston	7:30 p.m.
8/18	Charlotte	7:30 p.m.

4/17	Rochester	W 1-0
4/29	Pittsburgh	W 3-1
5/7	@ Richmond	L 1-2
5/14	New York	W 3-1
5/21	Charleston	W 3-0
5/27	@ Rochester	D 1-1
5/28	@ Pittsburgh	D 0-0
6/4	Orlando	L 2-4
6/10	Pittsburgh	W 3-1
6/11	@ Charlotte	L 0-3
6/14	Central Florida*	W 4-0
6/18	@ Orlando	D 1-1
6/21	Charlotte*	W 3-2
6/24	Charleston	L 0-2
6/28	@ Real Salt Lake*	L 0-2
7/2	Los Angeles	W 4-2
7/8	@ Antigua	W 1-0
7/10	@ Antigua	W 3-2
7/14	@ Charleston	L 1-2
7/16	Harrisburg	W 3-1
7/22	@ Charlotte	L 0-1
7/23	Charlotte	W 3-0
7/29	@ New York	W 3-1
7/30	@ Harrisburg	W 2-1
8/5	Los Angeles	W 2-1
8/10	Richmond	L 0-2
8/13	@ Dayton	W 2-1
8/19	Richmond+	L 0-0

(5-6 PK)

Year	League	W-L-T	Pts.	PO
2011	USL PRO	14-7-3	45	Div. Semi
2010	DNP			
2009	USL-2	12-3-5	41	Semi.
2008	USL-2	4-9-7	19	
2007	USL-2	4-9-7	19	
2006	USL-2	4-9-7	19	
2005	USL-1	12-6-2	38	Semi.
2004	USL-2	10-6-3	33	Qt. Fnls.
2003	USL-2	11-6-3	36	Champs
2002	USL-2	14-4-2	69	Final
2001	USL-2	11-7-0	50	Cnf. Fnl.
2000	USL-2	13-4-1	60	Cnf. Qt.
1999	USL-2	14-4-0	59	Cnf. Fnl.
1998	USL-2	8-10-0	24	Dv. Semi
1997	USL-2	9-9-0	25	
1996	USL-2	7-9-0	19	Semi.

Contact Information: Wilmington Hammerheads 420 Raleigh Street, Suite E Wilmington, N.C., 28412 www.wilmingtonhammerheads.com info@wilmingtonhammerheads.com P: (910)777-2111

F: (910)777-2112

Facebook: www.facebook.com/hammerheadsoccer

Twitter: @WilmHammerheads

Stadium: Legion Field 2221 Carolina Beach Road Wilmington, N.C., 28401-7237 Capacity: 6,000 Surface: Turf Dimensions: 120 x 70









MISL

USL entered into an agreement with the Major Indoor Soccer League in 2011 and began operating North America's most storied and tradition-rich professional indoor soccer league beginning with the 2011-12 season.

The MISL represents the top level of professional indoor soccer in North America and consisted of seven franchises for 2011-12, with more expected to be added for next season. The 2011-12 MISL roster included a trio of existing franchises - the Baltimore Blast, Milwaukee Wave and Missouri Comets, as well as four first-year franchises in the Norfolk SharX, Rochester Lancers, Syracuse Silver Knights and Wichita Wings.

The MISL enjoyed fantastic growth in 2011-12, both in attendance and attention. More than 336,000 fans filled arenas during the regular season, representing an attendance increase of more than 60 percent from the previous season.

Nealry all MISL games are available online

MISL indoor soccer was developed to appeal to sports fans around the world. The fast-paced, fiercely competitive game is played on artificial turf on a hockey-rink-sized field surrounded by dasher boards and Plexiglas with eight-foot high by 14-foot wide goals receded into the end boards. Creative dribbling, pinpoint passing, acrobatic goalkeeping and rugged defensive play are all skills demonstrated by MISL players.

A typical MISL game features end-to-end-action resulting in approximately 60 shots and 11 goals per game. Each game includes four 15-minute quarters and a popular feature is multi-point scoring, with goals from long distance worth more. Other unique characteristics of the MISL include action-packed power plays and free substitution of players while play continues.

MISL FRANCHISES

Eastern Division Baltimore Blast Norfolk SharX Rochester Lancers Syracuse Silver Knights

Central Division Milwaukee Wave Missouri Comets Wichita Wings

Norfolk SharX





Head Coach Jon Hall

Baltimore Blast





Head Coach Danny Kelly

Rochester Lancers





Head Coach Billy Andracki

Milwaukee Wave





Head Coach Keith Tozer

Syracuse Silver Knights





Head Coach Tommy Tanner

Missouri Comets





Head Coach Kim Roentved

Wichita Wings





Head Coach LeBaron Hollimon









2011 PDL CHAMPIONSHIP

PUMAS CLAIM FIRST PDL CHAMPIONSHIP

According to Kitsap Pumas captain Daniel Scott, sacrifice was at the heart of his side's success this past season.

That dedication paid off as the club claimed its first USL PDL Championship with a hard-fought 1-0 victory against the Laredo Heat at Bremerton Memorial Stadium on July 6.

"I don't think words can really describe it," Scott said. "I mean, if I think if we look back to the beginning of the season there was so much sacrifice that goes into this team. A good amount of us live over in the Seattle area and have to make the commute over here three, four days a week, sometimes five times on the weekend, so there's a lot of personal sacrifice that we put in, but it paid off and it was worth every minute of it."

The Pumas opened strongly, pinning the Heat back in their own half as the Southern Conference champion struggled to find any rhythm. After a pair of shots by Elliott Fauske and Robby Christner had challenged the Heat's defense early, Christner was on hand in the 11th minute to put away what would prove to the be the only goal of the game. With Laredo unable to clear its lines properly, the ball came to Bryan Burke on the left side of the penalty area and his low cross was tapped into the back of the net by Christner from six yards out.

"We wanted to come out strong," Burke said. "We knew they knew we were going to bring it, but once we got that goal, we were all pretty tired from last night so we just made sure we'd hold that lead."

Burke's energy epitomized the Pumas' performance, and he took MVP honors after a strong effort that saw him consistently harry the Heat's defense.

"Bryan Burke is a tireless worker, and that's one thing I think that we really respect about him," Scott said. "You're going to get the same out of him day in and day out, in training sessions and in games. He definitely deserved the MVP of the game today, I mean he worked his rear off for us today and it paid dividends in the end."

Laredo eventually settled, but it took a poor clearance to give them their closest opportunity of the half. After goalkeeper Bryan Meredith's low clearance was controlled by Heat forward Esteban Bayona, the striker took a look up from 40 yards and fired an audacious chip that went just over the crossbar. For the most-part, though, the Heat weren't able to challenge Meredith until second-half stoppage time,



when Gregory Mulamba fired a blistering shot that came off the left post on almost the final kick of the game.

"I kind of just stretched out, got a little tip to it, not much, turned back and saw it hit the post, and luckily Dan Scott was right there to clear it out," Meredith said.

"Coach Pete [Fewing] says this all the time, but you have to earn your luck," Scott said. "I think that's something that's stuck with us throughout this year. Against Thunder Bay they had a shot off a free kick and Bryan Meredith makes a great save and it hits the post in the last couple of minutes of the game. We've dodged bullets, but I think sometimes you have to bend without breaking, and I think that's a testament to our work ethic defensively as a team."

Moments later the final whistle blew, sending the team and the packed home crowd into celebration while putting a broad smile on Fewing's face.

"They're a very remarkable group of guys, and that's why they win," Fewing said. "You have to give all the credit to these players. They've stuck together, been very committed and they've been very disciplined. I do not think we would have the team that we have without the discipline that the guys have and the commitment they have for each other. It's a special group."

"It's special, we're a special group," Scott said. "The cohesion on this team didn't happen overnight, and I think that's something that we all recognize is that it takes time, and I think in the long run when we look back on all of it, we're going to be friends for long time going forward. This is a special group and if there's a team out there that deserves it, we do. I really personally feel like we do deserve this."



AUSTIN AZTEX





Head Coach Paul Dalglish

2012 SCHEDULE

	O.T	0.00
	@ Texas	8:30 p.n
	@ West Texas	8:30 p.r
5/12	@ El Paso	10 p.m.
5/19	El Paso	8:30 p.r
5/24	Texas	8:30 p.r
6/1	New Orleans	8:30 p.n
6/2	New Orleans	8:30 p.n
6/9	Laredo	8:30 p.r
6/16	El Paso	8:30 p.r
6/19	@ Laredo	9:15 p.r
6/22	Laredo	8:30 p.r
6/27	@ Laredo	9:15 p.r
6/30	@ New Orleans	8 p.m.
7/6	West Texas	8:30 p.r
7/8	@ El Paso	10 p.m.
7/1/	@ Now Orloans	8 n m

CHAIRMAN - DAVID MARKLEY

dmarkley@austinaztex.com

DIRECTOR OF OPERATIONS - RIC GRANRYD

ric@austinaztex.com

DIRECTOR OF MARKETING & COMMUNICATIONS - STEPHEN RODRIGUEZ

srodriguez@austinaztex.com

SPANISH LANGUAGE MEDIA LIAISON - IGNACIO ARAUJO

nacho@austinaztex.com

DIRECTOR OF FAN RELATIONS - ED EASTON

ed@austinaztex.com

DIRECTOR OF COMMUNITY RELATIONS - CATALINA BERRY

cati@austinaztex.com

INAUGURAL SEASON

Contact Information: 2720 Bee Caves Rd, Suite 220, Austin, TX 78746 P: ((512)402-2892 F: (512) 732-0556 www.austinaztex.com info@austinaztex.com Facebook: www.facebook.com/ AustinAztex Twitter: @AustinAztex

Stadium: House Park 1301 Shoal Creek Blvd, Austin, TX 78701 Surface: Artificial Turf Dimensions: 120 x 66



BALTIMORE BOHEMIANS





Head Coach Steve Nichols

2012 SCHEDULE

Ocean City 5/23 @ Long Island New Jersey 7:30 p.m. 5/27 7 p.m. 5/30 @ Jersey 6/2 @ Reading 8 p.m. 7 p.m. 6/10 @ Ocean City 7 p.m. @ Central Jersey Westchester 7:30 p.m 6/16 7 p.m. Reading 6/20 7 p.m. 6/24 Central Jersey 5 p.m.

6/29 @ Brooklyn 8 p.m.
7/1 @ New Jersey 5 p.m.
7/4 Jersey 1 p.m.
7/8 @ Bermuda 4 p.m.
7/14 Brooklyn 7 p.m.
7/15 Long Island 5:30 p.m

MANAGING MEMBER - LOUIS ANGELOS

(410)649-2000, langelos@lawpga

CLUB PRESIDENT - PHILIP TIRABASSI

(410)302-9863, pnt@baltimorebohemians.com

STADIUM MANAGER, EX DIRECTOR OF PARK - JOHN MCHUGH

(443)807-1767,jmchugh@cedarlanesports.org

MEMBER, DIR. OF TEAM SERVICES & OPS - JAMES TIRABASSI

(410)322-2056, james.tirabassi@baltimorebohemians.com

MEMBER, DIRECTOR OF MARKETING & MEDIA RELATIONS

- JOSEPH TIRABASSI

(410)322-0862, info@baltimorebohemians.com

DIRECTOR OF COMMUNITY RELATIONS - DAVID SCHROEDER

(410)375-3718 DavidS@bacchusimportersltd.com

INAUGURAL SEASON

Contact Information: 100 N. Charles Street, 22nd floor, Baltimore, MD 21202 P: (443)980-BOHS www.baltimorebohemians.com info@baltimorebohemians.com

Facebook: facebook.com/baltimorebohemians
Twitter: @baltimorebohs

Stadium: Cedar Lane Park J1100 Cedar Lane, Bel Air, MD 21015 Surface: Field turf Dimensions: 120 x 68



BERMUDA HOGGES





Head Coach Devarr Boyles

OWNER & GENERAL MANAGER - PAUL SCOPE

(441)505-4541, Paul_Scope@jltpark.bm

OFFICE MANAGER - LINDSEY LEMAN

(441)294-4541, Lindsey_Leman@jltpark.bm REGISTRAR & PR - IAN RAWLINS

(441)295-2199, IRawlins@bermudafootball.com

2012 SCHEDULE

5/18		6 p.m.
5/20	Brooklyn	4 p.m.
5/26	Jersey	6 p.m.
6/2	@ Westchester	7:30 p.n
6/5	@ Brooklyn	8 p.m.
6/7	@ Long Island	7:30 p.n
6/9	@ Jersey	7 p.m.
6/15	Ocean City	6 p.m.
6/17	Central Jersey	4 p.m.
6/24	@ New Jersey	5 p.m.
6/27	@ Central Jersey	7:30 p.n
6/29	@ Reading,	7 p.m.
7/1	@ Ocean City	7 p.m.
7/5	Constitution of	0

4 p.m.

6 p.m.

Year	League	W-L-T	Points	РО
2011	PDL	40903	15	1
2010	PDL	4-11-1	13	
2009	USL-2	4-12-4	16	
2008	USL-2	5-13-2	17	
2007	USL-2	3-14-2	11	

Contact Information:

41 Cedar Ave., Hamilton HM12 Bermuda

Paul_Scope@jltpark.bm P: (441)505-1100

F: (441)505-1100 F: (441)292-4496

Stadium:

Bermuda Athletic Association (BAA) Field PO Box HM190,

Hamilton HM AX Bermuda Surface: Turf

Dimensions: 110 x 70



Baltimore

Westchester

BOSTON VICTORY





Head Coach Sergio Taborda

HEAD COACH/CO-OWNER - SERGIO TABORDA

(202)253-6166, sergiotaborda@bostonvictorysc.com

CO-OWNER - SALIM KASSOUF

(781)249-4951, salimkassouf@bostonvictorysc.com

DIRECTOR OF COMMUNICATIONS - MEAGHAN TABORDA

(617)448-6973, meaghanhohltaborda@gmail.com

DIRECTOR OF OPERATIONS - JONATHAN BECK

(508)369-7520, jbeck@bostonvictorysc.com

2012 SCHEDULE

7:30 p.m.

7 p.m. 7:30 p.m.

7 p.m. 7:30 p.m.

7 p.m.

5/5 @ CFC Azul
5/12 Worcester
5/18 @ Western Mass
5/19 Seacoast
5/25 @ CFC Azul
6/2 @ Ottawa
6/6 CFC Azul
6/9 Vermont
6/16 Ottawa
6/23 Portland
6/27 @ Vermont

7 p.m. 7 p.m. 7 p.m. 7 p.m. @ Vermont Western Mass 7 p.m. 6/30 7 p.m. @ Seacoast 7 p.m. @ Worcester 7 p.m. 7/11 Worcester 7 p.m. @ Portland 6 p.m.

INAUGURAL SEASON

Contact Information: 7 Ledgewood Drive Hanover, MA 02339

P: (202)253-6166 F: (202)253-6166

www.bostonvictorysc.com info@bostonvictorysc.com Facebook: www.facebook.com/

bostonvictory Twitter: @BostonVictory

Stadium:

Veterans Memorial Stadium – Quincy, MA Corner of route 3A & Hancock Street,

Quincy, MA Surface: Turf Dimensions: 110 x 65



BROOKLYN KNIGHTS





Head Coach Andreas Lindberg

PRESIDENT - JAMES VOGT

(516)770-1375, jvogt@metoval.net

GENERAL MANAGER - MATT GUERCIO

(516)459-6555, mguercio@metoval.net

DIRECTOR OF OPERATIONS - JOHN CRIMARCO

(516)395-0313, jcrimarco@metoval.net

DIRECTOR OF MEDIA & PUBLIC RELATIONS - MATT PUCCI

(631)848-7910, mpucci@metoval.net

FIELD OPERATIONS - STEVE VOGT

718-908-9020 - stevevogt@metoval.net

2012 SCHEDULE

5/12	@ Westchester	7:30 p.m
5/16	@ New Jersey	8:30 p.m
5/20		4 p.m.
5/27	Reading	4 p.m.
6/2	New Jersey	6 p.m.
6/5	Bermuda	8 p.m.
6/10	@ Central Jersey	8 p.m.
6/13	Long Island	8 p.m.
6/20	Ocean City	8 p.m.
6/23	Jersey	6 p.m.
6/29	Baltimore	8 p.m.
7/1	@ Reading	4 p.m.
7/5	Westchester	8 p.m.
7/11	@ Long Island	8 p.m.
7/14	@ Baltimore	7 p.m.
7/15	@ Ocean City	7 p.m.

Year	League	W-L-T	Points	PO
2011	PDL	1-13-2	5	
2010	PDL	3-12-1	10	
2009	PDL	7-6-3	24	
2008	PDL	10-2-4	34	Cnf. Fnl.
2007	PDL	9-4-3	30	Semi.
2006	PDL	4-10-2	14	
2005	PDL	4-10-2	13	
1999-05	PDL	54-48-6		

Contact Information:
Met Oval Soccer Complex, 60-58 60th
Street, Maspeth, NY 11378
www.metoval.org
yvogt@metoval.net
P: (516)770-1375
F: (516) 593-9131
Facebook: www.facebook.
com/pages/Brooklyn-Knights-

PDL/305309862854518?sk=wall Twitter: @bklynknightspdl

Stadium: Metropolitan Oval 60-58 60th Street Maspeth, N.Y., 11378 P: (718)908-9020

Capacity: 4,000 Surface: Turf Dimensions: 110 x 68



BYU COUGARS





Head Coach Chris Watkins

OWNER - BRIGHAM YOUNG UNIVERSITY HEAD COACH - CHRIS WATKINS

cwatkins@byu.edu

AST. COACH/RECRUITING COORDINATOR - CHAD SACKETT chadmsackett@yahoo.com

ASSISTANT COACH - HUGH VAN WAGENEN

Hughvanwagenen@gmail.com

ASSISTANT COACH - BRANDON GILLIAM

byusoccer0@yahoo.com

GM/TRAINER - DENIECE OATES

Deniece.oates@gmail.com

2012 SCHEDULE

5/24		10 p.m.
5/26	Fresno	10 p.m.
6/1	@ Pali	10:30 p.m
6/2	@ So. California	10 p.m.
6/5	Tucson	10 p.m.
6/9	@ Ogden	8 p.m.
6/15	Orange County	10 p.m.
6/16	So. California	10 p.m.
6/22	Ventura County	10 p.m.
6/23	Pali	10 p.m.
6/28	@ Fresno	10 p.m.
6/30	@ LA Misioneros	9 p.m.
7/4	Ogden	10 p.m.
7/6	@ Tucson	10 p.m.
7/13	@ Ventura County	10 p.m.
7/14	@ Orange County	8 p.m.

Year	League	W-L-T	Points	PO
2011	PDL	4-8-4	16	
2010	PDL	4-10-2	14	
2009	PDL	7-5-4	25	
2008	PDL	7-6-3	24	
2007	PDL	13-1-2	41	Cnf. Fnl.
2006	PDL	9-6-1	28	Cnf. Fnl.
2005	PDL	8-7-1	25	
2003-04	PDL	10-24-2		

Contact Information: 206 SFH Brigham Young University Provo, UT 84602 www.byusoccer.com cwatkins@byu.edu

P: (801)422-8733 F: (801)422-0699 Twitter: @byusoccer

Stadium: South Stadium 1000 North 150 East Provo, UT 84602 Capacity: 3,000 Surface: Grass Dimensions: 120 x 75



CAROLINA DYNAMO





Head Coach Marc Nichols

GENERAL MANAGER - SCOTT ZAPKO (336)316-1266, scottzapko@carolinadynamo.com HEAD COACH - MARC NICHOLS

SUPPORTER'S GROUP DIRECTOR - GRAHAM MURPHY
Grahammurphy@carolinadynamo.com

2012 SCHEDULE

5/12	Real Maryland	6 p.m.
	@ Nashville	7:30 p.n
5/26	Fredericksburg	7 p.m.
6/2	@ West Virginia	7 p.m.
6/9	@ Fredericksburg	5:30 p.n
6/10	@ No. Virginia	TBD
6/15	Nashville	7 p.m.
6/16	Southern WV	7:30 p.n
6/20	@ Palmetto FC	7 p.m.
6/23	West Virginia	7 p.m.
6/26		7 p.m.
6/30	@ Virginia Beach	TBD
7/1	@ Real Maryland	4 p.m.
7/7	Palmetto FC	7 p.m.
	@ Southern WV	7 p.m.

Year	League	W-L-T	Pts.	PO
2011	PDL	11-4-1	34	Cnf. Semi
2010	PDL	7-5-4	25	
2009	PDL	10-4-2	32	Div. Semi.
2008	PDL	7-7-2	23	-
2007	PDL	11-3-2	35	Cnf. Fnl.
2006	PDL	14-0-2	44	Cnf. Fnl.
2005	PDL	9-6-1	28	
1993-04	PDL/USL-2	138-60-14		

Contact Information: PO Box 29513 Greensboro, NC 27429 www.carolinadynamo.com P: (336)316-1266 F: (336)316-1276 Facebook: www.facebook.com/ carolinadynamo Twitter: @Carolina_Dynamo

Stadium: Macpherson Stadium 6105 Townsend Road Browns Summit, NC 27214 P: (336) 669-0841 Capacity: 3,000 Surface: Grass Dimensions: 120 x 75



SPARTANS





Head Coach John Newman

John Newman

2012 SCHEDULE

3/20	Westchester	4 p.m.
5/25	@ Reading	7:30 p.m
5/27	@ Ocean City	7 p.m.
6/2	Long Island	7 p.m.
6/6	Jersey	8 p.m.
6/10	Brooklyn	8 p.m.
6/13	Baltimore	7:30 p.m
6/17	@ Bermuda	4 p.m.
6/30	@ New Jersey	7:30 p.m
6/24	@ Baltimore	5 p.m.
6/27	Bermuda	7:30 p.m
6/30	@ Long Island	7:30 p.m
7/7	@ Jersey	7 p.m.
7/11	@ Westchester	7:30 p.m
	New Jersey	8 p.m.
7/15	Reading	4 p.m.

PRESIDENT - SAL AMATO samato@premiersoccergroup.com HEAD COACH - JOHN NEWMAN john@cjspartans.com ASST. COACH - JOHN SAUNDERS johns@cjspartans.com OPERATIONS - ANTHONY NIXON

anthonynixon@cjspartans.com

Year	League	W-L-T	Pts.	РО
2011	PDL	4-8-4	16	-
2010	PDL	7-5-3	27	

Contact Information: 163 E. Main St #308 Little Falls, NJ 07424 www.cjspartans.com P:(973)389-0878 F:(973)389-8119 Twitter: cjspartans10

Stadium: Ben Cohen Field Rider University 2083 Lawrenceville Road Lawrenceville, N.J. 08648 P: (609)895-5778 Surface: Turf Dimensions: 120x80





Head Coach David Kelly

PRESIDENT/OWNER - STEVE COXON (203)691.5294, Stephen.Coxon@cfcazul.com GENERAL MANAGER - ROBIN SCHUPPERT (203)691.5294, Robin.Schuppert@cfcazul.com

2012 SCHEDULE

5/5	Boston	7:30 p.n
5/13	@ Seacoast	7 p.m.
5/19	@ Portland	6 p.m.
5/25	Boston	7:30 p.n
5/26	Vermont	7:30 p.n
6/2	Portland	7:30 p.n
6/6	@ Boston	7 p.m.
6/8	@ Western Mass	7:30 p.n
6/9	Worcester	7:30 p.n
6/16	Western Mass	7:30 p.n
	Ottawa	7:30 p.n
	@ Worcester	7 p.m.
6/30	Seacoast	7:30 p.n
7/6	@ Western Mass	7:30 p.n
7/13		7 p.m.
7/14	@ Vermont	7 p.m.

INAUGURAL SEASON

info@cfcazul.com
P:(203)691.5294
F:(203)691.5294
F:acebook: www.facebook.com/CFCAZUL
Twitter: @CFCAzul
Stadium:
Reese Stadium,
Veterans Memorial Stadium
75 Central Avenue,
New Haven, CT 06515 (Reese)
200 Mill Street – New Britain,
CT 06051 (Veterans)
Surface: Turf (Reese) Grass (Veterans)
Dimensions:120 x 77 (Reese)

120 x 72 (Veterans)

1018 Sherman Ave Hamden, CT 06518

Contact Information:

www.cfcazul.com



CHICAGO FIRE





Head Coach Mark Spooner

(708)496-6647 • mspooner@chicago-fire.com MEDIA RELATIONS - JEFF CRANDALL jcrandall@chicago-fire.com

PRESIDENT - JOHN DORN HEAD COACH - MARK SPOONER

2012 SCHEDULE

5/23	River City	TBD
5/30	Chi. Inferno	TBD
6/1	Hamilton	TBD
6/3	Toronto	TBD
6/8	@ London	7:30 p.m.
6/9	@ Michigan	7:30 p.m.
6/12	@ Cincinnati	7 p.m.
6/14	@ River City	7 p.m.
6/19	@ Chi. Inferno	8 p.m.
6/26	Michigan	TBD
7/1	Michigan	TBD
7/4	@ Hamilton	7 p.m.
7/5	@ Toronto	2 p.m.
7/8	London	TBD
7/12	Cincinnati	TBD
7/15	@ Chi. Inferno	5 p.m.

Year	League	W-L-T	Pts.	PO
2011	PDL	11-3-2	35	Cnf. Semi
2010	PDL	9-5-2	29	
2009	PDL	10-1-5	35	Final
2008	PDL	8-2-6	30	1st Rnd.
2007	PDL	8-4-4	28	Cnf. Fnl.
2006	PDL	14-2-0	42	Cnf. Fnl.
2001-05	PDL	72-10-8	-	

Contact Information:
Chicago Fire Premier
7000 S. Harlem Ave
Bridgeview, IL. 60455
www.chicago-fire.com/development/
fire-premier
mspooner@chicago-fire.com
P: (708) 496-6647
F: (708) 496-6064
Facebook: www.facebook.com/
chicagofire
Twitter: @ChiFirePremier

Stadium: Toyota Park Turf Field 7000 South Harlem Avenue Bridgeview, IL 60455 Surface: Turf



CHICAGO INFERNO





Head Coach Branko Savic

2012 SCHEDULE

5/19	@ Michigan	7:30 p.r
5/20	@ Hamilton	7 p.m.
5/25	River City	8 p.m.
5/30	@ Chi. Fire	TBD
6/1	Toronto	8 p.m.
6/3	Hamilton	5 p.m.
6/7	@ River City	7 p.m.
6/9	@ Cincinnati	7 p.m.
6/12	Michigan	8 p.m.
6/19	Chi. Fire	8 p.m.
6/22	@ London	7:30 p.r
6/24	@ Toronto	5 p.m.
7/3	@ River City	7 p.m.
7/10	London	8 p.m.
7/13	Cincinnati	8 p.m.
7/15	Chi. Fire	5 p.m.

PRESIDENT - TODD SHORT

(312)380-6565, todd@infernosc.com

TEAM MANAGER/HEAD COACH - BRANKO SAVIC

(312)380-6566, bsavic@infernosc.com

OPERATIONS MANAGER - JASON AYTO

(312)380-6567, jayto@infernosc.com

INAUGURAL SEASON

Contact Information: 1021 West Adams Street Suite 104

Chicago, IL 60607

www.infernosc.com todd@infernosc.com P:(312) 834-9000

F:(312) 834-9001 Facebook: www.facebook.com/

infernosoccer Twitter: @infernosoccer

Stadium:

Wheaton College 501 College Avenue Wheaton, IL 60187 Surface: Turf Dimensions: 120 x 75



CINCINNATI KINGS





Head Coach Roby Stahl

GENERAL MANAGER - JT ROBERTS

(513)200-6228, gm@kingssa.com

HEAD COACH - ROBY STAHL

(513)315-5711, roby@kingssa.com OWNER - YACOUB A. SIDYA

(859)442-5800, yacoub@kingssa.com

DIRECTOR OF SOCCER OPS - JEREMY ROBERTSON

(859)835-6312, socoperations@kingssa.com

ASSISTANT MANAGER - CHRISTY SIEKMAN

(859)496-0965, Christy@kingssa.com

ACCOUNTING - CHRISTINE MEFFORD

(859)442-5800, accounting@kingssa.com

2012 SCHEDULE

5/17	@ River City	7 p.m.
5/30	River City	7 p.m.
6/1	Michigan	7 p.m.
6/9	Chi. Infernto	7 p.m.
6/11	London	7 p.m.
6/12	Chi. Fire	7 p.m.
6/15	@ Hamilton	7 p.m.
6/16	@ Toronto	4 p.m.
6/17	@ London	2 p.m.
6/19	Hamilton	7 p.m.
6/21	@ Michigan	7:30 p.m.
6/26	River City	7 p.m.
6/30	Toronto	2 p.m.
7/7	@ Michigan	7:30 p.m.
7/12	@ Chi. Fire	TBD
7/13	@ Chi. Inferno	8 p.m.

Year	League	W-L-T	Pts.	PO
2011	PDL	2-7-7	13	1
2010	PDL	6-6-4	22	
2009	PDL	4-9-3	15	
2008	PDL	3-10-3	12	
2007	USL-2	4-11-5	17	
2006	USL-2	9-8-3	30	Semi.
2005	USL-2	7-8-5	26	

Contact Information: 1018 Town Drive Wilder, KY 41076

www.kingssasoccer.com P: (859)442-5800 F: (859)442-9003

gm@kingssa.com Facebook: www.facebook.com/ kingssocceracademy Twitter: @Kings_Soccer

Stadium:

Northern Kentucky University 1000 Nunn Drive Highland Heights KY, 41076 Phone: 859-442-5800 Capacity: 2,500

Surface: Turf Dimensions : 120 x 80



DES MOINES MENACE





Head Coach Laurie Calloway

2012 SCHEDULE

5/19 5/26 6/1 6/2 6/9 6/14 6/22 6/23 6/30	Real Colorado Real Colorado @ Springfield St. Louis Kansas City @ St. Louis @ Winnipeg @ Winnipeg @ Winnipeg @ Thunder Bay @ Thunder Bay Springfield @ Thunder Bay	8:30 p.m 8:30 p.m 8 p.m. 8:30 p.m 6 p.m. 8 p.m. 8:30 p.m 8:30 p.m 7:30 p.m 7:30 p.m
7/6	Thunder Bay	8:30 p.m
7/7	Thunder Bay	8:30 p.m
7/15	@ St. Louis	6 p.m.

GENERAL MANAGER - TODD MEINERS

(515) 457-6366, tcm@MenaceSoccer.com

HEAD COACH - LAURIE CALLOWAY

(515) 457-6301, Ijc@MenaceSoccer.com

ASSISTANT COACH - NEATHAN GIBSON

(515) 457-6364, nwg@MenaceSoccer.com

GOALKEEPING COACH - KEVIN SCHALK,

(515) 707-4263, kxs@MenaceSoccer.com

DIRECTOR OF OPERATIONS - ADAM SMALL

(515) 457-6365, ajs@MenaceSoccer.com

DIRECTOR OF ACADEMY - ABBY JOHNSON

(515) 457-6034, abs@MenaceSoccer.com

TICKET SALES REPRESENTATIVE - SARA DANILSON

(515) 457-6163, ssd@MenaceSoccer.com

Year	League	W-L-T	Pts.	PO
2011	PDL	12-4-0	36	Cnf. Semi
2010	PDL	6-3-7	25	
2009	PDL	11-1-4	37	Cnf. Fnl.
2008	PDL	7-4-5	26	
2007	PDL	8-7-1	25	
2006	PDL	10-4-2	32	Cnf. Semi.
2005	PDL	12-3-1	37	Champs
1994-04	PDL	117-77-6		

6400 Westown Parkway
West Des Moines, IA 50266
www.MenaceSoccer.com
P;(515) 226-9890
F;(515) 457-0171
Facebook: www.facebook.com/DMmenace
Twitter: @MenaceSoccer

Stadium: Valley Stadium 4440 Mills Civic Parkway West Des Moines, IA 50265 Phone: 515-633-5000 Capacity: 10,000 Surface: Turf Dimensions: 120 X 72

Contact Information:



EL PASO PATRIOTS





Head Coach TBD

2012 SCHEDULE

5/5	@ West Texas	8:30 p.m.
5/12	Austin	10 p.m.
5/18	@ Laredo	9:15 p.m.
5/19	@ Austin	8:30 p.m.
5/25	West Texas	10 p.m.
5/26	New Orleans	10 p.m.
5/31	Texas	10 p.m.
6/9	West Texas	10 p.m.
6/15	@ Laredo	9:15 p.m.
6/16	@ Austin	8:30 p.m.
6/22	@ New Orleans	8 p.m.
6/23	@ Texas	8:30 p.m.
7/4	@ West Texas	9 p.m.
7/8	Austin	10 p.m.
7/13	Texas	10 p.m.
7/14	Laredo	10 p.m.

PRESIDENT/OWNER - ENRIQUE CERVANTES
VICE PRESIDENT - DIANA CERVANTES
(915)771-6620 dicervantes@hotmail.com
MEDIA RELATIONS - DUKE KEITH
(915)630-8852 duke.r.keith@gmail.com

Year	League	W-L-T	Points	PO
2011	PDL	10-3-3	33	Cnf. Semi.
2010	PDL	6-6-4	19	
2009	PDL	8-6-2	26	
2008	PDL	8-5-3	27	
2007	PDL	8-6-2	26	Cnf. Semi.
2006	PDL	7-7-2	23	
2005	PDL	11-3-2	35	Final
89-04	USL	157-175-16		

Contact Information: 6941 Industrial Blvd. El Paso, TX 79915 www.elpasopatriots.com dicervantes@hotmail.com P:(915) 771-6620 F:(915) 778-8802 Facebook: facebook.com/ chivaselpaso Twitter: ElPasoPatriots

Stadium: Patriots Stadium 6941 Industrial El Paso, Texas, 79915 P: (915)771-6620 Capacity: 2,300 Surface: Grass Dimensions: 110 x 68



FC JAX DESTROYERS





Head Coach Aidan Davison

GENERAL MANAGER - JENNIFER KAMMERER

kammerer227@hotmail.com

CHAIRMAN - GONZALO TRONCOSO CO-CHAIRMAN - GARY MCKINLEY HEAD COACH - AIDAN DAVISON

2012 SCHEDULE

.m.
0 p.r
0 p.r
0 p.r
0 p.r
.m.
0 p.r
0 p.r
.m.
.m.
.m.
0 p.r
.m.

Year	League	W-L-T	Pts.	РО
2011	PDL	3-9-4	13	1

Contact Information: 4600 Touchton Road East Suite 1150

Jacksonville, FL 32246 www.jaxdestroyers.com

executivedirector@jaxdestroyers.com P: (904)565-2681

F: (904)680-1289

Facebook: www.facebook.com/ JaxDestroyers Twitter: @JAXDestroyers

Stadium:

Jacksonville University Soccer Stadium 2800 University Boulevard North, Jacksonville, FL, 32211 Surface: Bermuda Grass Dimensions: 72 X 112



Ft. Lauderdale

7/15 Orlando City

FC TUCSON

7 p.m.





Head Coach Rick Schantz

TECHNICAL DIRECTOR - JONATHAN PEARLMAN

(520)440-3855 jonathan@fctucson.com

CHIEF BUSINESS OFFICER - CHRIS KEENEY

(832)457-4845, chris@fctucson.com

MANAGING PARTNER - GREG FOSTER

(520)270-7650, greg@fctucson.com

TEAM ADMINISTRATOR - BRYAN MURRAY

(417)827.6975, bryan@fctucson.com

MEDIA RELATIONS MANAGER - H. JOSE BOSCH

(540)435.6097, jbosch@fctucson.com

GAME OPERATIONS - LIAM O'CONNELL

(413)461-6307, liam@fctucson.com

2012 SCHEDULE

40
10 p.m.
8 p.m.
10:30 p.n
10 p.m.
8 p.m.

INAUGURAL SEASON

Contact Information: 3661 N. Campbell Avenue Suite 343, Tucson, Arizona www.fctucson.com info@fctucson.com P:(520) 334.1115

Facebook: www.facebook.com/ FCTUCSON Twitter: @FC_Tucson

Stadium:

Kino Sports Complex 2500 East Ajo Way, Tucson, Arizona 85713 Surface: Grass Dimensions: 112 x 75



FOREST CITY LONDON





Head Coach Martin Painter

GENERAL MANAGER - MELINDA MAIKA (519)200-7120, Melinda@fclondon.ca

PRESIDENT - IAN CAMPBELL (310)947-6164, icampbell@fclondon.ca

MEDIA RELATIONS - JOE FARINA

(519)671-5929, jfarina@fclondon.ca

2012 SCHEDULE

5/20	@ Toronto	4 p.m.
5/25	Toronto	7:30 p.m
5/30	@ Hamilton	8 p.m.
6/8	Chi. Fire	7:30 p.m
6/11	@ Cincinnati	7 p.m.
6/12	@ River City	7 p.m.
6/15	@ Michigan	7:30 p.m
6/17	Cincinnati	2 p.m.
6/22	Chi. Inferno	7:30 p.m
6/26	Hamiton	7:30 p.m
6/29	Michigan	7:30 p.m
7/1	@ Hamilton	7 p.m.
7/6	River City	7:30 p.m
7/8	@ Chi. Fire	TBD
7/10	@ Chi. Inferno	8 p.m.
7/13	Toronto	7:30 p.m

Year	League	W-L-T	Points	PO
2011	PDL	9-5-2	29	1st Round
2010	PDL	10-1-5	35	Cnf. Semi.
2009	PDL	8-3-5	29	Div. Semi.

Contact Information: 515 Richmond Street PO BOX 11 London, ON N6A4V3 www.fclondon.ca info@fclondon.ca P: (619)200-7120 F: (619)645-0781 Facebook: www.facebook.com/fclondon Twitter: @fclondon

Stadium: German-Canadian Club 1 Cove Road London, Ontario, N6A 4V3 Capacity: 1,000 Surface: Grass Dimensions: 105 x 65



FRASER VALLEY MARINERS





Head Coach lan Knight

PRESIDENT - BRAD NICHOLL (604)614-1090, president@abbotsfordsoccer.com HEAD COACH - IAN KNIGHT

headcoach@abbotsfordsoccer.com

2012 SCHEDULE

5/11	@ Timbers U-23s	10 p.m.
5/12	@ Kitsap	10 p.m.
5/16	Whitecaps U-23	9:30 p.m.
5/19	Washington	9 p.m.
5/20	North Sound	6 p.m.
5/23	@ Whitecaps U-23	10:30 p.n
	Sounders U23	5 p.m.
6/2	@ Victoria	10 p.m.
6/3		7 p.m.
	@ North Sound	10:30 p.n
	@ Washington	8 p.m.
6/17	Kitsap	5 p.m.

5 p.m.

5 p.m

10:30 p.m

Year	League	W-L-T	Points	PO
2011	PDL	6-7-3	21	-
2010	PDL	10-1-5	35	Cnf. Semi.
2009	PDL	8-3-5	29	Div. Semi.

Contact Information: 31897 Glenwood Avenue Abbotsford, B.C., V2T 1E4 P: (604)859-3033 F: (604)756-0567 www.abbotsfordsoccer.com Twitter: @mfmarinersfc

Stadium: Bateman Park 34665 Bateman Road Abbotsford, B.C., 2T6 5Z5 Capacity: 1,200 Surface: Grass Dimensions: 120 x 75

Timbers U-23s

@ Sounders U23

@ Whitecaps U-23

Victoria



FREDERICKSBURG HOTSPUR





Head Coach Carl Grav

2012 SCHEDULE

5:30 p.m.

5:30 p.m.

5:30 p.m.

7 p.m.

4 p.m.

2 p.m

6 p.m.

TBD 6 p.m.

6 p.m. 7 p.m.

5 p.m

7 p.m. 5:30 p.m.

3:30 p.m.

@ No. Virginia

Virginia Beach

5/26

5/27

6/1

6/3 Nashville

6/9 Carolina 6/12 West Virginia

6/29

6/30

7/8

@ Carolina @ Palmetto FC Palmetto FC

6/16 @ Virginia Beach 6/17 No. Virginia 6/22 Real Maryland

@ Southern WV

@ West Virginia Southern WV

@ Real Maryland

@ Nashville

GENERAL MANAGER - PETE CINALLI

Fasagm@fasasoccer.org

OPERATIONS MANAGER - CHUCK PERRIN

cperrin@fasasoccer.org

DIRECTOR OF MEDIA & PUBLIC RELATIONS - MARK BUSHMAN

soccertalk@hotmail.com

OFFICE MANAGER - JULIE MCKEEN

fasaofficemanager@yahoo.com

Year	League	W-L-T	Points	PO
2011	PDL	2-11-3	9	

Contact Information: 3411 Shannon Park Drive Suite 102

Fredericksburg, VA 22408 www.fasasoccer.org fasaofficemanager@yahoo.com

P: (540)368-5425 F: (866)239-7608

Facebook: http://www.facebook. com/pages/Fredericksburghotspur/226028477412343?v=info

Twitter: @fasasoccer

Stadium:

Battleground Soccer Stadium Hanover Street, Fredericksburg, VA 22401

P: 540-368-5425 Capacity: 850 Surface: Bermuda grass

Surface: Bermuda grass Dimensions: 120 x 74



FRESNO FUEGO





Head Coach Scott Alcorn

GENERAL MANAGER - JEREMY SCHULTZ

(559)324-9422 • jschultz@fresnogrizzlies.com

DIR. OF CORPORATE SALES - FABRICIO CODECEIRA

(559)320-2543 • fcodeceira@fresnogrizzlies.com

HEAD COACH - SCOTT ALCORN

(559)281-77802 • pamscott@pacbell.net

2012 SCHEDULE

4/22	LA Misioneros	8 p.m.
4/29	@ LA Misioneros	7 p.m.
5/5	Tucson	10 p.m.
5/11	@ Orange County	8 p.m.
5/18	Orange County	10 p.m.
5/24	@ Ogden	8 p.m.
5/26	@ BYU	10 p.m.
5/31	Ventura County	10 p.m.
6/2	@ Tucson	10 p.m.
6/9	@ So. California	10 p.m.
6/15	Pali	10 p.m.
6/28	BYU	10 p.m.
6/30	Ogden	10 p.m.
7/4	@ Ventura County	4 p.m.
7/7	@ Pali	10 p.m.
7/14	So. California	10 p.m.

Year	League	W-L-T	Points	PO
2011	PDL	13-0-3	42	Cnf. Fnl.
2010	PDL	8-4-4	28	
2009	PDL	6-6-4	22	
2008	PDL	9-5-2	29	Cnf. Semi.
2007	PDL	10-4-2	32	Semi.
2006	PDL	7-7-2	23	
2005	PDL	10-5-1	31	Cnf. Semi.
2003-04	PDL	25-9-2		

Contact Information:
1800 Tulare Street
Fresno, CA 93721
www.fresnofuego.com
P: (559)320-2520
F: (559)364-0795
Facebook: www.facebook.com/profile.php?id=100000197510097
Twitter: @FresnoFuegoFC

Stadium: Chukchansi Park 1800 Tulare Street Fresno, CA 93721 Phone: 559-320-4487 Capacity: 12,500 Surface: Grass Dimensions: 110 x 70



FT. LAUDERDALE SCHULZ ACADEMY





Head Coach Josef Schulz

HEAD COACH - JOSEF SCHULZ

Jschulz575@aol.com

2012 SCHEDULE

5/4	@ Orlando City	7 p.m.
5/11	@ Orlando City	7 p.m.
5/13	@ VSI Tampa	6 p.m.
5/29	@ Ocala	7 p.m.
6/1	@ Panama City Beach	8 p.m.
6/3	@ Mississippi	8:30 p
6/6	@ Bradenton	5 p.m.
6/10	Orlando City	7 p.m.
6/17	Bradenton	7 p.m.
6/22		7 p.m.
6/24	Panama City Beach	7 p.m.
7/1	Ocala	7 p.m.
7/4	FC Jax	6 p.m.
7/6	Mississippi	7 p.m.
7/13	@ FC Jax	7 p.m.
7/15	VSI Tampa	7 p.m.

Year	League	W-L-T	Points	PO
2011	PDL	2-11-3	9	
2010	PDL	0-12-2	2	

Contact Information: 10707 San Bernardino Way Boca Raton, FL 33428 www.schulzacademy.com P: (561)479-2637 F: (561)479-4754

Stadium: Central Broward Regional Park Stadium 3700 NW 11th Place Lauderhill, FL 33111 P:(954) 321-1170 Capacity: 6,000 Grass: 120 x 75



GPS PORTLAND PHOENIX





Head Coach Alistair Bain

2012 SCHEDULE

5/12	Vermont	6 p.m.
5/19	CFC Azul	6 p.m.
6/2	@ CFC Azul	7:30 p.r
6/3	Worcester	6 p.m.
6/6	Seacoast	7:30 p.r
6/9	Ottawa	6 p.m.
6/15	@ Western Mass	7:30 p.r
6/17	Seacoast	6 p.m.
6/20	@ Vermont	7 p.m.
6/23	@ Boston	7 p.m.
6/24	Western Mass	3 p.m.
6/27	@ Worcester	7 p.m.
7/7	@ Vermont	7 p.m.
7/8	@ Ottawa	3 p.m.
7/12	@ Seacoast	7 p.m.
7/14	Boston	6 p.m.

OPERATIONS MANAGER - BRITNEY DUPEE
(207) 878-5780, britney @main epremiers occer.com.

Year	League	W-L-T	Points	PO
2011	PDL	8-3-5	29	1st Rnd.

Contact Information: GPS Portland Phoenix Portland Sports Complex, 512 Warren Ave, Portland, ME, 04103 www.mainepremiersoccer.com britney@mainepremiersoccer.com P: (207)878-5780 F: (207)878-5778 Facebook: www.facebook.com/ MPSPortlandPhoenix

Stadium: Memorial Stadium 267 Ocean Avenue Portland, Maine 4101 Surface: Turf Dimensions: 120 x 75



HAMILTON FC RAGE





Head Coach Brett Mosen

REGISTRAR/OPERATIONS - KAREN MCCONNELL

P: (905) 510-0317, F: 905-847-0655, info@hamiltonfc.com

2012 SCHEDULE

5/20	Chi. Inferno	7 p.m.
5/23	@ Toronto	11 a.m.
5/26	@ Michigan	noon
5/30	London	8 p.m.
6/1	@ Chi. Fire	TBD
6/3	@ Chi. Inferno	5 p.m.
6/11	Toronto	8 p.m.
6/15	Cincinnati	7 p.m.
6/19	@ Cincinnato	7 p.m.
6/21	@ River City	7 p.m.
6/26	@ London	7:30 p.
7/1	London	7 p.m.
7/4	Chi. Fire	7 p.m.
7/8	River City	7 p.m.
7/11	Michigan	7 p.m.
7/15	@ Toronto	4 p.m.

Year	League	W-L-T	Points	PO
2011	PDL	5-8-3	18	

Hamilton FC Rage 1185 Stonechurch Road East Hamilton, Ontario, Canada L8W 2C6 www.hamiltonfc.com info@hamiltonfc.com F: (905)388-5090 F: (905)388-0711 Facebook: www.facebook.com/ OfficialHamiltonFC

Contact Information:

Stadium: Ron Joyce Stadium McMaster University 1280 Main Street West Hamilton, Ontario L8S 4L8 Surface: Turf Dimensions: 110 x 72

Twitter: Hamiltonfc_USL



IMG BRADENTON ACADEMICS





Head Coach Scott Dean

GENERAL MANAGER - MATTHEW BAEHR (941)752-2677, Matthew.Baehr@imgworld.com **OPERATIONS - DION DANIELS** (941)752-2674, Dion.Daniels@imgworld.com

2012 SCHEDULE

_		
5/10	VSI Tampa	5 p.m.
5/13 5/16		5 p.m. 5 p.m.
5/20		5 p.m.
5/24 5/27		5 p.m. 7 p.m.
5/31	,	5 p.m.
6/6 6/8	Ft. Lauderdale Panama City Beach	5 p.m. 5 p.m.
6/10	@ FC Jax	4:30 p.m.
6/14 6/17	@ Ocala @ Ft. Lauderdale	7 p.m. 7 p.m.
6/22	@ Ft. Lauderdale	7 p.m.
7/7 7/10	@ VSI Tampa @ Orlando city	7 p.m. 7 p.m.
7/12	@ Mississippi	8:30 p.m.

Year	League	W-L-T	Points	PO
2011	PDL	8-6-2	26	
2010	PDL	5-5-4	19	
2009	PDL	9-2-5	32	Semi.
2008	PDL	10-2-4	34	Cnf. Semi.
2007	PDL	8-4-4	24	
2006	PDL	11-4-1	34	Cnf. Semi.
2005	PDL	8-8-0	24	
1998-04	PDL	61-52-6		

Contact Information: 5500 34th Street West Bradenton, FL 34210 www.imgacademies.com Matthew.Baehr@imgworld.com P:(941) 752-2677 F:(941) 752-2544 Twitter: @IMGAcademies

Stadium: IMG Soccer Academy 5964 47th St. West Bradenton, FL 34210 P: (941)752-2677 Capacity: 1,500 Surface: Grass Dimensions: 120 x 80



JERSEY EXPRESS





Head Coach George Vichniakov

GENERAL MANAGER - GALI MAIMON

P: (917)907-4092, F: (718)451-1915 gali@jerseyexpresssoccer.org or galim1@prodigy.net

2012 SCHEDULE

5/19	@ Westchester	7:30 p.
5/23	Ocean City	8 p.m.
5/26	@ Bermuda	6 p.m.
5/30	Baltimore	8 p.m.
6/3	@ Ocean City	7 p.m.
6/6	@ Central Jersey	8 p.m.
6/9	Bermuda	7 p.m.
6/13	Westchester	8 p.m.
6/17	@ Reading	4 p.m.
6/20	Long Island	8 p.m.
6/23	@ Brooklyn	6 p.m.
6/27	New Jersey	8 p.m.
7/4	@ Baltimore	1 p.m.

8 p.m.

7:30 p.m

Year	League	W-L-T	Points	PO
2011	PDL	11-2-3	36	Cnf. Fnl.
2010	PDL	10-3-3	33	Cnf. Semi.
2009	PDL	6-8-2	20	
2008	PDL	8-2-6	30	Cnf. Semi.

Contact Information:
100 Mountain Avenue
Suite 303
Springfield, NJ 07081
www.jerseyexpresssoccer.org
gali@irseyexpressoccer.org or
galim1@prodigy.net
P: (917)907-4092
F: (718)451-1915

Stadium: New Jersey Institute of Technology (JIIT) 80 Look Street, Newark NJ, 07103 P: 973-596-5730 Capacity: 2,000 Surface: Turf Dimensions: 110 x 70



Reading

7/14 @ Long Island

KANSAS CITY BRASS





Head Coach Lincoln Roblee

PRESIDENT - EMILIO JOHN

(913)488-3331, info@kc-brass.com

VICE PRESIDENT & GENERAL MANAGER - ALAN BLINZLER

(913)488-3331, info@kc-brass.com

GAME DAY OPERATIONS - KELLY BLINZLER

(913)488-3331, info@kc-brass.com

MEDIA RELATIONS - ROBERT WHITMAN

(913)687-1014, rwsoccer@myexcel.com

2012 SCHEDULE

5/19	@ Des Moines	8:30 p.m.
5/25	@ Springfield	8 p.m.
6/9	@ Des Moines	8:30 p.m.
6/11	Winnipeg	8 p.m.
6/12	Winnipeg	8 p.m.
6/19	Springfield	8 p.m.
6/23	@ St. Louis	6 p.m.
6/26	Springfield	8 p.m.
6/29	@ Colorado	9 p.m.
6/30	@ Colorado	9 p.m.
7/3	St. Louis	8 p.m.
7/6	Colorado	8 p.m.
7/7	Colorado	8 p.m.
7/10	St. Louis	8 p.m.
7/13	@ Thunder Bay	7:30 p.m.
7/14	@ Thunder Bay	7:30 p.m.

Year	League	W-L-T	Pts.	PO
2011	PDL	4-8-4	16	
2010	PDL	1-12-3	6	
2009	PDL	4-9-5	15	
2008	PDL	6-9-1	19	
2007	PDL	8-3-5	29	
2006	PDL	8-4-4	28	
2005	PDL	8-8-0	24	
1998-04	PDL	39-79-4		

Contact Information:
P.O. Box 25761
Overland Park, KS 66225-5761
www.kc-brass.com
p: (913)488-3331
F: (913)481-9607
Facebook: www.facebook.com/#!/
groups/2204494565/
Twitter: @kcbrasspdl
Stadium:

Overland Park Soccer Complex 13700 Switzer Rd Overland Park, KS 66221



KITSAP PUMAS





Head Coach James Ritchie

OWNER - ROBIN WAITE

(360)377-2332, robinw@kitsapsoccerclub.com

OFFICE MANAGER - VICKI WILLIAMS

(206)979-8768, vickiw@kitsapsoccerclub.com

HEAD COACH - JAMES RITCHIE

(360)286-8126, jamesr@kitsapsoccerclub.com

ASST COACH - DUSTYN BRIM

(831)234-1885, dustynb@kitsapsoccerclub.com

ASST COACH - JUSTIN STODDARD

(360)265-7870, justins@kitsapsoccerclub.com

2012 SCHEDULE

5/4	@ Whitecaps U-23	10
/12	Fraser Valley	10
5/19	Sounders U23	10
/24	@ Timbers U-23s	2 [
/27	@ Victoria	7 p
5/30	@ Washington	10
6/3	@ North Sound	6 p
6/9	Timbers U-23s	10

6/9 Timbers U-23s 6/15 @ Sounders U2 6/17 @ Fraser Valley 6/22 Whitecaps U-23

6/24 Victoria 6/29 Washington 7/1 North Sound

7/6 Sounders U23 7/8 @ Timbers U-23s

10.20
10:30 p.m.
10 p.m.
10 p.m.
2 p.m.
7 p.m.
10 p.m.
6 p.m.
10 p.m.
10:30 p.m.

10:30 p.m. 7 p.m. 10:30 p.m. 6 p.m.

6 p.m. 10:30 p.m. 9 p.m.

Year	League	W-L-T	Points	PO
2011	PDL	12-1-3	35	Champs.
2010	PDL	12-2-2	38	Cnf. Fnl.
2009	PDL	12-1-3	39	Cnf. Fnl.

Contact Information: 4020 Wheaton Way, Suite P Bremerton, WA 98310 www.kitsappumas.com

www.kitsappumas.com info@kitsapsoccerclub.com P: (360)377-6008 F: (360)377-2967

Facebook: www.facebook.com/pages/ Kitsap-Pumas-SC/63471462426 Twitter: @KitsapPumas

Stadium: Bremerton Memorial Stadium 1500 13th Street Bremerton, WA 98337 Capacity: 4,200 Surface: Grass Dimensions: 115 x 67



LA MISIONEROS FC

(310)491-8419





Head Coach Brent Whitfield

GENERAL MANAGER - CARLOS BARRAGAN (310)421-6989, theangelesconfrontation@gmail.com RECEPTIONIST - JANETTE ABELLANEDA (323)564-2248 GAME DAY OPERATIONS - FREDDY ABELLANEDA

2012 SCHEDULE

4/22	@ Fresno	8 p.m.
4/29	Fresno	7 p.m.
5/5	@ Ventura County	10 p.m.
5/6	Orange County	9 p.m.
5/10	Tucson	10 p.m.
5/13	Ventura County	9 p.m.
5/24	@ BYU	10 p.m.
5/26	@ Ogden	8 p.m.
6/3	@ Orange County	8 p.m.
6/6	Pali	9 p.m.
6/14	@ Tucson	10:30 p.i
6/20	@ So. California	10 p.m.
6/24	So. California	9 p.m.
6/28	Ogden	9 p.m.
6/30	BYU	9 p.m.
7/15	@ Pali	9 p.m.

Year	League	W-L-T	Points	PO
2011	PDL	1-13-2	5	
2010	PDL	5-8-3	18	
2009	PDL	9-3-4	31	Div. Semi.
2008	PDL	6-6-4	22	
2007	PDL	6-5-5	23	

Contact Information: 3233 Tweedy Blvd. South Gate, CA 90280 lamisionerosfc.com freddyavl@aol.com P;(323)664-2248 Facebook: www.facebook.com/ LosangelesMisionerosfc Twitter: @lamisionerosfc

Stadium: 4410 McKinley Ave. Los Angeles, CA 90011 Surface: 110x74 Dimensions: 110x74



LAREDO HEAT





Head Coach Fernando Hernandez

GENERAL MANAGER - J.J. VELA

(956) 723 - 4700, jjvela@laredoheatsc.com

WEBMASTER - VANESSA GUAJARDO

(956) 723 – 4700, vanessa@laredoheatsc.com

GAME DAY OPERATIONS - FELIPE MENDOZA

(956) 723 - 4700, fmendoza@laredoheatsc.com

2012 SCHEDULE

5/12	@ Texas	8:30 p.r
5/18	El Paso	9:15 p.r
5/26	@ Texas	8:30 p.r
6/7	@ West Texas	9 p.m.
6/9	@ Austin	8:30 p.r
6/13	Texas	9:15 p.r
6/15	El Paso	9:15 p.r
6/19	Austin	9:15 p.r
	@ Austin	8:30 p.r
	@ New Orleans	8 p.m.
	Austin	9:15 p.r
6/28	West Texas	9:15 p.r
7/4	New Orleans	9:15 p.r
	New Orelans	9:15 p.r
7/12	@ West Texas	9 p.m.

Year	League	W-L-T	Points	PO
2011	PDL	11-3-2	35	Final
2010	PDL	9-5-2	29	Cnf. Semi.
2009	PDL	7-1-8	29	Cnf. Fnl.
2008	PDL	8-4-4	28	Final
2007	PDL	10-2-4	34	Champs
2006	PDL	14-2-0	42	Final
2005	PDL	9-7-0	27	
2004	PDL	2-5-1	7	

7220-A Bob Bullock Loop, Suite 3A Laredo, TX 78041 www.laredoheatsc.com iivela@laredoheatsc.com P: (956)723-4700 F: (956)723-7663 Facebook: www.facebook.com/ laredoheatsc Twitter: @LaredoHeatSC Texas A&M International University Soccer Complex 5201 University Boulevard Laredo, TX 78041 P: (956)723-4700

Contact Information:

Capacity: 2,500 Surface: Grass Dimensions: 116 x 78



ONG ISLAND OUGH RIDERS





Head Coach Paul Roderick

2012 SCHEDULE

5/9	@ New Jersey	7:30 p.m.
5/19	Reading	7 p.m.
5/23	Baltimore	7:30 p.m.
5/26	@ Westchester	7:30 p.m.
6/2	@ Central Jersey	7 p.m.
6/7	Bermuda	7:30 p.m.
6/9	Westchester	7:30 p.m.
6/13	@ Brooklyn	8 p.m.
6/20	@ Jersey	8 p.m.
6/24	@ Reading	4 p.m.
6/27	Ocean City	7:30 p.m.
6/30	Central Jersey	7:30 p.m.
7/5	@ Bermuda	6 p.m.
7/11	Brooklyn	8 p.m.
7/14	Jersey	7:30 p.m.
7/15	@ Baltimore	5:30 p.m.

PRESIDENT - PETER ZARATIN

(516) 622-3900 ext 20, pzaratin@globallsportscenters.com VICE PRESIDENT - FLAVIO FERRI

(516) 622-3900 ext 15, fferri@liroughriders.com

FACILITY DIRECTOR - MEGHAN FREY

(516) 622-3900 ext 18, mfrey@globallsportscenters.com

DIR. OF MEDIA & TICKET SALES - PATRICIA ARICO-FASCE

(516) 622-3900 ext 14, paricofasce@liroughriders.com

JRR ADMINISTRATOR - BRITTANY ROSS

(516) 622-3900 ext 19, bross@liroughriders.com

TECHNICAL DIRECTOR - SHAUN HIGGINS

(516) 622-3900 ext 13, shiggins@liroughriders.com

CAMP DIRECTOR - YANIS BEN HAMIDA

(516) 622-3900 ext 17, ybenhamida@liroughriders.com

Year	League	W-L-T	Points	PO
2011	PDL	12-1-3	39	Semi.
2010	PDL	8-4-4	28	
2009	PDL	12-2-2	28	Cnf. Semi.
2008	PDL	8-4-4	28	
2007	PDL	7-6-3	23	
2006	PDL	3-12-5	14	
2005	PDL	7-13-0	21	
04.04	1191-1/1191-2	150.02.12		

Contact Information: 1425 Old Country Road • Building A Plainview, NY 11803 www.liroughriders.com info@liroughriders.com P: (516)622-3900 F: (516)622-3901 Facebook: www.facebook.com/

LIRoughRidersSoccer Twitter: @LIRoughRiders

Cy Donnelly Stadium Saint Anthony's High School 275 Wolf Hill Road South Huntington, N.Y., 11747-1394 P: (516)903-3552 Capacity: 2,500 Dimensions - 120 x 70



MICHIGAN BUCKS





Head Coach Gary Parsons

CHAIRMAN/ CEO - DAN DUGGAN (216)533-0757, fqap@aol.com

DIRECTOR OF OPERATIONS - SHERWIN CONNELL

(917)325-9345, sconnell@buckssoccer.com

DIRECTOR OF COACHING - GARY PARSONS

(248)563-6691, parsons@oakland.edu

2012 SCHEDULE 5/19 Chi. Inferno 7:30 p.m. 1000

5/19	Chi. Inferno	7:30 p.m
5/26	Hamilton	noon
6/1	@ Cincinnati	7 p.m.
6/4	@ River City	7 p.m.
6/7	@ Toronto	7 p.m.
6/9	Chi. Fire	7:30 p.m
6/12	@ Chi. Inferno	8 p.m.
6/15	London	7:30 p.m
6/19	Toronto	7:30 p.m
6/21	Cincinnati	7:30 p.m
6/26	@ Chi. Fire	TBD
6/29	@ London	7:30 p.m
7/1	@ Chi. Fire	TBD
7/7	Cincinnati	7:30 p.m
7/11	@ Hamilton	7 p.m.
7/14	River City	7:30 p.m

Year	League	W-L-T	Points	PO
2011	PDL	12-2-2	38	Cnf. Fnl.
2010	PDL	11-3-2	34	Cnf. Fnl.
2009	PDL	8-5-3	27	
2008	PDL	13-1-2	41	Cnf. Semi.
2007	PDL	11-2-3	36	Final
2006	PDL	9-4-3	30	Champs
2005	PDL	11-4-1	34	Cnf. Fnl.
98-04	PDL	105-40-7	-	

Contact Information: 867 South Boulevard Pontiac, MI 48341 www.buckssoccer.com sconnell@buckssoccer.com P: (248)347-7460 F: (440)458-8623 Facebook: www.facebook.com/ michiganbucks

Stadium:
Ultimate Soccer Arenas
867 South Boulevard
Pontiac, MI 48341
P: (248)648-7000
Capacity: 2,000
Surface: Turf
Dimensions: 110 x 75

Twitter: @michiganbucks



MISSISSIPPI BRILLA





Head Coach Dave Dixon

GENERAL MANAGER - RUSTY BRYANT (601)924-3475, rusty.bryant@msbrillafc.org OPERATIONS - SCOTT TAYLOR (601)924-3475, scott.taylor@msbrillafc.org HEAD COACH - DAVE DIXON (601)924-3475, dave.dixon@msbrillafc.org ASSOCIATE HEAD COACH - TODD EASON

(601)924-3475, todd.eason@msbrillafc.org

2012 SCHEDULE

5/12	Ocala	8:30 p.m.
5/18	@ VSI Tampa	7 p.m.
5/20	@ Bradenton	5 p.m.
5/26	FC Jax	8:30 p.m.
5/28	FC Jax	6:30 p.m.
6/3	Ft. Lauderdale	8:30 p.m.
6/15	@ Panama City Beach	8 p.m.
6/17	@ Panama City Beach	7 p.m.
6/22	@ Ocala	7 p.m.
6/24	@ Orlando City	7 p.m.
6/29	Orlando City	8:30 p.m.
7/1	VSI Tampa	8:30 p.m.
7/6	@ Ft. Lauderdale	7 p.m.
7/8	@ FC Jax	2 p.m.
7/12	Bradenton	8:30 p.m.

Year	League	W-L-T	Points	PO
2011	PDL	12-2-2	38	Cnf. Semi.
2010	PDL	11-0-3	36	Cnf. Semi.
2009	PDL	9-1-6	33	Cnf. Semi.
2008	PDL	7-6-3	24	
2007	PDL	6-5-5	23	

Contact Information:
PO Box 281
Clinton, MS 39060
www.brillasoccer.org
info@msbrillafc.org
P: (601)924-3475
F: (601)488-0226
Facebook: www.facebook.com/brillafc
Twitter: @msbrillafc

Stadium: Harper Davis Field at Millsaps College 1701 North State Street Jackson, MS 39210-0001 Phone: 601-974-1458 Capacity: 5,000 Surface: Field Turf

Dimensions: 120 x 74

15 Panama City Beach



NASHVILLE METROS





Head Coach Brent Goulet

PRESIDENT/OWNER - MARTIN MACIEL

(615)333.9993, martin@metrossoccer.com

GENERAL MANAGER - DESMOND ARMSTRONG

(615)333-9993, desmond@metrossoccer.com

TECHNICAL DIRECTOR/COACH - BRENT GOULET

(615)333-9993, brent@metrossoccer.com

2012 SCHEDULE

5/11	@ Southern WV	7 p.m.
5/12	@ West Virginia	7 p.m.
5/19	Carolina	7:30 p.
5/25	Southern WV	7:30 p.
5/27	Real Maryland	3:30 p.
6/1	@ Virginia Beach	TBD
6/3	@ Fredericksburg	2 p.m.
6/8	@ No. Virginia	8 p.m.
6/10	@ Real Maryland	6 p.m.
6/15	@ Carolina	7 p.m.
6/17	@ Palmetto FC	4 p.m.
6/30	No. Virginia	7:30 p.
7/5	West Virginia	7:30 p.
7/7	Virginia Beach	7:30 p.
7/13	Palmetto FC	7:30 p.
7/15	Fredericksburg	3:30 p.

Year	League	W-L-T	Points	PO
2011	PDL	3-10-3	12	1
2010	PDL	1-10-3	6	-
2009	PDL	2-7-7	13	
2008	PDL	3-13-0	9	
2007	PDL	2-11-3	14	
2006	PDL	3-8-5	21	-
2005	PDL	7-9-0	23	
1991-04	PDL/USL-1	138-144-6	-	

Contact Information: Nashville Metros 5135 Harding Place Nashville, TN 37211 metrossoccer.com info@metrossoccer.com P: (615)333-9993 F: (615)333-4471

Twitter: @nashvillemetros Stadium:

E.S. Rose Park Stadium 1000 Edgehill Ave., Nashville, TN 37246 Surface: Turf Dimensions: 115 x 75



NEW JERSEY RANGERS FC





Head Coach Carlos Rasoilo

DIRECTOR OF OPERATIONS - DANIEL C. RASOILO

(732)535-2548, luso@lusosoccer.com

CORPORATE DIRECTOR - ROSA RASOILO

(732)208-5817, rrasoilo22@gmail.com

TEAM MANAGER - ROBERT FREDERICKS

luso@lusosoccer.com

MARKETING MANAGER - GINA VILAR

(908)230-3970

2012 SCHEDULE

5/6	Westchester	5 p.m.
	Long Island	7:30 p.i
5/12	@ Reading	7 p.m.
5/16	Brooklyn	8:30 p.i
5/18	@ Bermuda	6 p.m.
5/27	@ Baltimore	7 p.m.
5/30	Ocean City	7:30 p.i
6/2	@ Brooklyn	6 p.m.
6/13	Reading	7:30 p.i
6/20	Central Jersey	7:30 p.i
6/24	Bermuda	5 p.m.
6/27	@ Jersey	8 p.m.

5 p.m.

7 p.m.

Year	League	W-L-T	Points	PO
2011	PDL	5-10-1	12	-
2010	PDL	5-11-0	15	
2009	PDL	2-12-2	6	
2008	PDL	2-12-2	8	

Contact Information: 996 North Shore Drive Bridgewater, NJ 07192 www.lusosocceracademy.com luso@lusosoccer.com P: (732)882-6204

Stadium: Drew Univer

Drew Univeristy 36 Madison Ave, Madison, NJ Surface: Turf

Baltimore

@ Ocean City

@ Central Jersey



NEW ORLEANS JESTERS





Head Coach Kenny Farrell

CEO/OWNER - DANA STUMPF

dana@Nolajesters.com

ADMINISTRATOR - KATHLYN LEMEUNIER

info@Nolajesters.com

COMMUNITY ENGAGEMENT - CASIE REISS

HEAD COACH - KENNY FARRELL

kfarrell@nolajesters.com

2012 SCHEDULE

5/19	Texas	8 p.m.
5/24	@ West Texas	8:30 p.
5/26	@ El Paso	10 p.m
6/1	@ Austin	8:30 p.
6/2	@ Austin	8:30 p.
6/7	Texas	8 p.m.
6/9	@ Texas	8:30 p.
6/14	West Texas	8 p.m.
6/16	West Texas	8 p.m.
6/19	@ Texas	8:30 p.
6/22	El Paso	8 p.m.
6/24	Laredo	8 p.m.
6/30	Austin	8 p.m.
7/4	@ Laredo	9:15 p.
7/6	@ Laredo	9:15 p.
7/1/	Acception	0

Year	League	W-L-T	Points	PO
2011	PDL	7-7-2	23	
2010	PDL	6-6-2	20	
2009	PDL	5-0-11	26	Cnf. Semi.

Contact Information: PO Box 9047 New Orleans, LA 70055

www.nolajesters.com P: (504)312-3979 F: (504)737-3905

Facebook: www.facebook.com/ NolaJesters Twitter: @NolaJesters

Stadium:

Pan American Stadium 1 Zachary Taylor Drive New Orleans, LA 70122 P: (504)488-2896 Capacity: 3,500 Turf: 120 x 72



NORTH SOUND SEAWOLVES





Head Coach Alex Silva

OWNER /COACH - ALEX SILVA

(425)269-7977, alex@seawolvesfc.com

GENERAL MANAGER - RANDY O'BOYLE

(425)503-3802, randy@seawolvesfc.com

COMMUNICATIONS - MIKE ALLENDE

(425)280- 6151, mja31575@yahoo.com, info@seawolvesfc.com

COORDINATOR - LESLIE PHAN

(206)898-6183, info@seawolvesfc.com

2012 SCHEDULE

5/20	@ Fraser Valley	6 p.m.
5/23	@ Washington	10 p.m.
6/1	Washington	10:30 p.i
6/3	Kitsap	6 p.m.
6/6	Whitecaps U-23	10:30 p.i
6/8	Fraser Valley	10:30 p.i
6/10	@ Sounders U23	5 p.m.
6/17	@ Timbers U-23s	8 p.m.
6/20	Washington	10:30 p.i
6/22	Victoria	10:30 p.i
6/25	Timbers U-23s	10:30 p.i
6/20	Soundare 1123	10:30 p.

10:30 p.m.

10:30 p.m

10 p.m

Year	League	W-L-T	Points	РО
2011	PDL	4-8-4	16	

Contact Information: 13004 Ne 125th Way, Unit A 120 www.seawolvesfc.com info@seawolvesfc.com P: (206)898-6183 F: (425)814-7323

Facebook: www.facebook.com/ SeaWolvesFootballClub Twitter: @seawolvesfc

Stadium: Edmonds Woodway High School

7600 212th St Sw, Edmonds Wa 98026 Surface: Turf

Dimensions: 100 X 55

@ Whitecaps U-23

@ Sounders U23

@ Kitsap

@ Victoria



NORTHERN VIRGINIA ROYALS





Head Coach Richie Burk

2012 SCHEDULE

5/13	Fredericksburg	5 p.m.
5/20	Virginia Beach	5 p.m.
5/27	West Virginia	5 p.m.
6/2	@ Southern WV	7 p.m.
6/5	Palmetto FC	7 p.m.
6/8	Nashville	8 p.m.
6/10	Carolina	TBD
6/18	@ Fredericksburg	6 p.m.
6/23	Southern WV	7 p.m.
6/27	Real Maryland	7:30 p
6/30	@ Nashville	7:30 p
7/5	@ Real Maryland	7 p.m.
7/7	@ West Virginia	7 p.m.
7/11	@ Virginia Beach	TBD
7/14	@ Carolina	7 p.m.
7/15	@ Palmetto FC	

m.

GENERAL MANAGER - MO SHETA (703)490-4988 • royalsgm@novafc.org **HEAD COACH - RICHIE BURK ASSISTANT COACH - BRIAN WELSH GK COACH - WILLFERADO GUEVARA**

Year	League	W-L-T	Points	РО
2011	PDL	10-5-1	31	1st Rnd.
2010	PDL	6-6-4	22	
2009	PDL	2-10-4	10	
2008	PDL	3-8-5	14	
2007	PDL	3-11-2	11	
2006	PDL	6-10-0	18	
2005	USL-2	2-18-0	6	
2004	USL-2	35-95-1	1	
98-04	USL-2	35-95-1	1	

Contact Information: 3075 PS Business Center Drive Woodbridge VA 22192 www.novafc.org royalsgm@novafc.org P: 703-361-KICK (5425) F: (571)402-1124 Facebook: www.facebook.com/ northernvirginiaroyals Twitter: @NovaRoyals

Stadium: Fairfax High School 3501 Rebel Run Fairfax, VA 22030 Surface: Turf Dimensions: 115 x 70



OCALA STAMPEDE





Head Coach Anderson DeSilva

2012 SCHEDULE

8:30 p.m.

m.q 8

5/6	@ VSI Tampa	6 p.m.
5/12	@ Mississippi	8:30 p
5/16	@ Bradenton	5 p.m.
5/18	@ FC Jax	7:30 p
5/25	@ Orlando City	7 p.m.
5/29	Ft. Lauderdale	7 p.m.
6/2	Orlando City	7 p.m.
6/6	VSI Tampa	7 p.m.
6/14	Bradenton	7 p.m.
	Orlando City	7 p.m.
	Mississippi	7 p.m
6/26	FC Jax	7 p.m
7/1	Ft. Lauderdale	7 p.m.
7/5	@ VSI Tampa	7 p.m.
7/8	Panama City Beach	7 p.m

OWNER - BILL REED GENERAL MANAGER - KNOX STRAWBRIDGE **HEAD COACH - ANDERSON DESILVA** anderson@ocalastampede.com

DIRECTOR OF OPERATIONS - SAMUEL ARMSTRONG sam@ocalastampede.com

INAUGURAL SEASON

P: (352)804-0132 ocalastampede.com sam@ocalastampede.com Facebook: www.facebook.com/ OcalaStampede Twitter:@OcalaStampede

Stadium: Trinity Catholic 2600 SW 42nd Street, Ocala, FL 34471

7/13 @ Panama City Beach



DCEAN CITY FO NOR'EASTERS





Head Coach Tim Oswald

GENERAL MANAGER - NEIL HOLLOWAY (609)525-9999, nholloway@oceancityfc.com HEAD OF OPERATIONS - DANIEL ASH (609)525-9999, dash@oceancityfc.com HEAD OF COMMUNICATIONS - STEVE THURLBY (609)525-9999, sthurlby@oceancityfc.com

2012 SCHEDULE

5/19	@ Baltimore	7 p.m.
5/23	@ Jersey	8 p.m.
5/27	Central Jersey	7 p.m.
5/30	@ New Jersey	7:30 p.
6/3	Jersey	7 p.m.
6/8	Reading	7 p.m.
6/10	Baltimore	7 p.m.
6/15	@ Bermuda	6 p.m.
6/20	@ Brooklyn	8 p.m.
6/23	@ Westchester	7:30 p.
6/27	@ Long Island	7:30 p.
7/1	Bermuda	7 p.m.
7/6	New Jersey	7 p.m.
7/8	Westchester	7 p.m.
	@ Reading	7 p.m.
7/15	Brooklyn	7 p.m.

Year	League	W-L-T	Points	PO
2011	PDL	2-6-8	14	
2010	PDL	5-6-5	20	
2009	PDL	9-4-3	30	Conf. Fnl.
2008	PDL	6-5-5	23	
2007	PDL	9-3-4	31	Cnf. Semi.
2006	PDL	6-4-6	24	
2005	PDL	12-3-1	37	Cnf. Semi.
97-04	USL	83-54-9		

Contact Information: 200 Sixth Street Ocean City, NJ 08226 www.oceancityfc.com P: (609)525-9999 F: (609)339-4784 Facebook: www.facebook.com/ oceancityfc Twitter: @oceancityfc

Stadium: Carey Stadium Sixth Street & Atlantic Avenue Ocean City, NJ 08226 P: (609)525-9999 Capacity: 7,500 Surface: Grass Dimensions: 110 x 70



OGDEN OUTLAWS





Head Coach Mike Hickman

OWNER/COACH - MIKE HICKMAN mikehickman@ogdenoutlaws.com MEDIA/WEBSITE - DAREN MOON darenmoon@ogdenOutlaws.com GENERAL MANAGER - REED SESSIONS reedsessions@ogdenoutlaws.com

2012 SCHEDULE

5/18	@ Ventura County	10 p.m.
5/20	@ Orange County	8 p.m.
5/24	Fresno	8 p.m.
5/26	LA Misioneros	8 p.m.
6/1	@ So. California	10 p.m.
6/2	@ Pali	10 p.m.
6/7	Tucson	8 p.m.
6/9	BYU	8 p.m.
6/15	So. California	8 p.m.
6/16	Orange County	8 p.m.
6/22	Pali	8 p.m.
6/23	Ventura County	8 p.m.
6/28	@ LA Misioneros	9 p.m.
6/30	@ Fresno	10 p.m.
7/4	@ BYU	10 p.m.
7/8	@ Tucson	10 p.m.

Year	League	W-L-T	Points	РО
2011	PDL	2-10-4	10	
2010	PDL	2-11-3	9	
2009	PDL	4-11-1	13	
2008	PDL	6-8-2	20	
2007	PDL	6-7-3	21	
2006	PDL	5-9-2	17	

Contact Information:
1129 East 5100 South
Ogden, UT 84403
www.ogdenoutlaws.com
information@ogdenoutlaws.com
P: (801)476-4276
F: (801)476-4276
Facebook: www.facebook.com/
ogdenoutlaws
Twitter: @ogdenoutlaws
Stadium:
Bonneville High School
291 Fast 4800

Stadium:
Bonneville High School
291 East 4800
South Ogden, Utah 84405
Capacity: 1,400
Surface: Grass
Dimensions – 115 x 72



DRANGE COUNTY BLUE STAR





Head Coach Jon Spencer

GENERAL MANAGER - JON SPENCER

(562)513-3741, spencer@usfcsoccer.com

OPERATIONS - KIERSTEN JANJIGIAN

janjigian@advancedsoccermedia.com

GOALKEEPER COACH - MIKE OSEGUERA

Max Boigon, Administrator, boigon@usfcsoccer.com

PRESS OFFICER - JAHMAL CORNER

corner@advancedsoccermedia.com

2012 SCHEDULE

5/4	Pali	8 p.m.
5/6	@ LA Misioneros	9 p.m.
5/11	Fresno	8 p.m.
5/18	@ Fresno	10 p.m.
5/20	Ogden	8 p.m.
5/23	@ So. California	10 p.m.
5/29	So. California	8 p.m.
6/3	LA Misioneros	8 p.m.
6/8	Ventura County	8 p.m.
6/10	@ Pali	6 p.m.
6/15	@ BYU	10 p.m.
6/16	@ Ogden	8 p.m.
6/23	@ Tucson	10 p.m.
6/27	@ Ventura County	10 p.m.
7/13	Tucson	8 p.m.
7/14	BYU	8 p.m.

Year	League	W-L-T	Points	PO
2011	PDL	9-5-2	29	
2010	PDL	9-3-4	31	
2009	PDL	5-7-4	19	
2008	PDL	5-8-3	18	
2007	PDL	3-9-4	13	
2006	PDL	10-4-2	32	Semi.
2005	PDL	15-1-0	45	Semi.
2001-04	PDL	47-22-5		

Contact Information: Orange County Blue Star 111 West Ocean Blvd., Suite 1750 Long Beach, CA 90802 www.usfcsoccer.com ocbluestar@advanncedsoccermedia.com P; (562)513-3740

F: (562)513-3747 Facebook: www.facebook.com/pages/ OC-Blue-Star/110136109009246 Twitter: @OCBlueStar

Stadium:

Concordia University Stadium 1530 Concordia West Irvine, CA 92612 P: (949)945-8791 Capacity: 5,000 Surface: Turf Dimensions: 115 x 75



ORLANDO CITY U23





Head Coach Joe Avallone

GENERAL MANAGER - TERRY GARZON

tgarzon@orlandocitysoccer.com

ASSISTANT GENERAL MANAGER - DANIEL RUSSO

drusso@orlandocitysoccer.com

DIR. OF COMMUNICATIONS - ADAM SOUCIE

(407)478-4166, asoucie@orlandocitysoccer.com

PDL COMMUNICATIONS COORDINATOR - CHRIS JONES

(407)478-4167, cjones@orlandocitysoccer.com

2012 SCHEDULE

5/4	Fort Lauderdale	7 p.m.
5/11	Fort Lauderdale	7 p.m.
5/19	Panama City beach	7 p.m.
5/25	Ocala	7 p.m.
5/31	@ Bradenton	5 p.m.
6/2	@ Ocala	7 p.m.
6/8	FC Jax	7 p.m.
6/10	@ Ft. Lauderdale	7 p.m.
6/14	@ VSI Tampa	7 p.m.
6/20	@ Ocala	7 p.m.
6/24	Mississippi	7 p.m.
6/29	@ Mississippi	8:30 p.r
7/6	@ Panama City beach	8 p.m.
7/10	Bradenton	7 p.m.

7 p.m.

Year	League	W-L-T	Points	РО
2011	PDL	11-3-2	35	Cnf. Semi.

Contact Information: 1201 S. Orlando Ave. Winter Park, Ft. 32789 www.orlandocitysoccer.com cjones@orlandocitysoccer.com P: (407/478-4007 Facebook: facebook.com/ orlandocitysoccer Twitter: @OrlandoCityU23s

Stadium: Seminole Soccer Complex 1900 Seminole Soccer Loop Sanford, FL 32771 Surface: Grass

7/15 @ FC Jax



OTTAWA FURY





Head Coach Stephen O'Kane

PRESIDENT AND CEO - JOHN PUGH

(613)235-3879, johnpugh@sympatico.ca

DIRECTOR OF OPERATIONS BUS. - MELANIE RUTHERFORD

O: (613)235-3879, C:(613)812-1410, mrutherford@bellnet.ca

HEAD COACH - STEPHEN O'KANE

(613)816-7379, stephen@designeffex.com

TEAM MANAGER - MARC LAPOINTE

(613)851-1192, marclapointe@rogers.com

DIR. OF MARKETING & COMMUNICATIONS - GRAEME IVORY

(613)235-3879, graeme.ivory@gmail.com

2012 SCHEDULE

@ Seacoast	7 p.m.
@ Vermont	7 p.m.
Boston	7 p.m.
Vermont	3 p.m.
@ Portland	6 p.m.
@ Seacoast	5 p.m.
Vermont	7 p.m.
@ Boston	7 p.m.
@ Worcester	7 p.m.
@ CFC Azul	7:30 p.
@ Western Mass	7:30 p.
Worcester	3 p.m.
Seacoast	7 p.m.
Portland	3 p.m.
CFC Azul	7 p.m.
Western Mass	7 p.m.
	© Vermont Boston Vermont © Portland © Seacoast Vermont © Boston © Worcester © CFC Azul @ Western Mass Worcester Seacoast Portland CFC Azul

Year	League	W-L-T	Points	PO
2011	PDL	4-7-5	17	1
2010	PDL	11-2-3	36	Cnf. Fnl.
2009	PDL	12-0-4	40	Div. Fnl.
2008	PDL	9-4-3	30	
2007	PDL	3-8-5	13	
2006	PDL	7-6-3	24	
2005	PDL	9-7-0	27	

Contact Information: 458 MacLaren St. Ottawa, ON. K1R 5K6 info@ottawafury.com www.ottawafury.com P: (613)235-3879 F: (613)567-3879 F: acebook: www.facebook.com/ OttawaFurySC Twitter: @OttawaFurySC

Stadium: Algonquin College Soccer Complex 1385 Woodroffe Ave. Ottawa, ON. K2G 1V8 Capacity: 2,000 Surface: Turf

Surface: Turf Dimensions: 110 x 70



PALI BLUES





Head Coach Federico Bianchi

HEAD COACH - FEDERICO BIANCHI

Federico@bluessoccerclub.com

2012 SCHEDULE

5/4	@ Orange County	8 p.m.
	Tucson	10 p.m.
	So. California	10:30 p.
5/20	@ Ventura County	6 p.m.
5/26	@ Tucson	10 p.m.
6/1	BYU	10:30 p
6/2	Ogden	10 p.m.
6/6	@ LA Misioneros	9 p.m.
6/10	Orange County	6 p.m.
	@ Fresno	10 p.m.
6/22	@ Ogden	8 p.m.
6/23	@ BYU	10 p.m.
6/29	@ So. California	10 p.m.
7/7	Fresno	10 p.m.
7/11	Ventura County	10 p.m.
7/15	LA Misioneros	9 p.m.

Year	League	W-L-T	Points	PO
2011	PDL	4-10-2	14	

Contact Information: 3122 Santa Monica Boulevard #301 Santa Monica, CA 90404 www.bluessoccerclub.com Federico@bluessoccerclub.com P: (310)570-8145 Facebook: www.facebook.com/ palibluespdl

Stadium: Stadium by the Sea 15777 Bowdoin Street Los Angeles, California 90272-3586 Surface: Turf Dimensions: 120 x 70

Twitter: @PaliBluesPDL



PALMETTO FC BANTAMS





Head Coach Van Taylor 2012 SCHEDULE

7 p.m. 7 p.m.

4 p.m.

2 p.m. 7 p.m.

TBD

7 p.m.

4 p.m. 7 p.m.

4 p.m. 7 p.m. 7 p.m.

7 p.m.

4 p.m.

7:30 p.m.

5:30 p.m.

Virginia Beach

Real Maryland

Fredericksburg

6/1 @ Fredericksburg 6/3 @ Real Maryland 6/5 @ No. Virginia 6/12 @ Virginia Beach

Southern WV

@ West Virginia @ Southern WV

@ Carolina

@ Nashville

No. Virginia

Nashville

6/24 West Virginia

5/25 5/27

6/15

6/17 Carolina 6/20

6/29

6/30

PRESIDENT/GM - MARK RIDDLE

mark@palmettofc.com

REGISTRAR - MONICA BEEBE

mbeebe6072@gmail.com

VP OF OPERATIONS - VAN TAYLOR

vtaylor@palmettofc.com

DIRECTOR OF OPERATIONS - AARON TAYLOR

ataylor@palmettofc.com

INAUGURAL SEASON

Contact Information: 420 West Cambridge Ave Greenwood, SC 29646 www.palmettofc.com mark@palmettofc.com

P: (864)229-5050 F: (864)942-0011

Facebook:

www.facebook.com/pages/Palmetto-FC-Batnams/298843650161732 Twitter: @palmettobantams

Stadium:

Jeff May Athletic Complex (Lander University) 501 Montague Greenwood, S.C. 29646 Surface: Grass

Dimensions: 120 x 70



ANAMA CITY BEACH





Head Coach Greg DeVito

CO-OWNER - JILL HOLT

(850)527-6918, jholt@PanamaCityBeachPirates.com

CO-OWNER - AMY DALTON

(850)319-5885, adalton@PanamaCityBeachPirates.com

CO-OWNER - EEHAB KENAWY, M.D.

(850)527-7899, Kenawy@PanamaCityBeachPirates.com

HEAD COACH - GREG DEVITO

(404)432-3018, gdevito@panamacitybeachpirates.com

2012 SCHEDULE

@ Orlando City 7 p.m. 7 p.m. 5/27 Bradenton Ft. Lauderdale 8 p.m. 6/3 @ FC Jax @ Bradenton 4:30 p.m. 6/8 5 p.m. 6/10 @ VSI Tampa 6/15 Mississippi 6 p.m. 8 p.m. 6/17 Mississippi 7 p.m. 6/20 FC Jax 8 p.m. 6/24 @ Ft. Lauderdale VSI Tampa 7 p.m. 6/29 8 p.m. @ FC Jax Orlando City 4:30 p.m. 8 p.m. @ Ocala 7 p.m. Ocala 8 p.m. @ Mississippi 8:30 p.m

INAUGURAL SEASON

Contact Information:

17320 Panama City Beach Parkway, Suite 204, Panama City Beach, FL 32413 www.PanamaCityBeachPirates.com info@PanamaCityBeachPirates.com

P: (850)249-2469 F: (850)441-3003

Facebook: www.facebook.com/ PanamaCityBeachPirates Twitter: @PCBeachPirates

Stadium:

Mike Gaylak Stadium 550 Alf Coleman Road Panama City Beach, FL 32413 Surface: Grass

Dimensions: 120 x 70







Head Coach Jim Rilatt OWNER & PRESIDENT - MERRITT PAULSON
GENERAL MANAGER - GAVIN WILKINSON
DIRECTOR OF SOCCER OPERATIONS - NICK MANSUETO
SOCCER OPERATIONS COORDINATOR - AARON LEWIS

(503)810-0753, alewis@portlandtimbers.com

MEDIA RELATIONS MANAGER - MARC KOSTIC

(503)553-5415, mkostic@portlandtimbers.com

2012 SCHEDULE

5/11	Fraser Valley	10 p.m.
5/19	Victoria	10 p.m.
5/24	Kitsap	2 p.m.
5/26	@ Whitecaps U-23	5 p.m.
6/1	Whitecaps U-23	2 p.m.
6/2	@ Sounders U23	9 p.m.
6/6	@ Washington	10 p.m.
6/9	@ Kitsap	10 p.m.
6/17	North Sound	8 p.m.
6/22	Sounders U23	10:30 p.
6/25	@ North Sound	10:30 p.
6/29	@ Fraser Valley	9 p.m.
6/30	@ Victoria	10 p.m.
7/6	Washington	10 p.m.
7/8	Kitsap	9 p.m.
7/11	@ Washington	10 p.m.

Year	League	W-L-T	Points	PO
2011	PDL	6-6-4	22	
2010	PDL	16-0-0	48	Champs.
2009	PDL	11-3-2	35	Cnf. Semi.


Contact Information: 1844 SW Morrison Portland, OR 97205 www.portlandtimbers.com info@portlandtimbers.com F: (503)553-5400 F: (503)553-5405 Facebook: www.facebook.com/ PortlandTimbers Twitter: @ TimbersFC

Stadium: JELD-WEN Field 1844 SW Morrison St. Portland, OR 97205 P: (503)553-5400 Capacity: 18,627 Surface: Turf Dimensions: 110 x 70



READING UNITED AC





Head Coach Brendan Burke PRESIDENT & GM - ARTHUR W. AUCHENBACH III (610)927-4474, art@readingunitedac.com
VICE PRESIDENT & TECHNICAL DIR. - TROY SNYDER

(484)332-0840, troy@readingunitedac.com

HEAD COACH - BRENDAN BURKE

brendan@readingunitedac.com

ASSISTANT GM - RYAN LINEAWEAVER

(610)914-6971, ryan@readingunitedac.com

2012 SCHEDULE

5/12	New Jersey	7 p.m.
5/19	@ Long Island	7 p.m.
5/25	Central Jersey	7:30 p.m.
5/27	@ Brooklyn	4 p.m.
6/2	Baltimore	7 p.m.
6/8	@ Ocean City	7 p.m.
6/13	@ New Jersey	7:30 p.m.
6/17	Jersey	4 p.m.
6/20	@ Baltimore	7 p.m.
6/24	Long Island	4 p.m.
6/29	Bermuda	7 p.m.
7/1	Brooklyn	4 p.m.
7/7	@ Westchester	7:30 p.m.
7/11	@ Jersey	8 p.m.
7/13	Ocean City	7 p.m.
7/15	@ Central Jersey	4 p.m.

Year	League	W-L-T	Pts.	РО
2011	PDL	12-2-2	38	1st Rnd.
2010	PDL	10-2-4	34	Semi.
2009	PDL	13-1-2	41	Div. Fnl.
2008	PDL	11-3-2	35	Semi.
2007	PDL	7-5-4	25	
2006	PDL	6-8-2	20	
2005	PDL	6-8-2	20	
96-04	USL	77-82-5		

Contact Information:
60 Park Road
Reading, PA 19609
www.readingunitedac.com
P: (610)927-4474
F: (610)927-3940
Facebook: www.facebook.com/pages/
Reading-United-AC/236232551461
Twitter: @readingunited
YouTube: www.youtube.com/

Stadium: Don Thomas Stadium 201 East 37th Street Reading, Pa., 19606 Capacity: 3,000 Surface: Sprintturf Dimensions: 120 X 75

readingunited



REAL COLORADO FOXES





Head Coach Leigh Davies

2012 SCHEDULE

8:30 p.m.

9 p.m.

9 p.m.

8 p.m.

4 p.m.

9 p.m.

9 p.m.

6 p.m.

6 p.m. 9 p.m.

9 p.m.

9 p.m.

9 p.m.

8 p.m.

8 p.m

@ Des Moines

@ Des Moines Winnipeg

@ Springfield @ Springfield

Thunder Bay

Thunder Bay

@ St. Louis @ St. Louis

Springfield

Springfield

Kansas City

Kansas City
@ Kansas City
@ Kansas City

Winnipeg

5/18

5/19

6/2

6/16

6/17

6/21

6/22

6/29

6/30

GENERAL MANAGER - DAN BONIFAZI

(720)290.4985, DanB@rcfoxes.com

ASST. DIRECTOR OF OPERATIONS - MISSY FOLEY

MissyF@rcfoxes.com

ASST. GAME DAY OPS/TICKET SALES - MAUREEN BROWN

MaureenB@rcfoxes.com

ASSISTANT COACH - LORNE DONALDSON

(303) 694-6882 x209, LorneD@realcolorado.net

ASSISTANT COACH - KEVIN ROBSON

KevinR@rcfoxes.com

ASSISTANT COACH - MARLEY WILSON

MarleyW@rcfoxes.com

Year	League	W-L-T	Points	РО
2011	PDL	11-2-3	36	
2010	PDL	7-3-6	27	
2009	PDL	8-5-3	27	Cnf. Fnl.

Contact Information: 8200 South Akron Street Suite 122 Centennial, CO 80112 www.rcfoxes.com P: (303)694-6882 F: (303)694-4803 Facebook: www.facebook.com/pages/Real-Colorado-Foxes/113317832046575 Twitter: @RCFoxes

Stadium: Shea Stadium 3270 Redstone Park Circle Highlands Ranch, CO 80129 Capacity: 3,000 Turf: 120 x 75



REAL MARYLAND MONARCHS FC





Head Coach Silvino Gonzalo

GENERAL MANAGER - DAVID NOYES gm@realmaryland.us SYL COORDINATOR - BRETT MENGE bmenge@comcast.net

2012 SCHEDULE

5/5	@ Virginia Beach	TBD
5/12	@ Carolina	6 p.m.
5/17	@ West Virginia	7 p.m.
5/19	@ Southern WV	7 p.m.
5/25	@ Palmetto FC	7 p.m.
5/27	@ Nashville	3:30 p.n
6/3	Palmetto FC	2 p.m.
6/10	Nashville	6 p.m.
6/17	Virginia Beach	6 p.m.
6/22	@ Fredericksburg	6 p.m.
6/24	Southern WV	6 p.m.
6/27	Mo Virginia	7:20 n n

7 p.m. 5 p.m.

Year	League	W-L-T	Points	PO
2011	PDL	8-6-2	26	
2010	USL-2	3-8-9	18	
2009	USL-2	6-5-5	23	Qt. Fnl.
2008	USL-2	7-6-3	24	

Contact Information: 12114 B Heritage Park Circle Silver Spring, MD 20906 www.realmaryland.us customerservice@realmaryland.us P: (301) 933-6469 F: (301) 933-6453 Facebook: www.facebook.com/pages/ Real-Maryland-FC/11290926529 Twitter: @RealMarylandFC

Stadium: Lester Stadium 250 Richard Montgomery Ave. Rockville, MD 20850 P: (240)210-6198 Capacity: 3,000 Surface: Synthetic Grass Dimensions – 120 x 75

No. Virginia

West Virginia

Fredericksburg



RIVER CITY ROVERS





Head Coach Muhamed Fazlagic

7 p.m TBD

8 p.m. 7 p.m.

7 p.m. 7 p.m.

7 p.m. 7 p.m.

7 p.m. 7 p.m.

7 p.m.

7 p.m.

7 p.m. 11 a.m.

7:30 p.m.

7:30 p.m.

2012 SCHEDULE

Cincinnati

@ Chi. Fire

Chi. Inferno

@ Cincinnati

Chi. Inferno

7/6 @ London 7/8 @ Hamilton 7/10 @ Toronto 7/14 @ Michigan

London

6/14 Chi. Fire 6/21 Hamilton

5/25

6/26

6/28 Toronto

7/3

@ Chi. Inferno @ Cincinnati Michigan

HEAD COACH/TECHNICAL DIRECTOR - MUHAMED FAZLAGIC

(502) 295-7864, Muhamed@roverssoccer.com

EXECUTIVE DIRECTOR - PETER LAVENTIS

(502) 420-4003, peter@roverssoccer.com

FINANCE DIRECTOR - DOUG SPURR

(502)608-2702, doug@roverssoccer.com

MARKETING DIRECTOR - MARY NIETO

(502) 245-9908, mary@roverssoccer.com

HEAD COACH & TECHNICAL DIR. - MUHAMED FAZLAGIC

Year	League	W-L-T	Points	РО
2011	PDL	2-8-6	12	

Contact Information: 15102 Meadow Farms Court Louisville, KY 40245 www.roverssoccer.com peter@roverssoccer.com P: (502)419-8582 F: (502)412-1297 Facebook: www.facebook.com/ roverssoccer

Twitter: @RiverCityRovers

Stadium: Christian Academy, Centurion Soccer Fields 700 South English Station Road, Louisville, KY, 40245 Surface: Grass Dimensions: 110 x 70



SEACOAST UNITED PHANTOMS



Head Coach IAIN SCOTT

OWNER/GENERAL MANAGER - JIM DEDEUS (603)765-0281, j.dedeus@att.net

(003)703-0201, J.dedeus@att.flet

ADMINISTRATOR - BEV HOULE

(603)759-5602, nhphantoms96@gmail.com

MEDIA - KELLY KELLY

(978)239-2192, kkelly@seacoastunited.org

2012 SCHEDULE

5/5	@ Worcester	7 p.m.
5/11	@ Western Mass	7:30 p.m.
5/13	CFC Azul	7 p.m.
5/19	@ Boston	7 p.m.
5/26	Ottawa	7 p.m.
6/2	@ Vermont	7 p.m.
6/6	@ Portland	7:30 p.m.
6/10	Ottawa	5 p.m.
6/16	Vermont	7 p.m.
6/17	@ Portland	6 p.m.
6/28	Western Mass	7 p.m.
6/30	@ CFC Azul	7:30 p.m.
7/5	Boston	7 p.m.
7/7	@ Ottawa	7 p.m.
7/12	Portland	7 p.m.
7/14	Worcester	7 p.m.

Year	League	W-L-T	Points	PO
2011	PDL	7-6-3	24	Cnf. Semi

Contact Information: 142 State Route 111 Hampstead, NH 03841 nhphantoms.com or seacoastunited.org P: (603)329-4422 F: (603)329-8234 Twitter: @SeacoastUnited

Stadium: Portsmouth High School 50 Andrew Jarvis Dr. Portsmouth, NH 03801 Surface: Turf Dimensions: 100 x 60



SOUNDERS FC U23





Head Coach Darren Sawatzky **OWNER - CLIFF MCELROY OWNER & CEO - LANE SMITH GM & HEAD COACH - DARREN SAWATZKY**

DarrenS@SoundersFC.com

ASSISTANT GM & DIR. OF MARKETING - KRISTIN RAGLIONE Kristinr@soundersu23.com

TECHNICAL DIR. & ASSISTANT COACH - MIKE JENNINGS DIR. OF COMMUNICATIONS & BROADCASTS - JON BILLINGS jonb@soundersu23.com

2012 SCHEDULE

5/11	@ Whitecaps U-23	10:30 p.i
5/12	@ Victoria	10 p.m.
5/19	@ Kitsap	10 p.m.
5/25	Victoria	10:30 p.i
5/27	@ Fraser Valley	5 p.m.
5/30	Whitecaps U-23	8 p.m.
6/2	Timbers U-23	9 p.m.
6/8	Washington	10:30 p.i
6/10	North Sound	5 p.m.
6/15	Kitsap	10:30 p.i
6/22	@ Timbers U-23s	10:30 p.i
6/29	@ North Sound	10:30 p.i
7/1	@ Washington	8 p.m.
7/6	@ Kitsap	10:30 p.i
7/8	Fraser Valley	5 p.m.
7/11	North Sound	10:30 p.i

ı	Year	League	W-L-T	Pts.	РО
	2011	PDL	1-10-5	8	
Г	2010	PDL	6-7-3	21	
Γ	2009	PDL	4-4-8	20	
	2008	PDL	3-8-5	14	
	2007	PDL	5-6-5	20	
	2006	PDL	13-3-0	39	Cnf. Semi.
	2005	PDL	11-4-1	34	Cnf. Semi.
	2001-04	PDL	42-26-6		

Contact Information: 364 Upland Drive Tukwila WA 98188 www.SoundersU23.com F: (206)575.1475 info@soundersu23.com Facebook: www.facebook.com/ soundersu23 Twitter: @SoundersU23



DUTHERN CALIFORNIA EAHORSES





Head Coach Todd Elkins

HEAD COACH - TODD ELKINS

(626)394-9017, toddelkins12@aol.com

GENERAL MANAGER - MARK SCHROCK (562)458-0909, mark.schrock@seahorsesoccer.com

SMT DIRECTOR - BILL GALIPAULT

(714)726-0425, bill.galipault@seahorsesoccer.com

2012 SCHEDULE

5/16	@ Pali	10:30 p.m.
5/19	@ Tucson	10 p.m.
5/23	Orange County	10 p.m.
5/26	@ Ventura County	11 p.m.
5/29	@ Orange County	8 p.m.
6/1	Ogden	10 p.m.
6/2	BYU	10 p.m.
6/6	Ventura County	10 p.m.
6/9	Fresno	10 p.m.
6/15	@ Ogden	8 p.m.
6/16	@ BYU	10 p.m.
6/20	LA Misioneros	10 p.m.
6/24	@ LA Misioneros	9 p.m.
6/29	Pali	10 p.m.
7/11	Tucson	10 p.m.
7/14	@ Fresno	10 p.m.

Year	League	W-L-T	Pts.	РО
2011	PDL	8-5-3	27	
2010	PDL	6-7-3	21	
2009	PDL	4-4-8	20	
2008	PDL	3-8-5	14	
2007	PDL	5-6-5	20	
2006	PDL	13-3-0	39	Cnf. Semi.
2005	PDL	11-4-1	34	Cnf. Semi.
2001-04	PDL	42-26-6		

Contact Information: 14752 Beach Blvd. Suite #104 La Mirada, CA 90638 www.seahorsesoccer.com P: (714)739-8375 F: (714)739-8377 debby.schrock@seahorsesoccer.com Facebook: www.facebook.com/ seahorsesoccer Twitter: @seahorsesoccer

Stadium: Biola University 13800 Biola Ave La Mirada, CA 90638 P: (562)903-6000 Capacity: 400 Surface: Turf Dimensions: 110 x 70



SOUTHERN WEST VIRGINIA | KING'S WARRIORS





Head Coach Scott Reitnour

PRESIDENT & GENERAL MANAGER - DR. JAMES BLUME JR.

(304)890-4946, blusal2@aol.com

TEAM CONSULTANT - TIM DONELLI

(704)236-1398, timdonelli@me.com

HEAD COACH - SCOTT REITNOUR (336)803-0797, SReitnour@wesed.org

DIRECTOR OF OPERATIONS - JOSHUA SHIMMEL

(810)956-6217, wvkingswarriors@yahoo.com

2012 SCHEDULE

Nashville 7 p.m. Real Maryland 5/19 7 p.m. 5/21 @ West Virginia @ Nashville 7 p.m. 5/25 7:30 p.m. No. Virginia 6/2 7 p.m. 7 p.m. 6/8 Virginia Beach 6/15

@ Palmetto FC @ Carolina 7 p.m. 7:30 p.m. West Virginia 7 p.m. 6/23 @ No. Virginia 7 p.m. 6/24 @ Real Maryland 6 p.m. 6/29 Fredericksburg 7 p.m.

7 p.m.

7 p.m.

TBD

Palmetto FC 6/30 @ Virginia Beach @ Fredericksburg 7/5 5:30 p.m. Carolina

INAUGURAL SEASON

Contact Information: P.O. Box 126 Forest Hill, WV 24935 www.wvkingswarriors.org wvkingswarriors@yahoo.com P: (304)466-9080 F: (304)466-9083 Facebook: www.facebook. com/pages/Southern-West-Virginia-Kings-Warriors-Soccer-

Club/335244243175803 Twitter: @KingsWarriorsSC Stadium: YMCA Paul Cline Memorial Youth Sports Complex 302 Joe L. Smith Drive

Beckley WV, 25801 Surface: Grass Dimensions: 120 x 80



SPRINGFIELD DEMIZE





Head Coach Armen Tonianse

PRESIDENT - PAUL HARRISON (417)827-7502, pharrison@vankeppel.com **SECRETARY - BRENDA TURNBULL**

(417)844-9765, abcturn@cebridge.net

OWNER - CHRIS HANLON

(515)556-5400, springfieldstorm@sbcglobal.net

OWNER - ARMEN TONIANSE

(573)721-5537,armen@demizesoccer.com

OWNER - BECCA HARRISON

(417)827-9017, Harrisons spfld@sbcglobal.net

OWNER - CRAIG TURNBULL

(417)234-1249, craig@demizesoccer.com

2012 SCHEDULE

5/9	Des Moines	8 p.m.
5/18	Colorado	8 p.m.
5/19	Colorado	4 p.m.
5/25	Kansas City	8 p.m.
5/31	St. Louis	8 p.m.
6/2	@ St. Louis	6 p.m.
6/7	Winnipeg	8:30 p.i
6/8	Winnipeg	8:30 p.i
6/14	Des Moines	8:30 p.i
6/19	@ Kansas City	8 p.m.
6/21	@ Colorado	9 p.m.
6/22		9 p.m.
6/26	@ Kansas City	8 p.m.

8 p.m.

Year	League	W-L-T	Points	PO
2011	PDL	1-13-3	6	
2010	PDL	1-12-3	6	
2009	PDL	2-13-1	7	
2008	PDL	0-16-0	0	
2007	PDL	4-11-1	12	

Contact Information: 709 Berry Lane, Willard, MO 65781 www.demizesoccer.com pharrison@vankeppel.com P: (417)827-7502 Twitter: @DemizeSoccer

Stadium: Cooper Stadium 709 Berry Lane, Willard MO 65781 Surface: Turf Dimensions: 115 x 70

@ Winnipeg

7/14 @ Winnipeg



ST. LOUIS LIONS





Head Coach Tony Glavin

PRESIDENT/HEAD COACH - TONY GLAVIN (636)939-5151 • tonvalavin@sbcglobal.net

VICE PRESIDENT - PETE GOWRAN GENERAL MANAGER - JIM SHIPLEY

(314)308-3545 • james.p.shipley@att.net

DIRECTOR OF OPERATIONS - CHRISTINA STEINLAGE

(636)939-5151 • stllions@sbcglobal.net

ASSISTANT OPS DIR - MICHAEL HARSHBARGER

(636)939-5151 • stllions@sbcglobal.net

2012 SCHEDULE

5/12	@ Des Moines	8:30 p.n
5/19	@ Winnipeg	8 p.m.
5/20	@ Winnipeg	3 p.m.
5/26	Des Moines	6 p.m.
5/31	@ Springfield	8 p.m.
6/2	Springfield	6 p.m.
6/8	@ Thunder Bay	7:30 p.n
6/9	@ Thunder Bay	7:30 p.n
6/16	Colorado	6 p.m.
6/17	Colorado	6 p.m.
6/23	Kansas City	6 p.m.
6/30	Thunder Bay	8 p.m.
7/1	Thunder Bay	6 p.m.
7/3	@ Kansas City	8 p.m.
7/10	Kansas City	8 p.m.

6 p.m

Year	League	W-L-T	Points	PO
2011	PDL	4-7-5	13	1
2010	PDL	5-7-4	19	
2009	PDL	6-4-6	24	
2008	PDL	7-5-4	25	
2007	PDL	10-6-0	30	Cnf. Semi.
2006	PDL	7-3-6	27	

Contact Information: PO Box 17

Cottleville, MO 63338 www.stllions.com

P: (636)939-5151 F: (636)939-4117

Facebook: www.facebook.com/ home.php#!/pages/St-Louis-Lions/270675472786

Twitter: @StLouisLions

Stadium:

Tony Glavin Soccer Complex 2 Woodlands Parkway Cottleville MO, 63376 Phone: 636-939-5151 Capacity: 1,500

Surface: Grass Dimensions: 120 x 80



7/15 Des Moines

TEXAS DUTCH LIONS





Technical Director Cor van Hoeven

PRESIDENT - MATTY KREMER

(832)403.0802, m.kremer@texasdutchlionsfc.com

TECHNICAL DIRECTOR - COR VAN HOEVEN (713)498.4407, c.vanhoeven@texasdutchlionsfc.com

OPERATION MANAGER - DAVID CHAVEZ

(281)989.7593, d.chavez@texasdutchlionsfc.com

DIRECTOR MARKETING - CHERI FINKELSTEIN

713.805.5373 / cheribmw@gmail.com

2012 SCHEDULE

5/5	Austin	8:30 p.m.
5/12	Laredo	8:30 p.m.
5/19	@ New Orleans	8 p.m.
5/24	@ Austin	8:30 p.m.
5/26	Laredo	8:30 p.m.
5/31	@ El Paso	10 p.m.
6/2		9 p.m.
6/7	@ New Orleans	8 p.m.
6/9		8:30 p.m.
	@ Laredo	9:15 p.m.
6/19	New Orleans	8:30 p.m.
6/23	El Paso	8:30 p.m.
6/30	West Texas	8:30 p.m.
7/7	West Texas	8:30 p.m.
	@ El Paso	10 p.m.
7/14	@ West Texas	9 p.m.

INAUGURAL SEASON

Contact Information: 594 Sawdust Rd. #262. The Woodlands Texas www.texasdutchlionsfc.com

info@texasdutchlionsfc.com P: (936)273.2954 F: (936)273.2954

Facebook: www.facebook.com/ TexasDutchLions

Twitter: @DutchLionsTexas

Woodforest Stadium Surface: Turf



THUNDER BAY CHILL





Head Coach Tony Colistro

GENERAL MANAGER - JOHN MARRELLO jmarrello@paclinic.com TECHNICAL DIRECTOR - WILSON NETO wrneto@yahoo.com.br YOUTH DIRECTOR - SAVERIO LENTO savchill@tbaytel.net

2012 SCHEDULE

5/25	Winnipeg	7:30 p.m
5/26	Winnipeg	7:30 p.m
6/1	@ Colorado	9 p.m.
6/2	@ Colorado	9 p.m.
6/8	St. Louis	7:30 p.m
	St. Louis	7:30 p.m
	@ Winnipeg	8 p.m.
6/17	@ Winnipeg	2 p.m.
6/22	Des Moines	7:30 p.m
6/23		7:30 p.m
6/30	@ St. Louis	8 p.m.
7/1	@ St. Louis	6 p.m.
7/6	@ Des Moines	8:30 p.m
7/7	@ Des Moines	8:30 p.m
	Kansas City	7:30 p.m
7/14	Kansas City	7:30 p.m

Year	League	W-L-T	Points	PO
2011	PDL	12-2-2	38	Semifinals
2010	PDL	12-2-2	38	Finals
2009	PDL	8-3-5	29	Div. Semi.
2008	PDL	13-2-1	40	Champs
2007	PDL	10-3-3	33	Cnf. Semi.
2006	PDL	2-11-3	9	
2005	PDL	6-9-1	19	
2000-04	PDL	36-52-4		

Contact Information:
191 Hazelwood Drive
Thunder Bay, ON P7G1Y5
www.thunderbaychill.com
tochill@tbaytel.net
P: (807)623-5911
F: (807)623-5911
F: (807)623-0433
Facebook: www.facebook.com/
pages/Thunder-Bay-Chill-SoccerClub/33076549384/ref=ts
Twitter: @ThunderBayChill

Stadium: Chapples Soccer Park 520 Chapples Park Drive Thunder Bay, Ont., P7E 6P2 P: (807)626-6542 Capacity – 2,000 Surface: Grass Dimensions: 115 x 70



TORONTO LYNX





Head Coach Duncan Wilde

HEAD COACH – DUNCAN WILDE dwilde@torontolynxsoccerclub.com

2012 SCHEDULE

5/20	London	4 p.m.
5/23	Hamilton	11 a.m.
5/25	@ London	7:30 p.m
6/1	@ Chi. Inferno	8 p.m.
6/3	@ Chi. Fire	TBD
6/7	Michigan	7 p.m.
6/11	@ Hamilton	8 p.m.
6/16	Cincinnati	4 p.m.
6/19	@ Michigan	7:30 p.m
6/24	Chi. Inferno	5 p.m.
6/28	@ River City	7 p.m.
6/30	@ Cincinnati	2 p.m.
7/5	Chi. Fire	2 p.m.
7/10	River City	11 a.m.
7/13	@ London	7:30 p.m
7/15	Hamilton	4 p.m.

Year	League	W-L-T	Points	PO
2011	PDL	5-9-2	17	
2010	PDL	4-11-1	13	
2009	PDL	2-13-1	7	
2008	PDL	8-6-2	26	Cnf. Semi.
2007	PDL	6-6-4	22	
2006	USL-1	8-12-8	32	
2005	USL-1	3-17-8	17	
1997-04	USL-1	86-118-18		

Contact Information: 2040-14 Marine Drive Oakville, Ontario L6L 1B4 www.torontolynxpremiersoccer.com Twitter: @torontolynx

Stadium: Centennial Park Stadium 56 Centennial Park Road Toronto, Ontario, M9C 5N3 Capacity: 5,000 Surface: Turf Dimensions: 109 x 70



VANCOUVER WHITECAPS FC U-23





Head Coach Richard Grootscholten

2012 SCHEDULE

5/4	Kitsap	10:30 p.
5/11		10:30 p.
5/13	@ Victoria	8 p.m.
5/16	@ Fraser Valley	9:30 p.n
5/23	Fraser Valley 1	0:30 p.n
5/26	Timbers U-23s	5 p.m.
6/30	@ Sounders U23	8 p.m.
6/1	@ Timbers U-23s	2 p.m.
6/6	@ North Sound	10:30 p.
6/9	@ Victoria	10 p.m.
6/15	Washington	10:30 p.
6/22	@ Kitsap	10:30 p.
6/27	@ Washington	10 p.m.
7/6	North Sound	10:30 p.
7/8	Victoria	3 p.m.

RESIDENCY TECHNICAL DIRECTOR & HEAD COACH - RICHARD GROOTSCHOLTEN

rgrootscholten@whitecapsfc.com

DIRECTOR, SOCCER DEVELOPMENT - DAN LENARDUZZI

(604)669-9283 x1350, dlenarduzzi@whitecapsfc.com

SR. MANAGER, DEVELOPMENT TEAMS OPS - DAVE IRVINE

(604)669-9283 x 2236, dirvine@whitecapsfc.com ADMINISTRATOR, DEVELOPMENT TEAMS - ALANA PARNO

(604)669-9283 x 1382, cdalrymple@whitecapsfc.com

(778)330-1357, aparno@whitecapsfc.com

RES. AST. TECH. DIR & AST. HEAD COACH - CRAIG DALRYMPLE

MANAGER, CORPORATE COMMUNICATIONS & COMMUNITY **RELATIONS - JENNA VISRAM**

(604)669-9283 x 2260, jvisram@whitecapsfc.com

COORDINATOR, COMMUNICATIONS - BRANDON TIMKO

(604)669-9283 x 2260 - btimko@whitecapsfc.com

Year	League	W-L-T	Pts.	PO
2011	PDL	8-5-3	27	
2010	PDL	4-9-3	15	
2009	PDL	6-7-3	21	
2008	PDL	11-4-1	34	Semi.

Contact Information: 550-375 Water Street Vancouver, BC V6B 5C6 whitecapsfc.com P: (604)669-9283 F: (604)684-5173 Facebook: www.facebook.com/ whitecapsfc

Twitter: @Whitecapsfc



ENTURA COUNTY





Head Coach Ole Mikkelsen

GENERAL MANAGER - RANBIR SHERGILL

rshergill@vcfusion.com

DIRECTOR OF SOCCER - GRAHAM SMITH

gsmith@vcfusion.com

HEAD COACH - OLE MIKKELSEN

ole@vcfusion.com

DIRECTOR OF OPERATIONS - DUSTIN CLEAVER

dcleaver@vcfusion.com

DIRECTOR OF COMMUNICATIONS - MIKE LIPKA

mike@vcfusion.com

2012 SCHEDULE

	5/5	LA Misioneros	10 p.m.
	5/13	@ LA Misioneros	9 p.m.
	5/18	Ögden	10 p.m.
	5/20	Pali	6 p.m.
	5/26	So. California	11 p.m.
	5/31	@ Fresno	10 p.m.
	6/6	@ So. California	10 p.m.
	6/8	@ Orange County	8 p.m.
	6/16	Tucson	10 p.m.
	6/22	@ BYU	10 p.m.
	6/23	@ Ogden	8 p.m.
	6/27	Orange County	10 p.m.
	6/30	@ Tucson	10 p.m.
ı	7/4	Fresno	4 p.m.
ı	7/11	@ Pali	10 p.m.

Year	League	W-L-T	Pts.	PO
2011	PDL	10-0-6	36	Cnf. Semi.
2010	PDL	11-4-1	34	Cnf. Semi.
2009	PDL	7-2-7	28	Champs
2008	PDL	8-5-3	27	
2007	PDL	9-4-3	30	

Contact Information: 701 E. Santa Clara St. Suite 42 Ventura, CA 93001 www.vcfusion.com P: (805)830-8027 F: (805)277-9743 Twitter: @VCFusion

Stadium: Buena High School 5670 Telegraph Road Ventura, CA 93003 P: (805)830-8027 Capacity: 3.500 Turf: 120 x 60



VERMONT VOLTAGE





General Manager Bo Vuckovic

2012 SCHEDULE

5/12	@ Portland	6 p.m.
5/19	@ Worcester	7 p.m.
5/23	@ Western Mass	7:30 p.m.
5/26	@ CFC Azul	7:30 p.m.
5/30	Ottawa	7 p.m.
6/2	Seacoast	7 p.m.
6/3	@ Ottawa	3 p.m.
6/9	@ Boston	7 p.m.
6/13	@ Ottawa	7 p.m.
6/16	@ Secoast	7 p.m.
6/20	Portland	7 p.m.
6/27	Boston	7 p.m.
6/30	Worcester	7 p.m.
7/7	Portland	7 p.m.
7/11	Western Mass	7 p.m.
7/14	CFC Azul	7 p.m.

DIR. OF GROUP SALES & MARKETING - DENISE STROHMAYR

(610) 780-1978, denise@readingunitedac.com

GENERAL MANAGER - BO VUCKOVIC

voltage@vermontvoltage.com

ASST. GENERAL MANAGER - MARK BENSON

irvoltage@gmail.com

HEAD COACH - HUGH BROWN

voltagecoach@gmail.com

Year	League	W-L-T	Points	РО
2011	PDL	3-7-6	15	
2010	PDL	5-7-4	19	
2009				
2008	PDL	8-7-1	25	
2007	PDL	4-9-3	15	
2006	PDL	3-9-4	13	
2005	PDL	7-9-0	21	
2004	PDL	2-15-1	7	
1998-03	PDL/ USL-2	54-45-9		

Contact Information: 10 Kingman Street Suite 14

St. Albans, VT 05478 www.vermontvoltage.com P: (802)527-1077 F: (802)527-1077 Facebook: http://www.

facebook.com/people/Vermont-Voltage/100000065538280 Twitter: @vervoltage

Collins Pearly Sports and Fitness Center 890 Fairfax Rd

St. Albans VT 05478 P: (802)527-1203 Capacity: 2,500 Surface: Grass Dimensions: 120 x 70



ICTORIA HIGHLANDERS FC





Head Coach Ian Bridge

TEAM ADMINISTRATOR - LUCILA CARDONA (250) 896-9993, lucilacardona@gmail.com

2012 SCHEDULE

5/	12	Sounders U23
5/	13	Whitecaps U-23
5/	19	@ Timbers U-23s
5/2	21	@ Washington
5/2	25	@ Sounders U23
5/2	27	@ Victoria
6/2		Fraser Valley
6/3	3	@ Fraser Valley
6/9	9	Whitecaps U-23
6/	16	Washington
6/2	22	@ North Sound
6/2	24	@ Kitsap
6/3	30	Timbers U-23s
7/2	2	@ Fraser Valley

North Sound

8 p.m. 10 p.m. 8 p.m. 10:30 p.m. 7 p.m. 10 p.m. 7 p.m. 10 p.m. 10 p.m. 10:30 p.m. 7 p.m. 10 p.m. 5 p.m. 10 p.m.

Year	League	W-L-T	Points	РО
2011	PDL	9-4-3	30	Cnf. Semi.
2010	PDL	7-6-3	24	
2009	PDL	6-6-4	22	

Contact Information: PO Box 39026, RPO James Bay Victoria BC, CAN, V8V 4X8 www.victoriahighlanders.com info@victoriahighlandersfc.com P: (250)590-8432 F: (250)590-8438 Facebook: www.facebook.com/ victoriahighlandersfc Twitter: @highlandersfc

Stadium: Royal Athletic Park 1014 Caledonia Ave, Victoria BC Surface: Grass Dimensions: 110 X 75

@ Whitecaps U-23



VIRGINIA BEACH PIRANHAS





Head Coach Cesar Rizzo

2012 SCHEDULE

5/19 5/20 6/1 6/8 6/9 6/12	Nashville @ Southern WV @ West Virginia Palmetto FC Fredericksburg @ Real Maryland	TBD 7 p.m. 5:30 p.m. 5 p.m. TBD 7 p.m. 7 p.m. TBD TBD 6 p.m. 7 p.m. TBD TBD TBD 7:30 p.m.
7/11		TBD
7/14	West Virginia	TBD

PRESIDENT - MARCIE LAUMANN (757)419-3317 marcie@hrpiranhas.com **GENERAL MANAGER - JIM GOOLEY** (757)419-3317 jimg@norfolksharx.com

DIRECTOR OF OPERATIONS - LUCY GIMBEL (757)419-3317 lucy@hrpiranhas.com **MARKETING & ADVERTISING - PAM CATINDIG**

(757)927-8257 • PamCatindig@MaverickMarketingCo.com

MARKETING & ADVERTISING - DEB COLVIN (757)406-2363 • DebColvin@MaverickMarketingCo.com

HEAD COACH - CESAR RIZZO

757-390-9523 crizzopdl@gmail.com

Year	League	W-L-T	Points	PO
2011	PDL	3-10-3	12	
2010	PDL	4-7-5	17	
2009	PDL	8-5-3	27	
2008	PDL	6-7-3	21	
2007	PDL	14-0-2	44	Cnf. Semi.

Contact Information: 900 Commonwealth Place Suite 200 Virginia Beach, VA. 23464 www.vbpiranhas.com P: (757)419-3317 F: (757)549-6294 Facebook: www.facebook.com/home. php#!/hrpiranhas Twitter: @VBPiranhas

Stadium: Virginia Beach Sportsplex 2182 Landstown Road Virginia Beach, VA. 23456 Phone: 757-427-2990 Capacity - 10,000 Surface: Turf Dimensions: 125 x 75



VSI TAMPA FLAMES





Head Coach Joel Harrison

GENERAL MANAGER - ALEX MIRANDA (813)951-1768, alex@vsi-flames.com **HEAD COACH - JOEL HARRISON** Joel@vsi-flames.com

INAUGURAL SEASON

2012 SCHEDULE

5/6	Ocala	6 p.m.
	@ Bradenton	5 p.m.
5/13	Ft. Lauderdale	6 p.m.
5/18	Mississippi	7 p.m.
5/24	@ Bradenton	5 p.m.
	@ Ocala	7 p.m.
	Panama City Beach	6 p.m.
6/14	Orlando City	7 p.m.

4:30 p.m. FC Jax 6/23 8 p.m. @ Panama City Beach @ Mississippi 8 p.m. 8:30 p.m. Ocala 7 p.m. 7 p.m. Bradenton @ Orlando City 7 p.m.

7 p.m

Contact Information: 1715 North Westshore Blvd. Suite 825 Tampa, FI 33607 www.vsi-flames.com alex@vsi-flames.com

P: (813) 699-0127 Facebook: www.facebook.com/ VSITampaFlames Twitter: @vsitampaflames

Stadium: Name: JC Handly Sports Complex 3104 S. Kings Avenue, Brandon, FL 33511 Surface: Turf Dimensions: 110x70

@ Ft. Lauderdale







Head Coach Adam Nowland

2012 SCHEDULE

5/19	@ Fraser Valley	9 p.m.
5/21		8 p.m.
5/23	North Sound	10 p.m.
5/30	Kitsap	10 p.m.
6/1	@ North Sound	10:30 p.r
6/6	Timbers U-23s	10 p.m.
8/8	@ Sounders U23	10:30 p.r
6/10	Fraser Valley	8 p.m.
3/15	@ Whitecaps U-23	10:30 p.r
6/16	@ Victoria	10 p.m.
6/20		10:30 p.r
3/27	Whitecaps U-23	10 p.m.
3/29	@ Kitsap	10:30 p.r
7/1	Sounders U23	8 p.m.
7/6		10 p.m.
7/11	Timbers U-23s	10 p.m.

HEAD COACH - ADAM NOWLAND
(360) 421-6527, adam.nowland@btinternet.com
GENERAL MANAGER - GARY WHITEHOUSE
(425)922-2617, gary@go-vsi.com
ATHLETIC TRAINER - MARIA GARSI
mgarsi@hotmail.com

Y	ear	League	W-L-T	Pts.	PO
20	011	PDL	3-8-5	14	
20	010	PDL	6-8-2	20	
20	009	PDL	10-3-3	33	Div. Fnl.

Contact Information:
Washington Crossfire
12525 Willows Road NE, Suite 100
Kirkland, WA 98034-8786
www.crossfiresoccer.org/USLPDL/
index_E.html
gary@go-vsi.com
P: (425)821-1741
F: (425)820-0702
Facebook: www.facebook.com/

home.php#!/pages/Washington-Crossfire/213598482057452

Twitter: @WACrossfirePDL Stadium: Redmond High School 17272 N.E. 104th St. Redmond, WA 98052 Capacity: 1,000 Surface: Turf

Dimensions - 120 x 65



WEST TEXAS SOCKERS





Head Coach Warren Cottle

2012 SCHEDULE

5/5	El Paso	8:30 p.m.
5/11	Austin	8:30 p.m.
5/24	New Orleans	8:30 p.m.
5/25	@ El Paso	10 p.m.
6/2	Texas	9 p.m.
6/7	Laredo	9 p.m.
6/9	@ El Paso	10 p.m.
6/14	@ New Orleans	8 p.m.
6/16	@ New Orleans	8 p.m.
6/28	@ Laredo	9:15 p.m.
6/30	@ Texas	
7/4	El Paso	9 p.m.
7/6	@ Austin	8:30 p.m.
7/7	@ Tevas	8:30 n m

9 p.m

OWNERS - E. MILES PRENTICE & BOB RICHMOND ASST GM - JEFF VONHOLLE (432)520-2255, jvonholle@midlandrockhounds.org GENERAL MANAGER - MONTY HOPPEL (432)520-2255, mhoppel@midlandrockhounds.org ASST GM/SALES - JAMIE RICHARDSON (432)520-2255, jrichardson@midlandrockhounds.org ASST GM/MEDIA RELATIONS - GREG BERGMAN (432)520-2255, gbergman@midlandrockhounds.org DIR. OF PUBLIC RELATIONS - BRIAN SMITH (432)520-2255, bsmith@midlandrockhounds.org ASST GM/OPERATIONS - RAY FIELDHOUSE (432)520-2255, rfieldhouse@midlandrockhounds.org

Year	League	W-L-T	Pts.	PO
2011	PDL	5-11-0	15	
2010	PDL	7-6-3	24	
2009	PDL	8-5-3	27	Div. Fnl.

Contact Information: 5514 Champions Drive Midland, TX 79706 www.wtusockers.com jvonholle@midlandrockhounds.org P. (432)520-2255 F. (432)520-8326 Facebook: www.facebook.com/pages/ West-Faxas-Sockers/180710881987850 Twitter: @WTXUSockers

Stadium: Grande Communications Stadium 718 Tradewinds Blvd. Midland, TX 79706 P: (432)520-2255 Capacity: 7,500 Surface: Turf Grass Dimensions: 120 x 67

7/12 Laredo

7/14 Texas



WEST VIRGINIA CHAOS





Head Coach Chris Grassie

GENERAL MANAGER - DAN ROLLINS

(304)552-1653, drollin2@csc.com

2012 SCHEDULE

Nashville	7 p.m.
Real Maryland	7 p.m.
Southern WV	5 p.m.
@ No. Virginia	5 p.m.
Carolina	7 p.m.
Virginia Beach	7 p.m.
@ Fredericksburg	6 p.m.
@ Southern WV	7 p.m.
@ Carolina	7 p.m.
@ Palmetto FC	4 p.m.
Palmetto FC	7 p.m.
Fredericksburg	7 p.m.
@ Nashville	7:30 p
No. Virginia	7 p.m.
@ Virginia Beach	TBD
@ Real Maryland	6 p.m.
	Real Maryland Southern WV ® No. Virginia Carolina Virginia Beach ® Fredericksburg ® Southern WV © Carolina ® Palmetto FC Palmetto FC Fredericksburg ® Nashville No. Virginia ® Virginia Beach

Year	League	W-L-T	Points	PO
2011	PDL	7-5-4	25	-
2010	PDL	6-9-1	19	-
2009	PDL	5-8-3	18	-
2008	PDL	1-8-7	10	
2007	PDL	3-11-2	10	
2006	PDL	6-7-3	21	
2005	PDL	5-10-1	16	
2003-04	PDL	7-27-2		

Contact Information: 216 Brooks Street Suite 201 Charleston, WV 25301 www.WestVirginiaChaosSoccer.com drollin2@csc.com P: (304)552-1653 F: (304)720-2311

Stadium: Schoenbaum Stadium Coonskin Park 2000 Coonskin Drive Charleston, WV 25301 P: (304)341-8000 Capacity: 2,000 Surface: Turf Dimensions: 120 x 75

Twitter: @wvachaos



WESTCHESTER FLAMES





Head Coach/GM **Gus Skoufis**

GENERAL MANAGER /HEAD COACH - GUS SKOUFIS

(917)741-8601, guss@westchesterflames.com

DIRECTOR OF OPERATIONS - GUS XIKIS

(516)315-1077, gusx@westchesterflames.com

PRESIDENT - KOSTAS MARANGOUDAKIS

(917)642-8883, kostas@westchesterflames.com

YOUTH ADMINISTRATOR - KATIA DE SOUZA

(914)804-7870, katia@westchesterflames.com

PUBLIC RELATIONS, MARIA MARKOULIS

(347)221-5585, maria@westchesterflames.com

2012 SCHEDULE

5/6	@ New Jersey	5 p.m.
	Brooklyn	7:30 p.m.
	Jersey	7:30 p.m.
5/20	@ Central Jersey	4 p.m.
5/26	Long Island	7:30 p.m.
6/2	Bermuda	7:30 p.m.
6/9	@ Long Island	7:30 p.m.
6/13	@ Jersey	8 p.m.
6/16	@ Baltimore	7 p.m.
6/23	Ocean City	7:30 p.m.
6/30	New Jersey	7:30 p.m.
7/5	@ Brooklyn	8 p.m.
7/7	Reading	7:30 p.m.
7/8	@ Ocean City	7 p.m.
7/11	Central Jersey	7:30 p.m.
7/15	@ Bermuda	6 p.m.

Year	League	W-L-T	Points	PO
2011	PDL	6-6-4	22	
2010	PDL	1-9-6	9	
2009	PDL	3-8-5	13	
2008	PDL	7-7-2	23	
2007	PDL	7-4-5	26	
2006	PDL	10-5-1	31	Semi.
2005	PDL	3-13-0	9	
99-04	USL-2/	61-44-9		

Contact Information: Westchester Flames PO BOX 36, New Rochelle, NY 10804 www.westchesterflames.com info@westchesterflames.com P: 1877-FLAMES3 F: (718)267-0282 Facebook: www.facebook.com/ westchesterflames Twitter: @WFlamesPR

Stadium: Skidelsky Field at City Park 5th Avenue & Potter Avenue New Rochelle, NY 10801 Surface: Turf Dimensions: 110 x 70



WESTERN MASS PIONEERS





Head Coach Federico Molinari

2012 SCHEDULE

	Seacoast	7:30 p.m
5/18	Boston	7:30 p.m
5/23	Vermont	7:30 p.m
5/26	@ Worcester	7 p.m.
6/2	Worcester	7:30 p.m
6/6	@ Worcester	7 p.m.
6/8	CFC Azul	7:30 p.m
6/15	Portland	7:30 p.m
6/16	@ CFC Azul	7:30 p.m
6/23	Ottawa	7:30 p.m
6/24	@ Portland	3 p.m.
6/28	@ Seacoast	7 p.m.
6/30	@ Boston	7 p.m.
7/6	CFC Azul	7:30 p.m
7/11	@ Vermont	7 p.m.
7/14	@ Ottawa	7 p.m.

TEAM PRESIDENT - CELSO CORREIA

(413)583-4814, cwmp97@aol.com **GENERAL MANAGER - GREG KOLODZIEY**

(413)583-4814, gregk@wmpioneers.com DIRECTOR OF OPERATIONS - STEVE SCOTT

(413)583-4814, steve.scott@wmpioneers.com GAME DAY OPERATIONS MANAGER - LUIS VITORINO

(413)583-4814, lfvitorino@yahoo.com

DIRECTOR OF MEDIA RELATIONS - BRANDON SMITH

(413)583-4814, info@wmpioneers.com

PDL HEAD COACH - FEDERICO MOLINARI

(413)583-4814, fmolinari@wmpioneers.com

U20 HEAD COACH - DENNIS GOMES

dgomes@wmpioneers.com

Year	League	W-L-T	Pts.	РО
2011	PDL	6-5-5	23	
2010	PDL	4-6-6	18	
2009	USL-2	6-9-5	23	
2008	USL-2	5-9-6	20	
2007	USL-2	7-7-6	27	
2006	USL-2	8-9-3	27	
2005	USL-2	13-3-4	43	

Contact Information: PO Box 457, Ludlow, Mass. 01056 www.wmpioneers.com

ops@wmpioneers.com P: (413)583-4814 F: (413)547-6225

Facebook: www.facebook.com/pages/ Western-Mass-Pioneers-Soccer-

Club/110346998986539 Twitter: @wmpioneers

Stadium: Lusitano Stadium 400 Winsor Street, Ludlow, Mass. 01056 P: (413)583-4814

Capacity: 6,500 Surface: Grass Dimensions: 120 x 75



WORCESTER HYDRA





Head Coach Elvis Comrie

PRESIDENT - PHONG LE

(774)317-8122, phong.le@hydrafc.com

FINANCIAL MANAGER - QUY LE

(774)232-9192, quy.le@hydrafc.com

MANAGING DIRECTOR - DMITRI STUNKIN

(508) 641-4639, dmitri.stunkin@hydrafc.com

GENERAL MANAGER - CRAIG SCRIVEN

(816) 255-8890, craig.scriven@hydrafc.com

DIRECTOR OF SALES/MARKETING - ANDY CLIVIO

(508)450-5633, andy.clivio@hydrafc.com

2012 SCHEDULE

5/5	Seacoast	7 p.m.
5/12	@ Boston	7 p.m.
5/19	Vermont	7 p.m.
5/26	Western Mass	7 p.m.
6/2	@ Western Mass	7:30 p.m.
6/3	@ Portland	6 p.m.
6/6	Western Mass	7 p.m.
6/9	@ CFC Azul	7:30 p.m.
6/17	Ottawa	7 p.m.
6/24	CFC Azul	7 p.m.
6/27	Portland	7 p.m.
6/30	@ Vermont	7 p.m.
7/1	@ Ottawa	3 p.m.
7/7	Boston	7 p.m.
7/11	@ Boston	7 p.m.
7/4 4		

INAUGURAL SEASON

Contact Information: 5 Pleasant St

Worcester, MA 01609 www.hydrafc.com info@hydrafc.com

P: (508)796-3808 Facebook: www.facebook.com/hydrafc

Twitter: @hydrafc

Stadium: Foley Stadium 305 Chandler St Worcester, MA 01602 Surface: Turf

Dimensions: 110 x 70



WSA WINNIPEG





Head Coach Eduardo Badescu

PRESIDENT/HEAD COACH - EDUARDO BADESCU

eduarso@world-soccer-academy.com

VICE PRESIDENT - CONSTANTIN IGNAT

cignat@wsawinnipeg.com

VICE PRESIDENT - WILLIAM ROSALES

wrosales@wsawinnipeg.com

DIR. OF BUSINESS DEVELOPMENT & OPS -- LEE HABER

Ihaber@wsawinnipeg.com

2012 SCHEDULE

5/12	@ Colorado	9 p.m.
5/13	@ Colorado	9 p.m.
5/19	St. Louis	8 p.m.
5/20	St. Louis	3 p.m.
5/25	@ Thunder Bay	7:30 p.m.
5/26	@ Thunder Bay	7:30 p.m.
6/1	Des Moines	8 p.m.
6/2	Des Moines	8 p.m.
6/7	@ Springfield	8:30 p.m.
6/8	@ Springfield	8:30 p.m.
6/11	@ Kansas City	8 p.m.
6/12	@ Kansas City	8 p.m.
6/16	Thunder Bay	8 p.m.
6/17	Thunder Bay	2 p.m.
7/13	Springfield	8 p.m.
7/14	Springfield	3 p.m.

Year	League	W-L-T	Pts.	РО
2011	PDL	3-12-1	10	-

Contact Information: 1411 Dudley Avenue Winnipeg, MB R3M 1P2 www.wsawinnipeg.com P: (204)477-0763 F: (204)477-0763 Twitter: @WSAWinnipeg

Stadium:

Winnipeg Soccer Federation 900 Waverly Street Winnipeg, Manitoba, R3M 1P2 P: TBC Capacity: 2,000 Surface: Turf Dimensions: 110 x 70













2011 W-LEAGUE CHAMPIONSHIP

SILVERBACKS CRUISE TO 15T W-LEAGUE TITLE

Gunning for their first W-League title in franchise history the Atlanta Silverbacks showed no signs of nervous energy at the 2011 W-League Championship Presented by Umbro. After appearing in the 2010 W-League Championship Weekend but failing to reach the final, Silverbacks coach Chris Adams' squad came to Seattle focused and on a mission.

"We weren't focused last year and this year we came into the weekend with a different

mentality," Adams said. "The girls have been outstanding and played so hard in these two games. Ottawa is an outstanding team but we came into this hungry."

While the Silverbacks were made to work harder than the final score of 6-1 on a Sunday afternoon at Starfire Sports Complex, their continuous work rate to win every ball, especially in the midfield, proved to be the key in winning their first title.

With 2011 W-League MVP Mallory Outerbridge in the attack, the Fury were successful all season at finding the back of the net. Chances were at a premium in the game, however, as Atlanta's back line stood strong and was up to the task from the first whistle. As in the semifinal, Megan Tomlinson got the Silverbacks off to a quick start. A corner kick was played long and sent back into the box where Tomlinson headed in her third goal of the tournament in just the ninth minute. And that was just the beginning.

Only four minutes later Rebecca Nolin forced Jasmine Phillips into a great save to keep the score line at 1-0. Ottawa came back into the game with Melissa Busque firing wide midway through the first half. Minutes later Atlanta went two up on a Susannah Dennis wonder strike from the left side of the box. Down two goals things did not get easier for the Fury as Courtney Wetzel received a straight red card for a foul in the box.



Alexa Newfield made no mistake from the spot and the rout was on.

Atlanta wanted one more before intermission and had two great chances to put the game out of reach but couldn't quite convert and the score line remained.

Ottawa came out in the second half with a vengeance and looking to pull off a remarkable comeback. Outerbridge was determined to lead the way and only four minutes in slotted home her league-leading 22nd goal of the season. Ottawa pushed forward but playing with 10 and two goals down was just too much. Dennis opened up a three-goal cushion five minutes later with her second of the game.

In unfamiliar territory Ottawa struggled to make headway through the Silverbacks defense. Nineteen minutes from time 2011 W-League Championship game MVP Tomlinson got her second. Out-racing the Fury back line she calmly finished past Phillips and had her second brace of the tournament. With the game all but over Atlanta added a sixth one minute from the final whistle as Sarah Bennett found space in the box to finish off a cross from close range.

Ottawa fought to the end but on this day it just wasn't enough as coach Chris Adams' side earned the title and head back to Atlanta with a championship in tow.



ATLANTA SILVERBACKS





Head Coach Chris Adams

OWNER - JOHN LATHAM

(404) 969-4900

PRESIDENT - MICHAEL OKI

(404) 969-4900, Michael.oki@atlantasilverbacks.com

GM/HEAD COACH - CHRIS ADAMS

(706) 974-3272, Chris.Adams@atlantasilverbacks.com

PR MANAGER - NEAL MALONE

(404) 969-4900, Neal.Malone@atlantasilverbacks.com

FINANCE MANAGER - DAVID SCAVONE

(404) 969-4900, David.Scavone@atlantasilverbacks.com

CAMP DIRECTOR - STEVE HUTTON

(404) 969-4900, Steve. Hutton@atlantasilverbacks.com

2012 SCHEDULE

5/18	Central SC	7 p.m.
5/25	Tampa	7 p.m.
6/1	FC Jax	7 p.m.
6/2	Central SC	7 p.m.
6/10	@ FC Jax	2 p.m.
6/15	Tampa	7 p.m.
6/16	@ Charlotte	5:30 p.r
6/22	Charlotte	7 p.m.
6/23	@ Central SC	6:30 p.r
7/7	@ Tampa	6 p.m.
7/8	@ FC Jax	4:30 p.r
7/14	@ Charlotte	5:30 p.r

	Year	League	W-L-T	Points	PO
I	2011	W-League	9-1-0	26	Champs
I	2010	W-League	7-2-1	22	Semi.
I	2009	W-League	10-1-1	31	Cnf. Semi.
I	2008	W-League	13-0-1	40	Cnf. Semi.
ĺ	2007	W-League	9-2-1	28	Final
I	2006	W-League	6-7-1	19	
ĺ	2005	W-League	8-5-1	25	

Contact Information:
3299 Northcrest Road, Suite 200,
Atlanta, GA 30340
www.atlantasiliverbacks.com
info@atlantasiliverbacks.com
P: (404)969-4900
F: (770)498-4297
Facebook: www.facebook.com/
atlantasiliverbacks
Twitter: @ATLSiliverbacks

Stadium: Atlanta Silverbacks Stadium 3200 Silverbacks Way Atlanta GA 30340 Phone: 404-969-4900 Capacity 5,000 Surface: Turf Dimensions: 112 X 72



CENTRAL SC COBRAS





Head Coach Sandy Burris

2012 SCHEDULE

5/12 @ Tampa 7:30 p.m. 5/18 @ Atlanta 7 p.m.

5/20 FC Jax 3 p.m. 5/26 Charlotte 6:30 p.m.

6/2 @ Atlanta 7 p.m. 6/4 FC Jax 3 p.m.

6/15 Charlotte 6:30 p.m. 6/23 Atlanta 6:30 p.m.

6/30 Tampa 6:30 p.m.

7/7 @ Charlotte 5:30 p.m. 7/14 @ Tampa 7 p.m.

7/15 @ FC Jax 4:30 p.m.

DIRECTOR - EWELL GORDON

(803)661-9802, egordon@optimalphysicalperformance.com

GENERAL MANAGER - TERESA GORDON

(803)661-9668, tgordon@optimalphysicalperformance.com

SALES AND PROMOTION - CHRIS FRESCO

salesandpromotions@centralsccobras.com

ASSISTANT SALES AND PROMOTION - ERIN MINION

em salesandpromotions@centralsccobras.com

MARKETING/MERCHANDISING - MALLORY PHILLIPS

marketing@centralsccobras.com

PUBLIC/MEDIA RELATIONS - VICKI MAY WORKMAN

publicrelations@centralsccobras.com

INAUGURAL SEASON

Contact Information: 720 Old Clemson Road Suite E, Columbia SC, 29229 www.centralsccobras.com admin@centralsccobras.com

P: (803)661-9668 F: (866)941-5292

Facebook: www.facebook.com/ CentralSCCobras Twitter:@CentralSCCobras

Stadium:

Stadium:
Younts Soccer Stadium
Columbia College
Carola Street, Columbia SC, 29203
Surface: Grass

Dimensions: 120 x 70



CHARLOTTE LADY EAGLES





Head Coach Lee Horton

PRESIDENT - PAT STEWART

pstewart@maisoccer.com

GENERAL MANAGER - JEREMY AUYER

jauver@charlotteeagles.com

MARKETING/COMMUNICATIONS - BENJAMIN RESSLER

bressler@charlotteeagles.com

OPERATIONS MANAGER - ALLAN COURTRIGHT

acourtright@charlotteeagles.com

2012 SCHEDULE

5/11	Tampa	5:30 p.m
5/19	FC Jax	7 p.m.
5/26	@ Central SC	6:30 p.m
6/2	FC Jax	7 p.m.
6/6	@ Tampa	7 p.m.
	@ Tampa	7 p.m.
6/8	@ FC Jax	7 p.m.
6/15	@ Central SC	6:30 p.m
6/16	Atlanta	5:30 p.m
6/22	@ Atlanta	7 p.m.
7/7	Central SC	5:30 p.m
7/14	Atlanta	5:30 p.m

Year	League	W-L-T	Points	PO
2011	W-League	6-2-2	20	Conf. Fnl.
2010	W-League	5-3-2	17	Cnf. Fnl.
2009	W-League	6-3-3	21	Cnf. Fnl.
2008	W-League	11-2-1	34	Cnf. Semi.
2007	W-League	8-2-2	26	
2006	W-League	10-4-0	30	Semi.
00-05	W/W-2	51-11-2		

Contact Information: 1020 Crews Road Suite #N Matthew, NC 28105 www.charlotteeagles.com info@charlotteeagles.com P: (704)841-8644 F: (704)841-8652 Facebook: www.facebook.com/ pages/Charlotte-Eagles-Soccer-Club/108094648504

Stadium: Charlotte Christian Academy 7301 Sardis Road Charlotte, NC 28270 Capacity: 1,500 Surface: Turf Dimensions: 120 x 70



COLORADO RAPIDS WOMEN



Head Coach Daniel Clitnovici

CO FOUNDER/OWNER - AMY SNIDER (970)484-4653, amy@forcesoccer.org GENERAL MANAGER - CAYLA DEACON

(970)402-8140, Cayla@forcesoccer.org PUBLIC RELATIONS - MISHELLE BAUN (970)484-4653, mishellebaun@comcast.net

REGISTRAR - TBD

(970)484-4653, registrar@forcesoccer.org

2012 SCHEDULE

5/26	Victoria	6:30 p.m
6/1	@ Vancouver	10 p.m.
6/3	@ Victoria	5 p.m.
6/4	@ Seattle	10:30 p.
6/8	Pali	8 p.m.
6/14	Santa Clarita	8 p.m.
6/20	Colorado Rush	6:30 p.m
6/24	Los Angeles	3 p.m.
6/30	Seattle	6:30 p.m
7/6	@ Pali	8 p.m.
7/7	@ Santa Clarita	10 p.m.
7/9	@ Los Angeles	9 p.m.
7/11	@ Colorado Rush	9:30 p.m
7/15	Vancouver	3 p.m.

Year	League	W-L-T	Points	PO
2011	W-League	3-9-2	11	
2010	W-League	2-3-5	7	
2009	W-League	4-2-6	18	Cnf. Fnl.
2008	W-League	3-6-3	12	
2007	W-League	4-7-1	13	
2006	W-League	3-7-2	11	
2005	W-League	2-11-1	7	
97-05	W-League	36-73-7	1	

Contact Information: P.O. Box 2478, Fort Collins, Colorado 80522 www.forcesoccer.org P: (970)484-4653 Facebook: www.facebook.com/ coloradoforcefc

Stadium: Dick's Sporting Goods Park 6000 Victory Way, Commerce City, CO 80022 Surface: Grass Dimensions: 120 x 80



COLORADO RUSH





Head Coach Erik Bushey

OWNER - JIM MARTIN

(303)898-1521, jimmartin@totalortho.net

HEAD COACH - ERIK BUSHEY

(303)986-5200, ebushey@coloradorush.com GENERAL MANAGER - DOMINIQUE HOECHERL

(303)986-5200. dhoecherl@coloradorush.com

PROGRAM ADMIN/TRAVEL COORDINATOR - HOLLY SCHULZ

(303)986-5200, hschulz@rushsoccer.com

PR/COMMUNICATIONS OFFICER - ADAM LOGAN

(303)986-5200, alogan@coloradorush.com
DIRECTOR OF MARKETING/SPONSORSHIPS - LAURA MARTIN

(303)941-9386, Imartincoloradorushsoccer@gmail.com

2012 SCHEDULE

5/16	@ Victoria	10 p.m.
5/18	@ Vancouver	10:30 p.r
5/24	Victoria	9:30 p.m
5/31	@ Seattle	10 p.m.
6/10	Pali	2 p.m.
6/16	Santa	Clarita
6/20	@ Colo. Rapids	6:30 p.m
6/22	Los Angeles	9:30 p.m

7/1 Seattle 3 p.m. 7/4 @ Santa Clarita 7 p.m. 7/6 @ Los Angeles 10 p.m. 7/8 @ Pali 5 p.m. 7/11 Colo. Rapids 9:30 p.m. 7/13 Vancouver 9:30 p.m.

W-L-T **Points** PO Year League 2010 W-League 2-2-6

Contact Information: 8101 South Shaffer Pky., Suite 101 Littleton, CO 80127

www.coloradorush.com dhoecherl@coloradorush.com P: (303)986-5200

F: (303)986-5222 Facebook: www.facebook.com/

RushSoccer Twitter: @WearetheRush

Stadium: Valor Christian High School 3775 Grace Blvd. Highlands Ranch, CO 80121 Surface: Turf

Dimensions: 120 x 65





D.C. UNITED WOMEN





Head Coach Michael Jorden

OWNER - WILLIAM LYNCH

bill.lvnch@dcunitedwomen.com GENERAL MANAGER - CHRIS HUMMER

(703)801-6020 (m), chris.hummer@dcunitedwomen.com

SALES - JOHN LOY

(202)412-2188 (m), john.lov@dcunitedwomen.com

TICKET OFFICE

(240)813-2695, tickets@dcunitedwomen.com

MEDIA RELATIONS

(240)813-2695, media@dcunitedwomen.com

2012 SCHEDULE

5/19	Virginia Beach	7 p.m.
5/27	Northern Virginia	7 p.m.
5/31	@ Dayton	7:30 p.n
6/2	@ Dayton	5:30 p.n
6/9	@ Fredericksburg	2 p.m.
6/16	@ Northern Virginia	7 p.m.

Fredericksburg 7:30 p.m. Virginia Beach 6/23 7 p.m. @ Northern Virginia 7 p.m. 6/26

Fredericksburg 5 p.m. 7/7 Dayton 7 p.m. 7/14 @ Virginia Beach 8 p.m.

Year	League	W-L-T	Points	PO
2011	W-League	5-3-2	20	1

Contact Information: 18031 Central Park Circle Boyds, MD 20841 www.dcunitedwomen.com dcuw@dcunitedwomen.com P: (240)813-2695

F: (800)879-0086 Facebook: www.facebook.com/ dcuwomen

Twitter: @dcuwomen

Stadium:

Maryland SoccerPlex Stadium 18031 Central Park Circle Boyds, Maryland 20841 Capacity: 5,500 Surface: Grass

Dimension: 120 x 75



DAYTON DUTCH LIONS





Head Coach TBD

BUSINESS MANAGER - KOEN DRIESSEN (937)760-6067, k.driessen@daytondutchlionsfc.com ASSISTANT MANAGER - SID VAN DRUENEN (937)219-4757, s.vandruenen@daytondutchlionsfc.com

2012 SCHEDULE

5/26 @ Virginia Beach

5/31	D.C. United	7:30 p.n
6/2	D.C. United	5:30 p.n
6/9	Virginia Beach	5:30 p.n
6/12	@ Virginia Beach	5:30 p.n
6/14	@ Fredericksburg	6 p.m.
6/23	Fredericksburg	5:30 p.n
6/29	Northern Virginia	5:30 p.n
7/1	Northern Virginia	6 p.m.
7/7	@ D.C. United	7 p.m.
7/9	@ Fredericksburg	6 p.m.

7/11 @ Northern Virginia 7 p.m.

Year	League	W-L-T	Points	PO
2011	W-League	5-3-2	17	

Contact Information: 8 E. Franklin St. Bellbrook, OH 45305 www.dutchlionsfc.com s.vandruenen@daytondutchlionsfc.com P: (937)310-1066 F: (937)310-1197

Facebook: www.facebook.com/#!/ DaytonDutchLionsFC Twitter: @DaytonDutchLions

Stadium:
Miami Valley South Stadium
3737 Upper Bellbrook Road
Bellbrook, OH 45305-9701
Capacity: 4,000
Surface: Turf
Dimensions: 120 x 65
Capacity: 500
Turf: 11 0 x 70



FC JAX DESTROYERS





Head Coach Marc Osterberg

GENERAL MANAGER - JENNIFER KAMMERER

kammerer227@hotmail.com
CHAIRMAN – GONZALO TRONCOSO
CO-CHAIRMAN – GARY MCKINLEY
HEAD COACH – MARC OSTERBERG

2012 SCHEDULE

5/19 @ Charlotte 5/20 @ Central SC 7 p.m. 3 p.m. @ Atlanta 6/1 7 p.m. @ Charlotte 7 p.m. 6/2 @ Central SC 3 p.m. 6/8 Charlotte 7 p.m. 6/10 Atlanta 2 p.m. 6/17 Tampa 7 p.m. 6 p.m. 6/23 @ Tampa Tampa 7 p.m. 7/8 Atlanta 4:30 p.m. 7/15 Central SC 4:30 p.m.

INAUGURAL SEASON

Contact Information: 4600 Touchton Road East, Suite 1150, Jacksonville, FL, 32246 www.jaxdestroyers.com executivedirector@jaxdestroyers.com P: (904)686-2681 F: (904)680-1289 Facebook: www.facebook.com/

JaxDestroyers
Twitter: @JAXDestroyers

Stadium: Jacksonville University Soccer Stadium 2800 University Boulevard North, Jacksonville, FL, 32211 Surface: Grass Dimensions: 112 x 72



FREDERICKSBURG IMPACT





Head Coach Jen Woodie

2012 SCHEDULE

@ Northern Virginia 7 p.m.

2 p.m.

2 p.m.

6 p.m.

8 p.m.

5 p.m.

5 p.m.

6 p.m.

7:30 p.m.

5:30 p.m.

5:30 p.m.

Northern Virginia

Virginia Beach

D.C. United

6/16 @ Virginia Beach

Virginia Beach

7/14 @ Northern Virginia 5 p.m.

6/20 @ D.C. United

6/23 @ Dayton 7/1 @ D.C. United

Dayton

5/20

6/2

6/9

7/8

6/14 Dayton

ASSISTANT W-LEAGUE COACH & GM - PETE CINALLI

Fasagm@fasasoccer.org

OPERATIONS MANAGER - CHUCK PERRIN

cperrin@fasasoccer.org

DIR. OF MEDIA & PUBLIC RELATIONS - MARK BUSHMAN

soccertalk@hotmail.com

OFFICE MANAGER - JULIE MCKEEN

fasaofficemanager@yahoo.com

Year	League	W-L-T	Points	PO
2011	W-League	2-7-1	7	

Contact Information:

3411 Shannon Park Drive, Suite 102 Fredericksburg, VA 22408

www.fasasoccer.org fasaofficemanager@yahoo.com

P: (540)368-5425 F: (866)239-7608

Facebook: www.facebook. com/pages/Fredericksburg-

Impact/226028477412343?v=info Twitter: @fasasoccer

Stadium:

Battleground Soccer Stadium Hanover Street Fredericksburg, VA 22401 P: (540)368-5425 Capacity: 850

Surface: Grass Dimensions: 120 x 74



HAMILTON FC RAGE





Head Coach Joe Moscato

REGISTRAR/OPERATIONS - KAREN MCCONNELL

P: (905)510-0317, F: (905)847-0655, info@hamiltonfc.com

2012 SCHEDULE

5/18	London	8 p.m.
5/23	Rochester	7 p.m.
5/27	Ottawa	4 p.m.
6/3	@ Toronto	4 p.m.
6/6	@ Rochester	7 p.m.
6/17	Laval	4 p.m.
6/22	@ Quebec City	7 p.m.
6/24	@ Laval	3 p.m.
6/30	@ Ottawa	7 p.m.
7/8	Quebec City	1 p.m.
7/11	@ London	7 p.m.
7/15	Toronto	3 n m

Year	League	W-L-T	Points	РО
2011	W-League	3-7-2	11	
2010	W-League	1-11-0	3	
2009	W-League	3-9-2	11	
2008	W-League	5-6-3	18	
2007	W-League	2-10-0	6	
2006	W-League	6-5-1	19	

Contact Information: 1185 Stonechurch Road East Hamilton, Ontario, Canada L8W 2C6 www.hamiltonfc.com info@hamiltonfc.com P: (905)389-5090

F: (905)388-0711 Facebook: www.facebook.com/

Facebook: www.facebook.cor OfficialHamiltonFC Twitter: @Hamiltonfc_USL

Stadium:
Ron Joyce Stadium
McMaster University
1280 Main Street West
Hamilton, Ontario L8S 4L8
Surface: Turf
Dimensions: 110 x 72



LA STRIKERS





Head Coach Demian Brown

GENERAL MANAGER - REBECCA NEUREN (818)751-3277, mgmt.@lastrikersfc.com

2012 SCHEDULE

5/13	Pali	9 p.m.
5/27	Santa Clarita	9 p.m.
5/30	@ Pali	10 p.m.
6/8	Victoria	10 p.m.
6/13	@ Vancouver	10:30 p.i
6/15	@ Victoria	10 p.m.
6/17	@ Seattle	7 p.m.
6/22	@ Colo. Rush	9:30 p.m
6/24	@ Colo. Rapids	3 p.m.
6/29	Vancouver	10 p.m.
7/6	Colo. Rush	10 p.m.
7/9	Colo. Rapids	9 p.m.
7/13	Seattle	10 p.m.
7/15	@ Santa Clarita	10 p.m.

Year	League	W-L-T	Points	PO
2011	W-League	4-9-1	13	

Contact Information: 225E Broadway Suite 306B Glendale CA, 91205 www.lastrikersfc.com mgmt.@lastrikersfc.com P. (818) 751-3277 F; (818) 536-74969 Facebook: www.facebook.com /lastrikersfc

Stadium:
Jack Kemp Stadium
Occidental College
1600 Campus Rd.
Los Angeles, CA 90041
Surface: Turf
Dimensions 120 x 53 1/3



LAVAL COMETS





Head Coach Lyonel Joseph

GENERAL MANAGER - PHILIPPE CIARLO 450-975-8639 ext.2231, pciarlo@multi-sports.ca BUSINESS DEVELOPMENT - JERRY COLATRELLA 514-294-1175

2012 SCHEDULE

5/26	@ London	1 p.m.
5/27	@ Toronto	1 p.m.
6/2	London	3 p.m.
6/10	Toronto	3 p.m.
	@ Rochester	5 p.m.
6/17	@ Hamilton	4 p.m.
6/20	@ Ottawa	7 p.m.
6/24	Hamilton	3 p.m.
6/29	Quebec City	1 p.m.
7/4	Ottawa	7:30 p.r
7/11	@ Quebec City	7 p.m.
7/14	Rochester	3 n m

Year	League	W-L-T	Points	PO
2011	W-League	6-4-1	20	Div. Semi.
2010	W-League	6-3-3	21	
2009	W-League	7-6-1	22	
2008	W-League	9-4-1	28	Div. Semi.
2007	W-League	7-4-1	22	
2006	W-League	6-3-3	21	

Contact Information: 955, Bois-de-Boulogne Avenue Laval, Quebec H7N4G1 www.lavalcometes.com pciarlo@multi-sports.ca P: (450)975-8639 F: (450)975-4971 Twitter: @LavalCometes

Stadium: Centre Sportif Bois-de-Boulogne 955 Ave. Bois-de-Bouogne Laval, Québec, Canada H7N 4G1 P; (450)975-8639 Capacity: 1,200 Surface: Turf Dimensions: 105 x 65



LONDON GRYPHONS





Head Coach Aaron Lauterbach

MARKETING MANAGER - MELISSA SMITH GAME DAY OPERATIONS - CARRIE MCEACHERN HEAD COACH - AARON LAUTERBACH atlauterbach@gmail.com

2012 SCHEDULE

5/18	@ Hamilton	8 p.m.
5/26	Laval	1 p.m.
6/1	@ Quebec City	7 p.m.
6/2	@ Laval	3 p.m.
6/9	@ Ottawa	7 p.m.
6/16	Quebec City	1 p.m.
6/20	Toronto	7 p.m.
6/23	Ottawa	1 p.m.
6/29	Rochester	7 p.m.
7/4	@ Toronto	11 a.m
7/7	@ Rochester	4 p.m.
7/11	Hamilton	7 p.m.

ı	Year	League	W-L-T	Points	PO
	2011	W-League	1-8-3	6	
	2010	W-League	1-9-2	5	
ı	2009	W-League	3-9-2	11	
ı	2008	W-League	3-9-2	11	
ı	2007	W-League	4-8-0	12	
İ	2006	W-League	4-9-1	13	
l	2005	W-League	8-4-2	26	
	2004	W-League	1-2-0	3	

Contact Information: 75 Greenbrier Crescent London, Ontario, N6J 3X7 www.londongryphonsoccer.com atlauterbach@gmail.com P: (519)860-4988 F: (519)861-7050

Facebook: www.facebook.com/pages/ London-Gryphons/172619992840860 Twitter: @LondonGryphons

Stadium: North London Stadium 75 Greenbrier Crescent, London, ON N6J3X7 Surface: Grass Dimensions: 120 x 75



LONG ISLAND ROUGH RIDERS





Head Coach Steve Cadet

PRESIDENT - PETER ZARATIN

(516)622-3900 ext 20, pzaratin@globallsportscenters.com
VICE PRESIDENT - FLAVIO FERRI

(516)622-3900 ext 15, fferri@liroughriders.com

FACILITY DIRECTOR - MEGHAN FREY

(516)622-3900 ext 18, mfrey@globallsportscenters.com

DIR. OF MEDIA & TICKET SALES - PATRICIA ARICO-FASCE

(516)622-3900 ext 14, paricofasce@liroughriders.com

JRR ADMINISTRATOR - BRITTANY ROSS

(516)622-3900 ext 19, bross@liroughriders.com

2012 SCHEDULE

5/12	@ NJ Rangers	3 p.m.
5/20	@ NJ Rangers	3 p.m.
5/31	NJ Wildcats	7 p.m.
6/2	@ New York	4 p.m.
6/9	North Jersey	5 p.m.
6/14	@ NJ Wildcats	8 p.m.
6/17	New York	5 p.m.
6/20	@ North Jersey	8 p.m.
6/23	@ NJ Wildcats	4 p.m.
6/30	NJ Rangers	5 p.m.
7/8	New York	5 p.m.
7/14	North Jersey	5 p.m.

Year	League	W-L-T	Points	PO
2011	W-League	7-1-2	23	Conf. Semi.
2010	W-League	7-5-0	21	
2009	W-League	6-7-1	19	
2008	W-League	9-3-2	29	Cnf. Semi.
2007	W-League	5-7-2	17	

Contact Information: 1425 Old Country Road Bld. A Plainview, NY 11803 www.liroughriders.com info@liroughriders.com P: (516)622-3900 F: (516)622-3901 Facebook: www.facebook.com/ LIRoughRidersSoccer Twitter: @LIRoughRiders

Stadium: Cy Donnelly Stadium 275 Wolf Hill Road South Huntington, NY 11746 P: (631)271-2020 Capacity: 2,000 Surface: Turf Dimensions: 120 x 70







Head Coach Kieran Patrick

GENERAL MANAGER/ASST COACH - AARON BALBER (201) 602-5239 abalber71@gmail.com

VICE PRESIDENT - KELLEY URNIASZ (201)787-5413 njrfc@hotmail.com

2012 SCHEDULE

5/12	Long Island	3 p.m.
	Long Island	3 p.m.
5/26	New York	3 p.m.
6/2	NJ Wildcats	3 p.m.
6/6	@ NJ Wildcats	8 p.m.
6/16	North Jersey	3 p.m.
6/23	@ New York	4 p.m.
6/27	@ North Jersey	8 p.m.
6/30	@ Long Island	5 p.m.
7/7	@ North Jersey	4 p.m.
7/12	@ NJ Wildcats	7:30 p.
7/15	New York	3 p.m.

Year	League	W-L-T	Points	PO
2011	W-League	0-9-1	0	
2010	W-League	4-8-0	12	

Contact Information: PO Box 501, Flanders NJ 07836 www.njrangersfc.com njrfc@hotmail.com P: (201)602-5239 Facebook: www.facebook.com/

Facebook: www.facebook.com/ njrangers Twitter: @NJRangers

Stadium: Morris Catholic HS 200 Morris Avenue Denville, NJ, 07834 Capacity: 3,000 Surface: Turf Dimensions: 120 x 75



NEW JERSEY WILDCATS





Head Coach Kevin McDermott

DIRECTOR OF OPERATIONS - JOSIE FEDAK (732)539-6099

2012 SCHEDULE

5/19	@ New York	4 p.m.
5/23	North Jersey	8:15 p.n
5/30	@ North Jersey	8 p.m.
5/31	@ Long Island	7:30 p.n
6/2	@ NJ Rangers	3 p.m.
6/6	NJ Rangers	8 p.m.
6/14	Long Island	8 p.m.
6/23	Long Island	4 p.m.
6/30	New York	4 p.m.
7/11	@ North Jersey	8 p.m.
7/12	NJ Rangers	7:30 p.n
7/14	New York	4 n m

Year	League	W-L-T	Points	РО
2011	W-League	6-1-3	20	Cnf. Semi.
2010	W-League	7-4-1	22	Cnf. Semi.
2009	W-League	7-6-1	22	
2008	W-League	2-10-2	8	
2007	W-League	5-5-4	19	Cnf. Semi.
2006	W-League	14-0-0	42	Cnf. Fnl.
2005	W-League	13-1-0	39	Champs
96-04	W-League	45-63-1		

Contact Information:
16 Doreen Drive
Oceanport, NJ 07757
www.njwildcats.com
njwildcats1996@aol.com
P: (732)720-9163
F: (732)298-7619
Facebook: www.Facebook.com/#!/
pages/NJWildcats1/86667831346636
Twitter: @NJWildcats19

Stadium: The College of New Jersey 2000 Pennington Road Ewing, NJ 08628 P: (732)720-9163 Capacity: 10,000 Surface: Turf Dimensions: 120 x 80



NEW YORK MAGIC





Head Coach Nino DePasquali

PRESIDENT/GM - LYNDELLE T. PHILLIPS

(212)447-0932 • tolliverlp@aol.com

HEAD COACH - NINO DEPASQUALI magiccoach@aol.com

COMMUNITY COORDINATOR - ANDY SPIROS

2012 SCHEDULE

5/19	NJ Wildcats	4 p.m
5/26	@ NJ Rangers	3 p.m
6/2	Long Island	4 p.m
6/7	@ North Jersey	8 p.m
6/17	@ Long Island	5 p.m
6/23	NJ Rangers	4 p.m
6/24	North Jersey	4 p.m
6/30	@ NJ Wildcats	4 p.m
7/1	North Jersey	4 p.m
7/8	@ Long Island	5 p.m
7/14	NJ Wildcats	4 p.m
7/15	@ NJ Rangers	3 p.m

Year	League	W-L-T	Points	PO
2011	W-League	3-6-1	10	-
2010	W-League	3-9-0	9	1
2009	W-League	1-10-3	6	
2008	W-League	3-7-4	13	
2007	W-League	1-10-3	6	
2006	W-League	4-8-2	14	
97-05	W-League	52-57-6		

Contact Information: 165 East 32nd Street Suite 4-E New York, NY 10016 www.nymagicsoccer.com P: (212)447-0932 F: (212)447-0932 magiccoach@aol.com Twitter: @nymagicsoccer

Stadium: Somers High School 120 Primrose Street Lincolndale, NY 10540 P: (646)641-9250 Capacity: 3,500 Turf: 125 x 75



NORTH JERSEY VALKYRIES





Head Coach Mark White

GENERAL MANAGER/HEAD COACH - MARK WHITE

(973)696-9199, mwhite@tsfacademy.com

2012 SCHEDULE

5/23	@ INJ WIIDCATS	8:15 p.m
5/30	NJ Wildcats	8 p.m.
6/7	New York	8 p.m.
6/9	@ Long Island	5 p.m.
6/16	@ NJ Rangers	3 p.m.
6/20	Long Island	8 p.m.
6/24	@ New York	4 p.m.
6/27	NJ Rangers	8 p.m.
7/1	@ New York	4 p.m.
	NJ Rangers	4 p.m.
7/11	NJ Wildcats	8 p.m.
7/14	@ Long Island	5 p.m.

Year	League	W-L-T	Points	PO
2011	W-League	3-4-3	12	
2010	W-League	0-12-0	0	

Contact Information:
60 Dartmouth Road
Wayne, NJ 07470
www.niyalkyries.com
P: (973)696-9199
Facebook: www.facebook.com/
NorthJerseyValkyries
Twitter: @NJValkyries

Stadium: DePaul Catholic High School 1512 Alps Road Wayne, NJ 07470 P: (973)694-3702 Capacity: 2,500 Surface: Turf Dimensions: 110 x 65



NORTHERN VIRGINIA MAJESTICS





Head Coach Marie Schweitzer

GENERAL MANAGER - TIM SCHWEITZER

Majestics@novafc.org

DIRECTOR OF PLAYER DEVELOPMENT - REMY DUCOTE

Majesticsplayerdir@novafc.org

DIRECTOR OF SUPER Y-LEAGUE - MARIE SCHWEITZER

Majesticsyleague@novafc.org

2012 SCHEDULE

5/19	@ Fredericksburg	2 p.m.
5/27	@ D.C. United	7 p.m.
3/1	@ Virginia Beach	7 p.m.
3/2	Fredericksburg	7 p.m.
3/16	D.C. United	7 p.m.
3/20	@ Virginia Beach	7 p.m.
3/26	D.C. United	7 p.m.
3/29	@ Dayton	5:30 p.m
7/1	@ Dayton	6 p.m.
7/7	Virginia Beach	7 p.m.
7/11	Dayton	7 p.m.
7/14	Fredericksburg	5 p.m.

Year	League	W-L-T	Points	РО
2011	W-League	0-9-1	1	
2010	W-League	2-8-0	6	
2009	W-League	1-10-1	4	
2008	W-League	3-6-5	14	
2007	W-League	7-6-1	22	Cnf. Semi.
2006	W-League	5-9-0	15	Cnf. Semi.
99-05	W-League	30-55-4		

Contact Information: 4222 Fortuna Center Plaza #210 Dumfries, VA 22025 www.novafc.org Majestics@novafc.org P: (703)680-6562 F: (703)590-6202

Stadium:

George Hellwig Memorial Park 14420 Bristow Road Manassas, VA 20112 Capacity: 4,000 Dimenstions: 120 x 70 Surface: Turf



OTTAWA FURY





Head Coach Dominic Oliveri

PRESIDENT/CEO - JOHN PUGH

(613)235-3879 johnpugh@sympatico.ca

DIRECTOR OF OPERATIONS - MELANIE RUTHERFORD

Bus.(613)235-3879, Cell. (613)812-1410, mrutherford@bellnet.ca **HEAD COACH - DOMINIC OLIVERI**

(613)282-0445

ASSISTANT COACH - KWESI LONEY

(613)769-7854

DIR. OF MARKETING & COMMUNICATIONS - GRAEME IVORY

(613)235-3879, graeme.ivory@gmail.com

2012 SCHEDULE

5/26	@ Rochester	3 p.m.
5/27	@ Hamilton	4 p.m.
6/2	Rochester	3 p.m.
6/9	London	7 p.m.
6/13	@ Quebec City	7 p.m.
6/20	Laval	7 p.m.
6/23	@ London	1 p.m.
6/24	@ Toronto	1 p.m.
6/30	Hamilton	7 p.m.
7/4	@ Laval	7:30 p.m.
7/7	Toronto	3 p.m.
7/15	Quebec City	3 p.m.

Year	League	W-L-T	Points	PO
2011	W-League	12-0-0	36	Final
2010	W-League	8-1-3	27	Cnf. Fnl.
2009	W-League	11-1-2	35	Semi.
2008	W-League	13-1-0	39	Cnf. Fnl.
2007	W-League	11-0-1	34	Cnf. Fnl.
2006	W-League	10-1-1	31	Final
00-05	W-League	53-20-9		

Contact Information: 458 MacLaren St. Floor 2 Ottawa ON K1R 5K6 Canada www.ottawafurv.com info@ottawafurv.com P: (613)235-3879 F: (613)567-3879 Facebook: www.facebook.com/ OttawaFurySC Twitter: @OttawaFurySC

Stadium:

Algonquin College Soccer Complex 1385 Woodroffe Ave. Ottawa, ON. K2G 1V8 Capacity: 2,000 Surface: Turf Dimensions: 110 x 70







Head Coach Charlie Naimo

VP OF SOCCER/ COACH - CHARLIE NAIMO (908)720-2998, charlie@bluessoccerclub.com OPERATIONS/PLAYER MANAGER - TRACY CORBIN (732)379-2485, tracy@bluessoccerclub.com

2012 SCHEDULE

5/13	@ Los Angeles	9 p.m.
5/20	@ Santa Clarita	8 p.m.
5/30	Los Angeles	10 p.m
6/2	Santa Clarita	7 p.m.
6/6	Victoria	10 p.m
6/8	@ Colo. Rapids	8 p.m.
6/10	@ Colo. Rush	2 p.m.
6/20	@ Seattle	10 p.m
6/22	@ Victoria	10 p.m
6/24	@ Vancouver	3 p.m.
6/27	Vancouver	10 p.m
7/6	Colo. Rapids	8 p.m.
7/8	Colo. Rush	5 p.m.
7/15	Coattle	6 n m

Year	League	W-L-T	Points	PO
2011	W-League	7-1-6	27	-
2010	W-League	3-4-3	12	Cnf. Fnl.
2009	W-League	9-0-3	30	Champs
2008	W-League	12-0-0	36	Champs

Contact Information: 801 East Chapman Ave. Suite 101 Fullerton, CA 92832 www.bluessoccerclub.com Charlie@bluessoccerclub.com Tracy@bluessoccerclub.com P: (310)264-4649 F: (310)315-2886 Facebook:www.facebook.com/ PallBluesSoccer

Stadium:
Palisades Charter High School
Stadium-by-the-Sea
15777 Bowdoin Street
Pacific Palisades, CA. 90272
P; (310)867-0977
Capacity 2,200
Surface: Turf
Dimensions: 110 x 65

Twitter: @paliblues



QUEBEC CITY AMIRAL





Head Coach Samir Ghrib

DIRECTOR OF OPERATIONS - JEAN-PASCAL LADROUE COMMUNICATIONS MANAGER - STÉPHANE ALAIN

(418)527-2131, stephane@485marketing.com

HEAD COACH - SAMIR GHRIB

(418)929-4799, sghrib@videotron.ca

GAME OPERATIONS - JEAN-PHILIPPE PROVOST

(418)254-2877, jpprovost@arsq.qc.ca

2012 SCHEDULE

3 p.m.

3 p.m.

5/26 @ Rochester

5/2/	@ Hamilton	4 p.m.
6/2	Rochester	3 p.m.
6/9	London	7 p.m.
6/13	@ Quebec City	7 p.m.
6/20	Laval	7 p.m.
6/23	@ London	1 p.m.
6/24	@ Toronto	1 p.m.
6/30	Hamilton	7 p.m.
7/4	@ Laval	7:30 p.
7/7	Toronto	2 n m

Year	League	W-L-T	Points	PO
2011	W-League	6-5-1	19	Cnf. Final
2010	W-League	6-4-2	20	
2009	W-League	9-4-1	28	Cnf. Semi.

Contact Information: 1173 Charest Ouest Quebec, QC G1N2C9 www.amiraldequebec.com P: (418)683-5686 F: (418)683-6860 Facebook: www.facebook.com/ amiralsc

Stadium:

Collège François-Xavier-Garneau 1660, Boulevard de l'Entente Québec, Québec, G1S 4S3 Phone: 418-688-8310 Capacity: 2,000 Surface: Turf Dimensions: 105 x 65

7/15 Quebec City



ROCHESTER RAVENS





Head Coach Steve Christenson

2012 SCHEDULE

4 p.m.

7 p.m.

3 p.m.

7 p.m.

3 p.m.

7 p.m.

5 p.m.

7 p.m.

7 p.m.

4 p.m.

7 p.m.

3 p.m.

@ Toronto

@ Ottawa

Quebec City

Hamilton

6/29 @ London

7/14 @ Laval

London

7/13 @ Quebec City

5/23

6/2

6/6

7/6

7/7

5/26 Ottawa

5/30 Toronto

6/16 Laval

@ Hamilton

OWNER - DOUG MILLER

(585)227-2020, Doug@RochesterRavens.com

DIRECTOR OF OPERATIONS - PETER CARPENTER

(585)352-5300, PeterC@rochesterravens.com

HEAD COACH - STEVE CHRISTENSON

(585)352-5300, SteveC@RochesterRavens.com

Year	League	W-L-T	Points	РО
2011	W-League	2-6-4	10	-
2010	W-League	2-9-1	7	
2009	W-League	0-13-1	1	

Contact Information 4618 Ridge Road W Spencerport, NY 14559 www.rochesterravensfc.com P: (585)352-5300 www.rochesterravens.com PeterC@RochesterRavens.com Facebook: www.facebook.com/ rochesterravens

Twitter: @RochesterRavens

Stadium:

Wegman Stadium The Aguinas Institute 1127 Dewey Avenue Rochester, N.Y., 14613 P: (585)254-2020 Capacity: 2,000 Surface: Turf Dimensions: 110 x 75



SANTA CLARITA BLUE HEAT





Head Coach Charles Martinez

PRESIDENT/OWNER - CARLOS MARROQUIN (818)635-3211, Planetsoccerstore@yahoo.com **DIRECTOR OF OPERATIONS - RACHEL SINGER** (661)713-3358, Rachelsinger@scblueheat.com GRAPHICS DIR./MULTI-MEDIA MOGUL - NILS LAWRENCE (310)420-7825, Nilslawrence2@gmail.com PRESS COORDINATOR - CLAUDIA MARTINEZ

2012 SCHEDULE

Los Angeles

8 p.m.

10 p.m.

m.

5/20 Pali

5/27

6/2	@ Pali	7 p.m.
6/10	Victoria	5 p.m.
6/14	@ Colo. Rapids	8 p.m.
6/16	@ Colo. Rush	9 p.m.
6/20	@ Victoria	10 p.m.
6/22	@ Vancouver	10:30 p
6/24	@ Seattle	4 p.m.
7/1	Vancouver	5 p.m.
7/4	Colo. Rush	7 p.m.
7/7	Colo. Rapids	10 p.m.
7/11	Coattle	10 n m

Year	League	W-L-T	Points	PO
2011	W-League	8-1-5	29	Cnf. Fnl.
2010	W-League	2-6-2	8	

(213)280-5921, Bruin79@aol.com

Contact Information: 24331 Main Street Newhall, CA 91321 www.scblueheat.com Rachelsinger@scblueheat.com P: (818)635-3211 or (661) 713-3358 F: (661)259-6162 Facebook: www.facebook.com/ scblueheat

Twitter: @scblueheat

Stadium:

Valencia High School Dr. Paul Priesz Stadium 27801 N. Dickason Drive Valencia CA 91355 Surface: Turf Dimensions: Regulation outdoor

7/15 Los Angeles



SEATTLE SOUNDERS WOMEN





Head Coach Michelle French

MAJORITY OWNER - LANE SMITH

(206)473-2364

GENERAL MANAGER - AMY CARNELL

W: (425)203-8312, C: (425)876-4967

HEAD COACH - MICHELLE FRENCH

(206)755-4478

TECHNICAL DIR./ MINORITY OWNER - MICHAEL JENNINGS (253)223-1976

DIRECTOR OF COMMUNICATIONS - JON BILLINGS

(208)866-6028

DIRECTOR OF MARKETING - KRISTIN RAGLIONE (503)970-6942

2012 SCHEDULE

/27	@ Vancouver	7 p.m.
/31	@ Seattle	10 p.m.
/1	@ Victoria	10 p.m.
/4	Colo. Rapids	10:30 p.r
8/8	Vancouver	10 p.m.
/17	Los Angeles	7 p.m.
/20	Pali	10 p.m.
/24	Santa Clarita	4 p.m.
/30	@ Colo. Rapids	6:30 p.m
/1	@ Colo. Rush	3 p.m.
/6	Victoria	10 p.m.
/11	@ Santa Clarita	10 p.m.
/13	@ Los Angeles	10 p.m.
/15	@ Pali	6 p.m.

Year	League	W-L-T	Points	PO
2011	W-League	5-5-4	19	
2010	W-League	2-2-6	12	
2009	W-League	3-3-6	15	
2008	W-League	5-3-4	19	Semi.
2007	W-League	7-4-1	22	Semi.
2006	W-League	5-4-3	18	Semi.
2001-05	W/W-1	46-21-7		

Contact Information:
12 Seahawks Way Renton, WA 98056
www.SoundersWomen.com
Amyc@soundersfc.com
P: (425)876-4967
F: (425)823-8040
Facebook:www.facebook.com/
sounderswomen
Twitter: @SoundersWomen

Stadium: Starfire Sports Complex 14800 Starfire Way Tukwila WA 98188 Capacity: 5,000 Surface: Turf Dimensions: 110 x 70



566666677777

TORONTO LADY LYNX





Head Coach Danny Stewart

HEAD COACH/ACADEMY DIRECTOR - DUNCAN WILDE

dwilde@torontolynxsoccerclub.com

ASST. COACH/TECHNICAL DIRECTOR - BILLY STEELE

bsteele@torontolynxsoccerclub.com

OPERATIONS - KIM ASHTON

kim@torontolynxsoccerclub.com

COMMUNITY AFFAIRS - CASEY WILDE

2012 SCHEDULE

5/19	Rochester	4 p.m.
5/27	Laval	1 p.m.
5/30	@ Rochester	7 p.m.
6/3	@ Toronto	4 p.m.
6/9	@ Quebec City	7 p.m.
6/10	@ Laval	3 p.m.
6/17	Quebec City	2 p.m.
6/20	@ London	7 p.m.
6/24	Ottawa	1 p.m.
7/4	London	11 a.m.
7/7	@ Ottawa	3 p.m.
7/15	@ Hamilton	3 p.m.

Year	League	W-L-T	Points	PO
2011	W-League	6-5-1	19	Div. Semi.
2010	W-League	7-2-3	24	Cnf. Semi.
2009	W-League	6-4-4	22	
2008	W-League	11-2-1	34	1st Rnd.
2007	W-League	7-3-2	23	Cnf. Semi.
2006	W-League	7-1-4	25	1st Rnd.
2005	W-League	11-3-0	33	Cnf. Fnl.

Contact Information: 2040-14 Marine Dr. Oakville, ON CAN www.torontolynxsoccer.com P: (905)469-8783 F: (905)279-1424 admin@lorontolynxsoccer.com Twitter: @ TorontoLynx

Stadium: Centennial Stadium 56 Centennial Park Road Toronto, ON M9C5N3 Capacity: 5,000 Turf: 110 x 70



VANCOUVER WHITECAPS FC U-23





Head Coach Jesse Symons

2012 SCHEDULE

@ Victoria 5/18 Colo. Rush 10:30 p.m. 5/27 Seattle 7 p.m. 6/1 Colo. Rapids 10 p.m. 6/8 @ Seattle 10 p.m. 6/13 Los Angeles 10:30 p.m. Santa Clarita 6/22 10:30 p.m. 6/24 Pali 3 p.m. @ Pali 6/27 10 p.m. @ Los Angeles 6/29 10 p.m. @ Santa Clarita 5 p.m. 7/8 Victoria 7 p.m. 7/13 @ Colo. Rush 9:30 p.m.

@ Colo. Rapids

3 p.m.

HEAD COACH, WOMEN & GIRLS ELITE - JESSE SYMONS isymons@whitecapsfc.com

DIRECTOR, SOCCER DEVELOPMENT - DAN LENARDUZZI

(604)669-9283 x1350, dlenarduzzi@whitecapsfc.com

SR. MANAGER, DEVELOPMENT TEAMS OPS - DAVE IRVINE

(604)669-9283 x 2236, dirvine@whitecapsfc.com

ADMINISTRATOR, DEVELOPMENT TEAMS - ALANA PARNO

(778)330-1357, aparno@whitecapsfc.com TEAM MANAGER, DIANE VOICE

dvoice@whitecapsfc.com

MANAGER, CORPORATE COMMUNICATIONS & COMMUNITY

RELATIONS - JENNA VISRAM (604)669-9283 x 2260, jvisram@whitecapsfc.com

COORDINATOR, COMMUNICATIONS, BRANDON TIMKO

(604)669-9283 x 2260, btimko@whitecapsfc.com

Year	League	W-L-T	Points	РО
2011	W-League	8-2-4	28	Semi. Fnl.
2010	W-League	6-0-4	22	Fnl.
2009	W-League	3-4-5	14	
2008	W-League	7-2-3	24	Cnf. Fnl.
2007	W-League	6-3-3	21	
2006	W-League	11-0-1	34	Champs
01-05	W/W-1	59-4-3		

TEAM ADMINISTRATOR - LUCILA CARDONA

(250) 896-9993, lucilacardona@gmail.com

Contact Information: 550-375 Water Street Vancouver, BC V6B 5C6 www.whitecapsfc.com P: (604)669- 9283

Fax: (604)684-5173
Facebook: www.facebook.com/
whitecapsfc
Twitter: @Whitecapsfc

Stadium: Multiple locations



7/15

VICTORIA HIGHLANDERS FC





Head Coach David Dew

David Dew

2012 SCHEDULE

5/13	Vancouver	5 p.m.
5/16	Colo. Rush	10 p.m.
5/24	@ Colo. Rush	9:30 p.r
5/26	@ Colo. Rapids	6:30 p.r
6/1	Seattle	10 p.m.
6/3	Colo. Rapids	5 p.m.
6/6	@ Pali	10 p.m.
6/8	@ Los Angeles	10 p.m.
6/10	@ Santa Clarita	5 p.m.
6/15	Los Angeles	10 p.m.
6/20	Santa Clarita	10 p.m.

10 p.m.

10 p.m.

7 p.m

Year	League	W-L-T	Points	РО
2011	W-League	1-10-3	6	

Contact Information:
PO Box 39026, RPO James Bay
Victoria BC, CAN, V8V 4X8

Stadium:

www.victoriahighlandersfc.com info@victoriahighlandersfc.com P: (250)590-8432 F: (250)590-8438 Facebook: www.facebook.com/

Facebook: www.facebook victoriahighlandersfc Twitter: @highlandersfc

Royal Athletic Park 1014 Caledonia Ave, Victoria BC Surface: Grass Dimensions: 110 x 75

@ Seattle

@ Vancouver

6/22

7/6

7/8



VIRGINIA BEACH PIRANHAS





Head Coach Wendy Waddell

PRESIDENT - MARCIE LAUMANN

(757)572-1592, marcie@hrpiranhas.com

GENERAL MANAGER - JIM GOOLEY

(732)306-2878, jim@hrpiranhas.com

DIRECTOR OF OPERATIONS - LUCY GIMBEL

(757)816-6889, lucy@hrpiranhas.com

2012 SCHEDULE

5/19	@ D.C. United	7 p.m.
5/20	@ Fredericksburg	5:30 p.r
5/26	Dayton	7 p.m.
6/1	Northern Viginia	7 p.m.
6/9	@ Dayton	5:30 p.r
6/12	Dayton	5:30 p.r
6/16	Fredericksburg	8 p.m.
6/20	Northern Virginia	7 p.m.
6/23	@ D.C. United	7 p.m.
7/7	@ Northern Virginia	7 p.m.
7/8	@ Fredericksburg	5 p.m.

I	Year	League	W-L-T	Points	PO
	2011	W-League	5-5-0	15	
	2010	W-League	2-6-2	10	
	2009	W-League	6-6-0	18	
ı	2008	W-League	7-6-1	22	
ı	2007	W-League	2-8-1	7	
ı	2006	W-League	5-8-1	16	
ı	2005	W-League	82-43-7		

www.hrpiranhas.com info@hrpiranhas.com P: (757)419-3317 F: (757)313-6634 Facebook: www.facebook.com/#l/hrpiranhas Twitter: @VBPiranhas Stadlum: Virginia Beach Sportsplex 2182 Landstown Road Virginia Beach, VA, 22456

700 Monticello Avenue, Norfolk, VA 23510

Contact Information:

Capacity - 10,000 Surface: Turf Dimensions: 125 x 75



VSI TAMPA FLAMES





Head Coach Joshua S. Walters, Jr. GENERAL MANAGER - ALEX MIRANDA (813)951-1768, amiranda14@gmail.com HEAD COACH - JOSHUA S. WALTERS, JR.

2012 SCHEDULE

5:30 p.m.

7:30 p.m.

7 p.m.

7 p.m.

7 p.m.

5/11 @ Charlotte 5/12 Central SC 5/25 @ Atlanta 6/6 Charlotte 6/7 Charlotte 6/15 @ Atlanta 7/17 @ FC Jax 6/23 FC Jax 6/30 @ Central SC 7/1 @ FC Jax

6/15 @ Atlanta 7 p.m. 7/17 @ FC Jax 7 p.m. 6/23 FC Jax 6 p.m. 6/30 @ Central SC 6:30 p.m. 7/1 @ FC Jax 7 p.m. 7/17 Atlanta 6 p.m. 7/14 Central SC 7 p.m.

INAUGURAL SEASON

Contact Information: 1715 North Westshore Blvd. Suite 825 Tampa, FI 33607

www.vsi-flames.com alex@vsi-flames.com P: (813) 699-0127

Facebook: www.facebook.com/ VSITampaFlames Twitter: @vsitampaflames

Stadium:

Name: JC Handly Sports Complex 3104 S. Kings Avenue, Brandon, FL 33511 Surface: Turf Dimensions: 110x70











USL SUPER Y-LEAGUE (BOY5/GIRLS U12-U17)

Since founding the Super Y-League in 1999, USL has seen the limitless growth potential in soccer beginning at the youth levels and advancing through the professional ranks. By establishing a concrete soccer foundation through highly competitive and developmental youth programs such as the SYL, USL allows male and female players to develop and compete with one club through the duration of their careers.

The Super Y-League added the U12 boys and girls age groups for the 2011 season, giving the league six age groups for the first time. In conjunction with the other SYL age divisions, the U12 division also offers an Olympic Development Program.

Created in 1999 with 12 teams, the USL Super Y-League now includes nearly 75 clubs from throughout the United States and Canada with an average of 500 teams competing in the league every summer. The U12 divisions maintain the same rules and regulations of the league's U13-U17 age groups, and its first season concluded at the 2011 USL Super Y-League North American Finals in Tampa, Florida

Many of the clubs participating in the league are now affiliated with the top professional and amateur men's and women's sides of USL and Major League Soccer, providing a true pyramid of development that mirrors those in "soccer nations" around the globe.

In its first few years, the league was primarily a vehicle for the top players to come together and face higher-level competition at a regional and/ or national level on a regular basis. Now, the Super Y-League's fully operational ODP system helps propel the careers of elite players to the upper levels of the professional game in North America.

The Super Y-League North American Finals was the first step in the implementation of ODP status. Making the finals an official scouting event for identifying players for national team pools was just a starting point, however.

Part of the mission was to impress upon the senior clubs in North America the importance of playing a significant role in player development. Many professional teams in the U.S. and Canada





have used the league to begin their process of establishing academy programs that link the player development system from youth to pro.



ABOUT SUPER-20

USL SUPER-20 LEAGUE (MEN/WOMEN U-20)

United Soccer Leagues announced the creation of the USL Super-20 League in early 2006. The league is designed as a graduating youth league for elite players from 17-20 as they advance beyond the traditional youth bracket to the senior professional and amateur development leagues.

The Super-20 League, for men and women, replaced the U19 age bracket of the Super Y-League, creating a wider range for players on the cusp of playing for PDL or W-League teams. The league was designed to cater to the top of the youth ranks in the U.S. and Canada for players aspiring to play professionally. It also serves as a reserve division for USL's Premier Development League and W-League teams, which have increasingly taken youth development of this age range under their auspices. PDL and W-League teams are able to add USL Super-20 teams to expand their development goals as well as their player pool for the senior team.

In addition to the USL Super-20 League completing the model for club building and vertical integration, aids U.S. Soccer and the Canadian Soccer Association in identifying the top players for international competition ranging from U17 to U20.

Recent Super-20 expansion has included the additions of Rocky Mountain and Pacific Northwest Divisions, with a new Mid-South Division set to kick off in 2012.







SYL TOP CLUB RANKINGS FOR 2011

OVERALL - FIRST 11

Rank Club Score			
1	MPS Bulldogs/Renegades	93.97	
2	Coquitlam Metro-Ford SC	87.17	
3	TSF Academy	85.35	
4	Ottawa Fury	84.70	
5	Atlanta Fire United	79.78	
6	Mountain FC	79.30	
7	Alliance Academy	76.53	
8	Rage SC	75.68	
9	Coastal FC	73.83	
10	Kalamazoo Kingdom	72.80	
11	New Jersey Stallions	70.07	

OVERALL - SECOND 11

	LIVILL SECOND II	
Rank	Club	Score
12	Toronto Lynx Jrs.	68.89
13	N. Virginia Royals/Majestics	68.77
14	West Pines United	67.19
15	Cobb FC	66.80
16	FASA	61.00
17	Central Jersey Spartans	60.43
18	Brooklyn Knights	58.22
19	MPS Crusaders/Lady Crusaders	56.40
20	MPS Portland Phoenix	55.64
21	Maryland Rush	54.19
22	Weston FC	53.91

BOYS - FIRST 11

Rank	Club	Score
1	Ottawa Fury	93.17
2	TSF Academy	89.51
3	Coquitlam Metro-Ford SC	87.06
4	Ironbound SC	86.67
5	Tampa Bay United	86.06
6	Atlanta Fire United	83.04
7	MPS Bulldogs/Renegades	81.00
8	Alliance Academy	80.40
9	Kalamazoo Kingdom	76.06
10	Northern Virginia Royals	75.05
11	Mountain FC	73.67

BOYS - SECOND 11

	3 - SECOIND	••
Rank	Club	Score
12	Coastal FC	71.17
13	New Jersey Stallions	69.38
14	Princeton Soccer As.	69.05
15	FC United of Florida	68.18
16	Black Watch SC	67.08
17	West Pines United	66.75
18	Kendall SC	65.81
19	Indiana Invaders	64.12
20	FASA	63.97
21	Central Jersey Spartans	63.74
22	Toronto Lynx Jrs.	63.37



ABOUT THE SYL FIRST 11 CLUB RANKINGS

The Super Y-League launched a new club ranking system in 2005 with the top clubs ranked from 1-22 and separated into the First 11 and Second 11. This system publicizes the top 22 clubs in both the boys and girls categories as well as overall. The rankings are based primarily upon the on-field results - winning percentage accounting for 70 percent of the score. Minimum standards and operations complete the other 30 percent.

GIRLS - FIRST 11

		
Rank	Club	Score
1	MPS Bulldogs/Renegades	95.90
2	Richmond Kickers	91.45
3	Rage SC	89.83
4	Mountain FC	80.30
5	TNT Dynamite Soccer Club	77.51
6	Cleveland Internationals	77.22
7	Coquitlam Metro-Ford SC	75.83
8	Coastal FC	74.83
9	Triangle FC	73.74
10	Cobb FC	72.10
11	Toronto Lynx Jrs.	71.83

GIRLS - SECOND 11

aikra – acrown II			
Rank	Club	Score	
12	Chicago Fire Juniors-Florid	a69.83	
13	Brooklyn Knights	68.97	
14	West Pines United	68.87	
15	Atlanta Fire United	68.33	
16	Ottawa Fury	67.19	
17	New Jersey Stallions	67.11	
18	TSF Academy	64.78	
19	Mequon United	63.33	
20	Long Island Rough Riders	62.80	
21	FASA	61.67	
22	Kalamazoo Kingdom	61.22	

520 TOP CLUB RANKINGS FOR 2011

01	OVERALL - FIRST 11				
Rank Club Score					
1	Toronto Lynx Jrs.	90.15			
2	Reading United AC	87.74			
3	Triangle FC	84.58			
4	Victoria Highlanders FC	74.33			
5	City Islanders Academy	73.67			
6	Brooklyn Knights	73.37			
7	TSF Academy	72.48			
8	Westchester Flames	71.78			
9	Northern Virginia Royals/Majestics	64.78			
10	MPS Bulldogs/Renegades	64.30			
11	FASA	59.63			



ABOUT THE 520 FIRST 11 CLUB RANKINGS

The Super-20 League First 11 and Second 11 club rankings for the 2011 season recognized the league's top clubs on a competitive and administrative basis. The Toronto Lynx Jrs. were named the top overall club of 2011, following a season where both of their men's and women's teams advanced to the Super-20 North American Finals.

The Toronto Super-20 men lost in the championship match against the Columbus Crew Juniors, who they finished second to in the Midwest Division race. The Toronto Super-20 women qualified for the Super-20 Finals after finishing atop the New England Division.

The Crew Juniors took the top spot in the Men's First 11 after they captured their second consecutive Super-20 championship. The Crew Juniors were undefeated in 2011 and continued that streak en route to the championship.

Victoria Highlanders FC finished atop the Women's First 11 after a superb 2011 season. The Highlanders had a perfect regular season, which earned them a trip to the 2011 Super-20 Finals.

MEN'S - FIRST 11

43 - 111731 11	
Club	Score
Crew Juniors	97.17
Lower Merion Soccer Club	93.50
Princeton Soccer Association	on89.33
Reading United AC	89.33
Revolution Football Club	88.04
FFC Elite	85.33
Toronto Lynx Jrs.	82.85
TSF Academy	81.83
Beachside SC	79.00
Westchester Flames	78.00
Long Island Rough Riders	77.00
	Crew Juniors Lower Merion Soccer Club Princeton Soccer Association Reading United AC Revolution Football Club FFC Elite Toronto Lynx Jrs. TSF Academy Beachside SC Westchester Flames

MEN'S - SECOND 11

	A.2 - SECOND	
Rank	Club	Score
12	Alliance Academy	76.67
13	Triangle FC	73.78
14	Real So Cal	73.75
15	Langley Athletic FC	73.57
16	Brooklyn Knights	73.33
17	Washington Crossfire	70.75
18	Spokane Shadow	69.83
19	MPS Bulldogs/Renegades	69.67
20	Northern Virginia Royals	68.89
20	FASA	68.89
22	MPS Portland Phoenix	68.67

WOMEN'S - FIRST 11

ALCHIELA D — I HIZDI III					
	Rank	Club	Score		
	1	Victoria Highlanders FC	101.00		
	2	City Islanders Academy	97.00		
	3	Toronto Lynx Jrs.	95.17		
	4	Triangle FC	87.17		
	5	Reading United AC	83.50		
	6	Arsenal Colorado	77.56		
	7	Brooklyn Knights	74.67		
	8	Pride Soccer Club	66.89		
	9	Westchester Flames	64.00		
	10	Northern Virginia Majestics	62.70		
	11	MPS Bulldogs/Renegades	60.08		

WOMEN'S - SECOND 11

MANIAIEM 2 - SECOMO II					
	Rank	Club	Score		
	12	TSF Academy	59.17		
	13	New York Elite FC	59.00		
	14	Central Jersey Spartans	55.25		
	14	Perugia Grifos	55.25		
	16	FASA	54.67		
	17	Colorado Rush	53.33		
	18	Maryland Rush	51.00		
	19	Parsippany SC	48.42		
	20	Virginia Alliance	46.93		
	21	Western United F.C.	42.33		
	22	Real Colorado	34.33		



THE SUPER Y-LEAGUE ODP PHILOSOPHY

To identify players for U.S. National Team Programs, within their natural environment during competition on their club team during the Super Y-League season.

PURPOSE

The Super Y-League ODP system was started in 2003 to recognize a pool of players in each age group for identification to U.S. National Team Programs; and to utilize the clubs system in the United States to identify players.

HOW DO I PARTICIPATE?

Contact a local Super Y-League club in order to become a part of the Super Y-League ODP system. Players will be scouted during league play by the national scouting system of the Super Y-League, which is comprised of all of the coaches within the clubs of the league.

PROGRAM DESCRIPTION HISTORY

In 2002, the Super Y-League, through US Soccer and the United States Olympic Committee, was granted ODP programs to identify players for U.S. National Team Programs. The first selection process began during the 2003 season to identify players for Regional Team selection events, where U.S. National Staff Coaches scouted players for National Team Programs. In addition to many players being identified for U.S. National Team Programs, top players are identified by leading college and university soccer programs throughout the United States.

RECENT PROGRAM ENHANCEMENTS

- World-class facilities Train on the same fields as MLS players, U.S. National Team players, and other top players from around the world at IMG Academies in Bradenton, Florida
- USL National Technical Director Peter Mellor to oversee ODP sessions (former English player with Burnley, Fulham, longtime U.S. Soccer Staff Coach)
- Wholistic program featuring mental and physical conditioning
- Nutrition session
- · Movement session
- · Playing analysis

THE SUPER Y-LEAGUE ODP SELECTION PROCESS

During the regular season players are evaluated during their games by the opposing team coaches for tactical, physical and psychological characteristics that will determine their ability to attend the ODP National Camp typically held in February and March. Through the scouting system, the combined nominations will be used, along with proportional allocation in conjunction with Director of Coaching recommendations, to determine invitations to the ODP camps. The overall number of games and teams will also be factored into this process.

WHAT ARE SYL ODP NATIONAL CAMPS?

The top players chosen by the scouting system in each age group per geographic division of the Super Y-League will attend the ODP National Camp. These camps are attended by U.S. National Staff Coaches to identify players for U.S. National Team Programs, as well as many of the nation's top collegiate coaches. The camps are held in Bradenton, Florida during February and March.

WHAT ARE THE BENEFITS OF THE SYL ODP SYSTEM?

- The selection of players within their natural environment on their club teams within league play, as opposed to an open-tryout system. Many players do not participate in the open-tryout ODP system operated by state associations, and other players do not perform well in the open tryout process.
- Exposure to the U.S. National Staff and Team Coaches
- Exposure to professional and collegiate scouts
- There is no cost to be scouted or to try out. The scouting system is built into league play and contains no additional ODP fees. Only those selected to attend ODP camps will incur camp fees.

12 CHAMPIONS CROWNED AT SYL FINALS

U12 GIRLS CHAMPIONSHIP

Long Island Captures Title

For the second time during the 2011 Super Y-League North American Finals the Long Island Rough Riders came up against the Richmond Kickers. After the Rough Riders fell to the Kickers 3-1 two days earlier, revenge was on their mind. The Rough Riders took it, along with the U12 girls championship with a 2-0 win.

Long Island looked motivated from the first kick to take hold of the match. The Rough Riders had several early opportunities at the Richmond goal and were doing a superb job of possessing the ball.

The Long Island defense had little to do in the first half as the Long Island defense pressed high and kept the ball in the opposing half. Richmond struggled to find the potent attack they displayed during the side's first meeting.

Long Island's hard work paid off in the 22nd minute when Emma Cisneros penetrated the Richmond box and let loose a shot past the keeper, giving the Rough Riders a 1-0 lead.

The Rough Riders' goal was a direct result of their improved play in the midfield. Long Island was beginning to connect from front to back better this time around.

"Our girls did a nice job today, everyone contributed," Long Island's Head Coach John Diffley said. "We tried to find some spaces, possess the ball and be a little bit more connected then last time.

Long Island carried their superb play into the second half, containing the Kickers and attacking goal. The Rough Riders added a second goal in the second half to seal the win and claim the championship.



U12 BOYS CHAMPIONSHIP

Internationals Outlast Rangers

The Cleveland Internationals made the U12 boys final and were determined the make the most of it. After surviving a penalty shootout to advance to the final a day earlier, the Internationals were looking make it five wins from five matches. Cleveland did just that, winning 2-0 against the New Jersey Rangers to claim the title.

Cleveland set the tone of the match early when a Will Jackson goal put the Internationals up 1-0.

New Jersey responded with its own pressure, but the two sides mainly cancelled each other out with the ball being clogged in the midfield.

Halftime came with the score still at 1-0 and in the second half the sides continued to push for a way through. Each side attempted to find a way through the other's defense, but the backlines were holding strong.

At times the two sides struggled to find the passing game which brought them to the final and resorted to long balls.

As the second half wore on the Internationals found the match again and they started to hold on to the ball better.

In the 56th minute the Internationals' patience paid off when a failed Rangers clearance fell to Joey Schmidt who took it in on goal, rounded the goalkeeper and finished it to ice the match and the championship for Cleveland.

"If you come to play and execute the game plan, you're going to win," Cleveland Head Coach Louie Nanchoff said. "These kids did perfect, they shut them out. They were a very strong team. We have a very young team, but we played very good soccer."





U13 GIRLS CHAMPIONSHIP

Atlanta Fire Cruise to Title

The Atlanta Fire left no doubt in their championship matchup with Rage SC, putting on a clinic that defined attacking soccer. Atlanta struck early and often as the Fire captured their first Super Y-League North American Championship with a 9-0 victory.

"We took control very early; the kids came in really pumped up and played crisp and clean," Atlanta Head Coach Danny Jenkins said. "We got two goals in the first five minutes and it was 3-0 halfway through the first half and it took the air out of the other team. After that, we were able to get multiple goals and secure the win.

"I think mentally we wanted to get a good start, and we did and after that it was cruise control for the second half."

For the Fire, the victory capped an overall impressive weekend with the team posting a perfect 5-0 record with 21 goals scored and only two against. The Fire needed to get through a couple of closer games to reach the finals, defeating Central Jersey 3-2 in group play and Princeton 1-0 in the semifinals.

"It's been a good experience," Jenkins said of the finals. "The weather has been awesome, the organization was very good, the communication was strong for the tournament, the facilities were good, and it was first class."

U13 BOYS CHAMPIONSHIP

Brandon Crowned U13 Champs

After four grueling days of soccer against some of the North America's brightest talents the Brandon Flames and Central Jersey Spartans met each other in the U13 boys final. Both

sides had won their semifinal matches 3-0, but this match would be that easy. After an intense match, Brandon prevailed as 3-2 winners and was crowned North American Champions.

After putting away their opponents early in the semifinals, Central Jersey again started the match fast with Chaz Burnett opening the scoring in the 5th minute. A centered pass fell to Burnett's feet at the top of the box and he rocketed the ball in to give his side an early 1-0 lead.

After the goal Central Jersey continued to look to more dangerous side, passing well and controlling the midfield. Spartan attacker Jalil Blalock demonstrated exceptional poise on the ball moving through Flames defenders.

Blalock's hard work would pay off a few minutes later when he latched on to a failed Brandon clearance and guided it into the top right corner. The Spartans were up 2-0 within the first fifteen minutes and looked to have a good hold of the match. The Flames did not panic though.

"We're confident in what we can do offensively," Brandon Head Coach Clay Roberts said. "[We] just [needed] to settle down. We knew that they were going to come out and have some fire power. We knew that if we went down it would be back and forth game. But we relaxed and stuck to our game plan."

That is just what Brandon did and a turning point came in the 15th minute when Brandon broke forward and Chase Hovious played Julian Hall into the box, who finished to pull a goal back for the Flames.

The Flames would grab another before the half as Raheem Parkes pushed the ball down the left flank past several Central Jersey defenders and centered it to Chase Hovious who tapped it in to level the match at 2-2.



Brandon would not relent in the second half as they continued to possess the ball. Central Jersey struggled to maintain the midfield presence they enjoyed early in the match. The momentum had shifted to Brandon.

Seven minutes into the second half the Flames capitalized on that momentum when Ben-Avir Espinal-Carbajal beat his man on Central Jersey's left touchline and centered the ball to Chase Lott in front the net who slammed it home for a 3-2 lead.

Central Jersey responded by pushing waves of attackers forward, but the Brandon backline held firm. The Spartans could not link up like they did early in the match.

Brandon did well to hold the ball and waste time and ultimately they walked out 3-2 winners after their improbable comeback.

"They came out and did exactly what they do," Roberts said. "Their best players played well, but you have to give credit to our guys. Our best players played well. I think we stepped up to the challenge throughout the middle third of the field and that's what won it for us."

U14 GIRLS CHAMPIONSHIP

Kalamazoo Cruises to First Crown

After winning three one-goal games and tying another, the Kalamazoo Kingdom were hoping finally to create some breathing room in the U14 Girls Super Y-League Championship against Coquitlam Metro-Ford SC. Thanks in large part to Brittany Tanner's two goals and a goal and an assist from Corey Sawall, the Kingdom were finally able to relax a little in a 5-0 victory to capture the title.

"We took out four days of not finishing in one game," Kingdom Head Coach Josh Sheldon said.



"When we score early like that it seems to make the game open up for our team, and I think our kids wanted it too. They definitely dug down, got fluids in them last night and came ready to play."

I took only 14 minutes for Kalamazoo to get the upper hand against CMFSC, which advanced to the final with a thrilling sudden death penalty kicks win against the MPS Renegades on Monday. Kalamazoo had more energy from the start, and Tanner fired over the keeper's head from a tough angle for a 1-0 lead.

Sawall did all the work to make it 2-0 in the 27th minute, working hard to earn a corner kick then blasting the corner near post off the keeper and in the net. CMFSC's tired legs didn't allow them many chances, and their best of the half – a longrange free kick from Nicole Foreman – was tipped over the bar by Lauren Cannon to preserve the lead.

"You've got to hand it to the other team," CMFSC Head Coach Dennis Kindle said. "They were physical and they played the ball really well, and they were the one team that got the ball in the dangerous areas and that's what happens when they do the right things on the right day. We were looking tired from our group stage, but you've got to hand it to them."

After the break Kalamazoo picked up where it left off, with Nicole Blanchard scoring one of the better goals of the tournament in the 47th minute on a 35-yard laser that was still rising into the top right corner. Three minutes later Tanner headed in her second off a Sawall cross, and a nearpost volley in the 60th minute by Michaela pope finished off the scoring.

Sheldon said his team was confident of its chances when the tournament kicked off on Friday.

"Every event we go to we have that intention [to reach the finals]," he said. "We have a deep team, an athletic team, a solid defense, and our goalkeeper played out of her mind today, which definitely helps."

U14 BOYS CHAMPIONSHIP

Brandon Tops TSF for Title

The Brandon Flames came through in the clutch again. After winning a thrilling penalty shootout less than a day earlier, Brandon took to the field in the U14 boys final against TSF, which had won its own dramatic overtime semifinal as well. Brandon would prevail once more, walking out as 3-0 winners, claiming the U14 boys crown.



After an opening period where the two sides traded attacks, Brandon struck first in the match. In the 17th minute, Michael Serrano centered a ball to Caleb Young in the box who drilled it home for a 1-0 advantage.

After the goal TSF pushed its attackers forward trying to break down the Brandon defense, but the backline held. When in possession, Brandon did well to keep the ball on the ground and move it around the midfield.

The half ended with Brandon still up 1-0. The effect of playing five consecutive days was evident, but each side mustered what it could for the second half.

TSF continued to try to push for its equalizer, but failed to consistently string passes together to constantly threaten goal.

As the clock began to wind down, Brandon finally broke TSF when Daniel Babir sent a high cross from the corner to Chandler Maynes in the box who poked it in for a 2-0 lead.

Minutes later Babir made it 3-0 when he broke through alone and finished to seal the championship.

After his team's semifinal win, Brandon Coach Charles Redding said they would either win or go out playing their style of soccer. After working hard to achieve a flowing, possession style of soccer Tuesday, Redding was right.

"We played our style of soccer like we said we were going to do," Redding said. "They fought really well; they were a well-coached team. I just thought we had a few more horses in our stable."

U15 GIRLS CHAMPIONSHIP

Seacoast Takes OT Thriller

You've seen it many times – a team has control of a game and lets it slip away, giving the opponent some daylight and handing off the momentum along the way in an inevitable loss. Seacoast United looked like it might have done just that in the U15 Girls championship, letting a 3-1 lead slip away against TSF Academy and heading to overtime on its heels.

Luckily for Seacoast, forward Jackie Ham decided to rewrite the script, running onto a long Susannah Gray free kick at the far post to head Seacoast to a 4-3 overtime victory and the title.

"We were tremendous [in the first half], I was very pleased at halftime, we really took it to them," Seacoast Head Coach Dave Burgess said. "Then credit to the other team – they came out to start the second half and that second goal for them was crucial, our heads went down and they got their tails up. The third really made us nervous, and credit to my team, they just kept going, kept going, and got the final goal in overtime."

At the end of the first half Seacoast appeared ready to coast to victory, with TSF struggling to contain speedy twins Kendall and Jackie Ham. While TSF took a 1-0 lead against the run of play in the 12th minute on a solo effort by Kendall Machak, the Ham sisters took over.

Jackie set up Kendall for the equalizer five minutes later, and the pair created three more excellent chances but was unable to produce a lead. Courtney Benson put Seacoast in front in first-half stoppage time when she flicked home a feed from Katie Day, and Benson then turned provider in setting up Kendall Ham's second a minute later.

TSF showed impressive resiliency in the second half, working hard to win more control and pulling





within one early when Machak fired over the keeper's head from 25 yards on TSF's first shot of the half. Seacoast tried to lock down its defensive end the rest of the way, but Jillian Sprong snuck behind the defense on a long Heather Pacheco free kick in the 66th minute to head her team even and set up Jackie Ham's heroics.

U15 BOYS CHAMPIONSHIP

Princeton Squeaks by CMFSC

When Princeton coach John Newman looked at the stats of his opponent for Tuesday's U15 Boys championship game at the Super Y-League North American Finals, he knew right away what his squad needed to do. With his team facing Coquittam Metro-Ford SC, which had tallied 11 goals in group play and the semis to lead all teams, Newman decided to lock it down.

"We set out to play five in the midfield and frustrate them, to keep the ball in front of us and counterattack, and we did frustrate them," Newman said.

The plan worked perfectly, as Princeton captured the title 1-0 thanks to a goal from Julian Antal.

"I thought we dominated the game in large portions," Newman said. "They're a very attackminded team with good players. We could have scored a couple more in regulation but their goalkeeper made a couple of world-class saves."

CMFSC advanced to the final by defeating the Perugia Grifos 2-1 in the semifinals after posting a 3-0-1 mark in group play. Princeton took Group B and finished a perfect 5-0-0 at the finals, allowing only two goals against in the five matches.

"We lacked a little composure in the final third but the togetherness and team spirit - you can't ask more than that," Newman said.





U16 GIRLS CHAMPIONSHIP

Hill's Late Goal Gives Seacoast Victory

A second-half goal by defender Abby Smith gave Seacoast United a 2-1 victory against the Long Island Rough Riders on Tuesday afternoon at the USL Super Y-League North American Finals, giving Seacoast its second championship in three seasons.

Hill was on hand to finish from close range off a free kick from the right with 10 minutes to go, although Long Island almost scrambled the ball off the goal line to keep the game tied. According to Seacoast coach lan Burgess, the goal was a rarity for Smith.

"I don't think she's ever scored in her life," Burgess said. "She's one of the defenders, but we took a chance, stuck her further forward and she stuck it in."

Seacoast had the better of the second half, with Rachel Hill heading over the crossbar from a corner and Michelle Tremblay having a good effort off a counter-attack well saved. In the end, though, their pressure told from the set piece.

Long Island had taken a first-half lead through Erica Modena, but Seacoast's Lydia Simmons hit back before the break to get her side on even terms. With the Seacoast side having won the U14 championship in 2009, Burgess was very happy to have regained the title this year.

"I just told the girls, we're strong in our region, but it's always nice to come and win it nationally," he said. "You've got to get that winning mentality, and I think we're over that hump now where we're confident even in battles like this that we can go on and win the game. It's a good feeling."

U16 BOY5 CHAMPIONSHIP

TSF Takes Dramatic Win

A last-minute penalty by Steve Zamudio, his second goal of the game, gave TSF Academy a dramatic 2-1 victory against defending champions Coquitlam Metro-Ford in the final of the Boys U16 Division at the USL Super Y-League North American Finals.

Zamudio's opportunity came after Mateo Restrepo was brought down in the right side of the penalty area. The TSF striker stepped up and fired low into the right corner of the net, just past the stretched hand of the Coquitlam goalkeeper.

"I was just thinking I had to put in the back of the net to let my team win," Zamudio said. "I knew there were two minutes left, because I had just asked the ref."

TSF had the better of the game in the first half, with Teddy Forlan proving dangerous early on. He almost gave his side the lead inside the first 15 minutes, a stinging shot ringing the outside of the right post with the goalkeeper beaten. TSF was unable to take advantage of its chances, though, and the game went to halftime scoreless.

Coquitlam regrouped, and came out more assertively to start the second half. Adam Jones played a strong game linking between the midfield and attack, and it was his opportunity that led to the opening goal in the 53rd minute. Jones' shot from just outside the penalty was parried by TSF goalkeeper Eric Klenofsky, but Bryan Cadman was on hand to finish the rebound from a narrow angle on the left side of the penalty area.

Coquitlam pushed on for a second, but TSF was able to pull itself back into the game as they moved an extra attacker up in search of an equalizer. They were rewarded in the 66th minute as a flicked header by Andrew Romero released Zamudio into the left side of the penalty area, and he fired home from 15 yards into the right corner of the net

"Since last year, we've been practicing the flickon from the forwards, and since we had three forwards on at the end, Andrew just flicked it on for me and I put myself through," Zamudio said.

Coquitlam had an opportunity to retake the lead, Dominic Rigaux knifing into the right side of the penalty area inside the last 10 minutes, but Klenofsky closed him down well to make the save and keep the game tied. That proved vital moments later as Zamudio's second earned his side the championship.

"I'm very happy, because the players worked so hard before they came here," Coach Luis Mendoza said. "Their preparation was great, they made a lot of effort, we practiced through the high school season once a week to try and keep them together, so it's a great effort from the whole staff and the players."

U17 GIRLS CHAMPIONSHIP

MPS Rallies Past Majestics for Championship The MPS Renegades had to come back from a first-half deficit, but took a 3-1 victory against the Northern Virginia Majestics and the U17 Girls championship at the USL Super Y-League North American Finals.

After a tight opening 20 minutes, Northern Virginia opened the scoring as Nicole Schweitzer found the back of the net in the 23rd minute. MPS hit back three minutes later from the penalty spot, though, after a handball by a Majestics defender. Emily Brown converted the spot kick, and the teams remained tied at the break.

MPS then took the lead just before the hourmark, Stephanie Ribeiro finishing off a pass from Hannah Matlack to make it 2-1. Matlack assisted on the third goal as well, Abby O'Brien giving her side a two-goal advantage, and while MPS had to play with 10 after Ribeiro was sent off for her second yellow card, they held on comfortably to take the championship.

"We've been good in the final third all week," MPS coach Lee Billiard said. "We knew pretty much if we stuck to our game-plan eventually we'd get a chance and we knew we had the ability to put the ball in the back of the net. The girls did a very good job, kept their composure, even going 1-0 down we were able to get back in the game, and we were able to even improve in the second half and put them under more pressure."

MPS had a shortened squad from the regular season this week, with just 12 players available. Despite that, their work-rate, passing and discipline allowed them to play strongly for 90 minutes, even when they went a player down.

"These girls have been together for a long time," Billiard said. "Some of these girls have been in our development program since they were 10 years old, so they are all a close unit, they all give 150 percent for each other, and they're very close off the field as well. They have that good, strong team bond and they carry that onto the field."

U17 BOYS CHAMPIONSHIP

Ironbound Goes Back-to-Back

Goalkeeper Ryan Baird scored the decisive goal of a penalty shootout in the 10th round before turning aside a shot from his Kalamazoo Kingdom counterpart Nick Strait as Ironbound SC won its second consecutive USL Super Y-League North American Championship 8-7 in penalties after the two teams had finished regulation and overtime tied 1-1.

Baird shot low to the right with the first shot of the 10th round, and then when Strait went the same way got down well to turn his shot around the right post, starting the celebration for his teammates.

"I know many goalkeepers, and they usually go [to my] left side," Baird said. "I was very confident in that side, and it worked out perfectly."

The drama of a shootout was certainly an appropriate way to end a game that had seen its fair share of twists and turns. Kalamazoo, which had defeated Ironbound 4-0 when they met in group play on Sunday, made another positive start and twice came close to opening the scoring. First Dom Hunter blazed over the crossbar as Ironbound struggled to clear a free kick, and then Matt Davis struck a fine shot that went just off-target from 20 yards after a defensive error.

It was Ironbound that took the lead, though, as Lucas Terci struck, firing in from the left side of the penalty area in the 27th minute. The lanky attacking midfielder, who was an All-Tournament selection a year ago after Ironbound's first title, finished this year's tournament with seven goals and four assists in five games, another remarkable haul.

Ironbound almost added to its lead shortly after, Almir Batista Jr. seeing his shot from 25 yards turned aside, but the one-goal lead stood until halftime.

Kalamazoo regained control after the break, and set about trying to find an equalizer with Carlos Suarez and Corey Werner-Hoskins proving active in attack. After Hunter Vandenboom had a goal ruled out for offside, Werner-Hoskins had a diving header saved from a corner and shortly after Suarez stabbed a shot from the top of the penalty area wide of the right post.

Then with 24 minutes to go Ironbound was reduced to 10 men as Evan Marques was sent off for a dangerous challenge. That allowed Kalamazoo to push more players forward, and Nick Wysong almost found an equalizer soon

after, his sliding effort to get to a low cross going wide. Wysong also hit a rising shot that went just over the bar from 20 yards, but then with seven minutes to go Kalamazoo was awarded a penalty for a foul in the area and Suarez made no mistake from the spot, shooting high into the left corner.

Suarez went close to winning the game in regulation, a low shot from the left side of the penalty area finding the side-netting, but with fatigue setting in neither side was able to muster much in the way of opportunities in the two overtime sessions.

So the game went to a shootout, with each side exchanging goals and misses in the first four rounds to leave things tied 2-2 entering the fifth. Each side then reeled off five consecutive makes, until Baird finally stopped Strait in the 10th round to give his side victory.

"It's always tough," Ironbound coach Agostinho Freitas said. "They're a very good side, they beat us heavily during the group stages 4-0, they play us well. They're hard, they run, they're a very good team, very well coached, they stay centralized, it's hard for us. For the boys, it was great, coming back and winning it again was the best thing that could have happened to us."







SUPER-20 FINALS



CREW JRS. TAKE BACK-TO-BACK

Columbus Crew Jrs. coach Brian Bliss said after his side's victory in the USL Super-20 championship game against the Toronto Lynx that he felt winning the title as defending champions was more difficult that doing so for the first time.

"I said to the guys, 'you come in as defending champion, you come in with the MLS label,' so there's extra motivation [for opponents] any time we play a game," Bliss said.

While the Crew Jrs. were made to work harder than the final score of 4-1 would make it appear against the Toronto Junior Lynx on Sunday morning at J.C. Handley Field in Brandon, Florida, their quality of play, especially in the attacking third of the field, proved the difference as they won their second consecutive Super-20 championship.

As in prior games in the tournament, the Crew Jrs. were able to take the lead early as Toronto appeared tentative facing a side that had handed it a convincing defeat during the Midwest Division regular season. Ben Speas almost took advantage within the first five minute, a fierce volley flying just wide of the right post, but another miscue led to the opening goal as Eriq Zavaleta's shot after a poor clearance took a wicked deflection into the left corner of the net, leaving Lynx goalkeeper Matt Silva unable to recover.

The advantage was doubled shortly after as a fine driven cross from the right by A.J. Corrado was met by the head of Nick Haggland, who arrived late at the far post for an unmarked header.

Toronto was able to settle down as the half wore on and even had some good spells of possession

and pressure in the Columbus half. However, the Lynx were unable to find a telling cross, with the deliveries more often than not ending up behind the goal line instead of in the penalty area.

"I think our final balls were poor today, they're usually better quality," Toronto coach Duncan Wilde said. "I think that's part of the fatigue, I'm not sure they were quite as challenged in the group stage, looking at their scores, while we've been in a dogfight every game. I think we spent a lot of energy, but having said that I think they were the superior team when it came to quality and their composure, their build-up play and their patience. Their organization is very good, which is what I'd expect, I just hope we can learn from them and come back next year."

Columbus' Matt Walker had already had one opportunity saved by Silva as he knifed into the penalty area from the left midway through the second half, but he found the back of the net for the Crew Jrs. third after showing great composure to finish from a tight angle after beating Silva to a through-ball on the left side of the penalty area. And while Toronto was able to find the back of the net, Cameron Eisses' header from a corner the only goal the Crew Jrs. would concede for the tournament, Columbus restored their three-goal advantage shortly after as Speas scored his fifth goal of the tournament to cap the victory.

The victory, completing a season that saw the side go undefeated and draw just once in the regular season, was a satisfying one for Bliss, who said the commitment his players had shown was the key to their success this summer.

"When we started this in mid-May, we set the tone early, but they delivered it," Bliss said. "We set the environment for them. To me, [it was] the overall seriousness that the players approached the game with and the commitment they showed over the two-and-a-half month period."

CLARK GIVES TRIANGLE SUPER-20 TITLE

Ashley Clark's overtime goal gave Triangle FC a thrilling 4-3 victory against Reading United AC and the USL Women's Super-20 North American championship at J.C. Handley Park in Brandon, Florida.

Clark's goal came midway through the second half of overtime. Capping an incredible tournament, Clark made a late run into the penalty area, was picked out by Samantha Burch, and guided the ball into the upper corner with a fantastic sidefooted finish. In a thrilling game, Triangle kept



SUPER-20 FINALS



Reading at bay for the rest of overtime to capture the USL Women's Super-20 Championship.

"Big time players step up in big time moments," Triangle coach Pete Sadin said. "She scored a fantastic free kick and the winner in overtime, which was when we needed her to be at her best and she was fantastic."

The first half saw both teams share possession, with Reading claiming the majority of scoring chances. But Clark was a threat all tournament with three goals entering the match, and she turned provider as Triangle opened the scoring. Beating a defender out on the right flank, Clark cut inside and beat a Reading center back. The ball fell to Burch, who slotted the ball into the lower right corner of the net.

Within two minutes, Reading brought itself level. Madison Clemens found herself free at the corner of the penalty area, unleashing a low drive inside the near post. But while Reading continued to see more of the ball, Triangle still found a way to carve out chances. The constant pressure from Triangle put Reading on its heels and Clark nearly put her team ahead midway through the first half, after a rebound fell to her feet at the edge of the six-yard box. The shot went just wide of the target, much to the relief of the Reading defenders.

Triangle found its second goal just minutes later as Burch's first touch just outside the penalty area took her away from the Reading defenders. A great dipping strike sunk under the crossbar for her second goal of the game, giving Triangle a 2-1 halftime lead.

Reading got back on even terms early in the second half when Regina Stump was brought down inside the penalty area. A composed spot kick to the lower right corner leveled the score.

Soon after, Clark found herself back on the score sheet. A well-driven free kick was deflected at the top of the penalty area, but found its way to the corner of the goal for Clark's fourth goal of the tournament. Triangle then looked to apply the knockout blow to Reading and build on their 3-2 lead. Burch lifted ball over her marker and found herself in on a breakaway, but the goalkeeper saved for Reading.

As the game went from one end to the other, Reading's Melissa Rowan found another equalizer from the left side of the box. After a good first touch toward goal, she struck a low drive just inside the far post, leveling the score at 3-3. This thrilling contest continued to open up late in the match as both sets of players faced fatigue and intense heat.

Reading's late goal sent the game to overtime, but there Triangle which had defeated Reading 2-1 in the opening group game of the tournament for both teams, proved to have too much as Clark's goal gave Triangle its third Women's title in four years after taking victory in 2008 and 2009.











MAJOR BEACH SOCCER

ABOUT MB5

Created by USL Technical Director Peter Mellor, Major Beach Soccer joined the USL ranks in 2010. Having adorned the beaches of Florida for the past 21 years, beach soccer events feature small-sided games (5v5) on a smaller pitch. Major Beach Soccer provides social and promotional activities to players and fans of all ages during the multi-day events.

2012 MBS SCHEDULE

The 2012 Major Beach Soccer season features three tournaments throughout the state of Florida.

- Daytona Beach, June 8-10
- · Clearwater Beach, July 13-15
- Ft. Myers Beach, August 4-5

The 2011 Major Beach Soccer season set the standard for beach soccer in North America with USL hosting two inaugural events, the Major Beach Soccer National Championship and the FIFA Beach Soccer Coaching and Refereeing symposium.

SEASON IN REVIEW

Twelve teams qualified through multiple events for the opportunity to compete for the national championship in the first Major Beach Soccer



National Championship. Teams from the men's and women's open divisions competed on Clearwater Beach for the ultimate beach soccer title.



Simultaneously, Major Beach Soccer, along with US Soccer and USL, hosted the first FIFA Beach Soccer Coaching and Referring Symposium in North America. With 30 participants in attendance. FIFA officials conducted week-lona course educating referees and coaches about the tactics. technical aspect philosophy found within beach soccer.

FIFA officially recognized beach soccer in 2005 by hosting the first FIFA Beach Soccer World Cup in Rio de Janeiro.



GENERAL INFORMATION





AFFILIATIONS

USL is directly affiliated with the United States Soccer Federation (USSF), United States Adult Soccer Association (USASA), the Canadian Soccer Association (CSA), the Bermudan Football Association (BFA) and the Antigua & Barbuda Football Association (ABFA).

ROSTERS

USL rosters may consist of a maximum of 26 players, with 18 designated for each game. In the PDL, a maximum of eight (8) players may be over the age of 23. In USL PRO, each team is permitted a maximum of seven (7) foreign players on its active game-day roster and on its master roster. The PDL and W-League are permitted a maximum of eight (8) foreign players on rosters.

ROSTER FREEZE

Each USL league has a Roster Freeze Date after which no team may register any new players. For 2012, those dates are:

W-League: July 11 PDL: July 11

USL Super-20 League: July 13

USL PRO: July 20

Super Y-League: November 10

TRANSFER WINDOWS

From the 2011 season and until further notice, FIFA will not register player transfers that take place outside of the following transfer windows:

- January 15 through April 15 (primary window)
- July 15 through August 14 (secondary window)

AMATEUR PLAYER DEFINITION

An amateur player is defined by the following: A player who does not receive payment for playing soccer and who has signed an amateur registration form with U.S. Soccer or Canadian Soccer Association. Amateur players may be reimbursed for certain expenses as allowed by USSF/CSA/NCAA rules.

POINT SYSTEM

The standard FIFA (3-1-0) system awards three points for a regulation or overtime victory. In the case of a tie, each team will be awarded one point.

GAME CLOCK

All games are comprised of 90 minutes (two 45-minute halves). No overtime is utilized.

LAWS OF THE GAME

USL adheres to all the Laws of the Game as dictated by FIFA, soccer's international governing body.

SUBSTITUTIONS

Five (5) substitutions are allowed per league game with no re-entry permitted in USL PRO. Six (6) will be allowed in the PDL and W-League with no re-entry.

STANDINGS TIEBREAKERS

The breaking of ties in the final league standings, playoffs and finals is accomplished by applying the following criteria, listed in order of importance:

The following two guidelines will be followed during the implementation of USL tiebreakers for all ties involving three or more teams:

- 1) The tiebreaker will determine the winner first.
- 2) The tiebreaker will continue to be followed in order to determine the ranking of the remaining teams without restarting from the beginning.
- 1) Head-to-head record based on total points in league games
- 2) Total wins in league games
- 3) Goal difference in league games
- 4) Goals scored in league games
- 5) Total points within smallest grouping. If number of games is unequal, then point percentage will be used
- 6) Ranking based on points earned against top four group finishers. This tiebreaker will not be used if four or fewer teams comprise the group. If number of games is unequal, then point percentage applies.
- 7) Point percentage outside/smallest division or conference in League games
- 8) Total points in all regular season and Open Cup Qualifying games combined. If number of games is unequal, then point percentage applies 9) FIFA Fair Play Team with fewest disciplinary points in League games. (If number of games is unequal, points will be divided by games played to arrive at a common basis for comparison.)
- 10) Lottery conducted by USL at league office Point Percentage: number of total points earned /



maximum possible points (3 per game)

* Should more than two teams involved have played each other an UNEQUAL number of times, this tiebreaker will be skipped.

*Group: term used to describe the primary unit in which a team competes (i.e. PDL – Southwest Division)

*Point Percentage: number of total points earned / maximum possible points (3 per game)

SCHEDULES

USL PRO: Teams will once again play 24 games in the 2012 season with a maximum of four games played against any single opponent.

PDL: Each team plays 16 games during the regular season.

W-League: Each team plays 12-14 games during the regular season.

PLAYOFFS

Each league in USL has its own distinct playoff system that will determine the league champion.

USL PRO: The 2012 USL PRO Playoffs will include the top six finishers in the single-table format, with the No. 1 and No. 2 seeds receiving a first-round bye the weekend of August 24-26. The semifinals featuring the four remaining teams will be played the following weekend, with the 2012 USL PRO Championship set for the weekend of September 7-9. All playoff rounds feature a single-game knockout format.

PDL: Four berths from each conference will be available for 16 total across the league. Due to the Eastern Conference having three divisions, a bye and play-in format will be used to determine the four conference representatives that will move on to the Conference Semifinals.

The 16 playoff teams will meet for Conference Semifinal tournaments the weekend after the season concludes. The four conference champions will advance to National Semifinals the following weekend, hosted by two of the participants. The PDL Championship will be held the weekend of August 3-5 hosted by one of the participants.

W-League: The Ottawa Fury will host the 2012 USL W-League Championship presented by UMBRO, welcoming the three W-League conference champions July 27-29 to the Algonquin College Soccer Complex for the semifinals and final.

Eleven teams will advance to the postseason with one champion advancing from each conference. The three conference champions will join the Fury in Ottawa in a 'final four' format championship. The semifinals will be played on Friday, July 27 with the winners meeting for the 2012 W-League Championship on Sunday, July 29.

Central Conference Playoffs: The top four seeds from the Central Conference will advance to the Central Conference Championship.

Eastern Conference Playoffs: The top seed and the second-place team from the top seed's division advance to the Eastern Conference Championship, as do the division winners from the other two divisions.

Western Conference Playoffs: The top two teams meet in a conference championship match.

SINGLE PLAYOFF MATCHES

During postseason play, single games tied after regulation will be followed by two 15-minute overtime periods played in their entirety. If still tied, FIFA kicks from the penalty mark are used to determine the winner.

To view rules and regulations for the USL Super-20 League and USL Super Y-League, visit USLsoccer.com

NINE SELECTED FOR USL HALL OF FAME

MEN'S, WOMEN'S AND MISL WINGS CREATED

Nine men and women who have proven to be highly influential in North American soccer were chosen for induction into the United Soccer Leagues Hall of Fame in 2011. For the first time, the USL HOF was divided into three distinct wings to increase the recognition for those who have helped make USL a success through the years because of their tremendous efforts and personal sacrifices made on behalf of the sport of soccer in North America.

The USL Hall of Fame Class of 2011 was inducted at the USL Hall of Fame Banquet Presented by Demosphere on Friday, December 16, 2011 at the Hilton Clearwater Beach. Honorees were chosen through a vote of current Hall of Fame members and USL teams.

2011 USL MEN'S HALL OF FAME INDUCTEES

Builder - Kyle Krause, Des Moines Menace

Krause acquired majority ownership of the Menace in 1998 and created a dynamic, growing club that is one of the most successful soccer franchises in the country. He has expanded the youth side, essentially developing an entire program from beginner to professional. Average home game attendance hovers near 3,500 for the Menace, setting a PDL record in 2004. Krause's dedication can be seen by the continued success of PDL team and its players. The 2011 season marked the Menace's sixth trip to the US Open Cup and 11th to the playoffs. More than 50 Menace alums have gone on to careers in the ranks of USL PRO, MLS and other professional leagues.



The face of the Wilmington franchise, Irving has led the Hammerheads to two championship games, winning the USL Second Division title in 2003, the same year that the Hammerheads reached the quarterfinals of the U.S. Open Cup after defeating Major League Soccer's FC Dallas 4-1 in the fourth round. The Englishman was also pivotal in securing the return of the Hammerheads to Wilmington after hiatus in 2010, upon which he then led the side to second place in the USL PRO regular season standings.



Builder – Tim Schweitzer, Northern Virginia Majestics

The longtime general manager of Northern Virginia FC has spearheaded the development of thousands of players during the past 13 years. Not only is Northern Virginia one of the top youth clubs in the country with teams competing for regional and national titles, but the club has operated the W-League's Majestics since 1999. Northern Virginia FC is a full-service club dedicated to the USL vision of North American soccer development.

Coach – Lee Horton, Charlotte Lady Eagles

As the only head coach in the history of the Lady Eagles, Horton has been a model of consistency through the past 10 seasons. With an overall record of 107 wins, 31 losses and 9 ties, Horton has guided the team to eight playoff appearances including a W-League championship (2001), two championship game defeats (2000 and 2002), as well as conference championships (2000, 2001, 2002, 2006). Horton is a member of the North Carolina Soccer Coaches Hall of Fame and has been the head boys and girls soccer coach at Charlotte Latin School for more than 20 years, winning 11 NC State Championships during that time.











USL HALL OF FAME

Player - Florence Omagbemi, Hampton Roads Piranhas

Omagbemi was a key figure for the Hampton Roads Piranhas for seven seasons, helping the club capture the 2003 W-League Championship. Omagbemi appeared 76 times for the Piranhas as they won a pair of division titles in 2003 and 2004. Internationally, Omagbemi joined the Nigerian national team at age 16 and became captain at 17, playing at the 1991, 1995, 1999 and 2003 World Cups. She is Nigeria's most-capped player, and played in the 2000 Olympic Games in Australia. Omagbemi finished fourth in the voting for the top African women's player of the 20th Century by the Confederation of African Football.



Player – Christine Sinclair, Vancouver Breakers, Vancouver Whitecaps Women

The leading goal-scorer in the history of the Canadian Women's National Team, Sinclair played four seasons in the W-League for the Vancouver Breakers and the Vancouver Whitecaps Women. The dominant forward scored 23 goals and added 10 assists for the Whitecaps during her three-year spell with the club, and has been named the Canadian Soccer Association Women's Player of the Year each of the past six years (2005-2010), while also being nominated by FIFA for the World Player of the Year award five times.



2011 MISL HALL OF FAME INDUCTEES

Builder - Edwin Hale Sr., Baltimore Blast

Edwin Hale Sr. has twice been the principal owner of the Baltimore Blast, first owning the club from 1989-92 before re-purchasing the club in 1998. During Hale's second stint, the Blast have become a league power, winning their first league championship in almost two decades in 2003. That victory triggered a remarkable run of success that saw the Blast win another five championships, the most recent coming in 2009. In addition to his work with the Blast, Hale has also been a respected member of the Baltimore business community, and is currently the CEO of Visit Baltimore, formerly the Baltimore Area Visitors and Convention Association.



Coach – Keith Tozer, Milwaukee Wave

Keith Tozer has become an indoor soccer icon as the coach of the Milwaukee Wave, a position he has held since 1992. A former player, Tozer began his coaching career with the Louisville Thunder in 1984, winning a championship in 1987. Since becoming the Wave's coach, Tozer has won five championships while appearing in another four finals, claiming the club's first title in six seasons with victory in the 2010-11 MISL Championship.



Player - Tatu, Dallas Sidekicks, Wichita Wings

Tatu was one of the most accomplished players in the MISL's history, scoring 857 goals during his 19-year career, the second most in indoor soccer history. A dominant force for the Dallas Sidekicks, with whom he won four championships, Tatu won the league MVP award six times. Later in his career, he also acted as the player/coach for the Sidekicks, winning Coach of the Year honors in the 2003-04 season, one season after his retirement from the field.





USL HALL OF FAME

USL HALL OF FAME INDUCTEES

USI MEN'S HALL OF FAME

RI III NFRS

2002

Lynn Agee Anthony Bakker Mike Balson Joe Brown Enrique Cervantes Neil Macpherson Giles Malone Francisco Marcos Pat Parker

Devinder Sandhu Richard Stottler

2003

Brian Davidson Tom Enastrom Neil Farnsworth Bill George Chuck Jacob Buzz Lagos 2004

Jere Irwin Bob Lenarduzzi Jeff Robbins Joey Saputo Larry Smyth Hector Vega

2005

Jim DeDeus Steve Donner Dan Duggan Jim Duggan Frank DuRoss Chris Economides Chris Keenan Stephanie Keenan Cookie Ketcham Bobby Lennon

Shawn McDonald 2006

Steve Clamp Bruno Hartrell Nicole Hartrell Cliff Simmons 2008

Mo Sheta 2010

Betsy McAdams 2011

Kyle Krause

PLAYERS

2002

Chris Armas Brian McBride Tony Sanneh 2003 Mark Baena

2006

Marcelo Balboa Mike Cook Steve Famiglietta

Saeed Kadkhodaian Manny Lagos

Chris Melton Greg Nichols David Swissler

2007 Giovanni Savarese

Rob Ukrop 2008 Amos Magee Pat Onstad 2009

Paul Conway Scott Schweitzer 2010

Doug Miller

USL WOMEN'S HALL OF FAME

BUILDERS

2004

Doc Laumann Marcie Laumann 2005 Vincent Baldino

Jill McCabe 2006

Lyndelle Phillips Amy Snider 2011

Tim Schweitzer

COACHES 2003

Bill Palladino 2011 Lee Horton

PLAYERS

2002

Charmaine Hooper 2003

Kim Wyant 2006

Julie Foudy 2011

Florence Omagbemi Christine Sinclair

MISL HALL OF FAME

BUILDERS

2011

Ed Hale, Sr.

COACHES

2011 Keith Tozer

PLAYERS

2011

Tatu

10+ CLUBS

Albuquerque Geckos*, 2002 Austin Lone Stars*, 2002 Boston Renegades, 2005 Bradenton Academics, 2007 Brooklyn Knights, 2008 Cape Cod Crusaders, 2003 Carolina Dynamo*, 2002 Cascade Surge, 2004 Central Florida Kraze, 2008 Charleston Battery, 2002 Charlotte Eagles, 2002 Charlotte Lady Eagles, 2009 Chicago Fire PDL, 2010 Cocoa Expos. 2002 Connecticut Wolves, 2002 Des Moines Menace, 2003 DFW Tornados*, 2002 El Paso Patriots*, 2002 Fort Collins Force, 2006 Hampton Roads Piranhas, 2004 Indiana Invaders, 2007 Kalamazoo Kingdom, 2005 Kansas City Brass, 2007 Long Island Lady Riders, 2004 Long Island Rough Riders, 2003 Michigan Bucks, 2005 Minnesota Thunder, 2003 Montreal Impact, 2003 Nashville Metros*, 2002 New Hampshire Phantoms, 2005 New Jersey Wildcats, 2005 New York Magic, 2006 Northern Virginia Majestics, 2008 Northern Virginia Royals, 2007 Ocean City*, 2006 Orange County Blue Star, 2010 Ottawa Fury, 2009 Pittsburgh Riverhounds, 2010 Reading Rage, 2005 Rhode Island Stingrays, 2004 Richmond Kickers, 2002 Rochester Raging Rhinos, 2005 Rochester Rhinos Women*, 2005 Seattle Sounders, 2003 Seattle Sounders Women, 2010 Southern California Seahorses, 2010 Spokane Shadow, 2004 Thunder Bay Chill, 2009 Toronto Lynx, 2006 Vancouver Whitecaps*, 2002 Vancouver Whitecaps Women, 2010 Vermont Voltage, 2007 West Michigan Edge*, 2004 Westchester Flames, 2008 Western Mass Pioneers, 2007 Wilmington Hammerheads, 2005 Yakima Reds. 2004

Since the inception of what is now known as USL, the leagues have gone through many changes in name and format. The following is a brief rundown of the changes through the years.

USL QUICK TIMELINE

- 1986 Southwest Indoor Soccer League founded (SISL)
- 1988 Name changed to Southwest Independent Soccer League
- 1989 Outdoor league formed
- 1990 Name changed to Sunbelt Independent Soccer League
- 1991 Name changed to United States Interregional Soccer League (USISL)
- 1994 Teams split into amateur and professional status
- 1995 Debut of women's league (USWISL)
- 1995 Name changed to United Systems of Independent Soccer Leagues
- 1995 Separate pro (third division) and amateur men's leagues formed (Pro and Premier Leagues)
- 1995 USWISL name changed to W-League
- 1996 Higher level third division league formed (Select League)
- 1996 Indoor league name changed to I-League
- 1997 A-League becomes a member of USISL (see A-League historical timeline below)
- 1997 Select League eliminated with inclusion of A-League
- 1997 Pro League renamed D3 Pro League
- 1997 Premier League renamed Premier Development Soccer League (PDSL)
- 1997-98 Last season of I-League
- 1998 W-League splits into two levels, W-1 and W-2
- 1999 Name changed to United Soccer Leagues (USL)
- 1999 PDSL renamed Premier Development League (PDL)
- 1999 Super Y-League created
- 2002 W-League re-unified into one league
- 2003 D3 Pro League renamed USL Pro Select League (USL-PSL)
- 2004 USL-PSL renamed Pro Soccer League (PSL)
- 2005 A-League, PSL renamed USL First Division (USL-1) & USL Second Division (USL-2)
- 2010 USL PRO announced for 2011, combining USL-1 and USL-2
- 2011 USL purchases the Major Indoor Soccer League, begins operating league with 2011-12 season

USL PRO QUICK TIMELINE

- 1985 Western Soccer Alliance formed (WSA)
- 1988 American Soccer League (ASL)
- 1988 WSA renamed Western Soccer League (WSL)
- 1989 ASL and WSL play an overall championship game
- 1990 ASL, WSL merge into American Professional Soccer League (APSL), keep names as conferences
- 1995 APSL renamed A-League
- 2005 A-League renamed USL First Division (USL-1)
- 2010 USL-1 and USL-2 merged into USL PRO

USL STANDINGS POINT SYSTEMS

Indoor - Win 4 points, Shootout win 3 points, Shootout loss 1 point, Loss 0 points

1989 - Win 6 points, Shootout win 4 points, Shootout loss 2 points, 1 bonus point for each goal scored up to three (excluding shootout) win/lose

1996 - Win 3 points, Shootout win 1 point, Loss/Shootout loss 0 points

1999 - Win 4 points, Shootout win 2 points, Shootout loss 1 point, Loss 0 points, 1 bonus point for scoring three or more goals (excluding shootout) win/lose

2000 - Win 4 points, Draw 1 point, Loss 0 points, 1 bonus point for scoring three or more goals win/lose

2003 - Win 3 points, Draw 1 point, Loss 0 points

PRE-1997 USL-1 STANDINGS POINT SYSTEMS

1985 WSA - Win 3 points, Draw 1 point, Loss 0 points

1987 WSL - Win 3 points, Loss 0 points, 1 bonus point for each goal scored up to three win/lose

1988 WSL - Win 6 points, Loss 0 points, 1 bonus point for each goal scored up to three win/lose

1989 WSL - Win 6 points, PK win 4 points, PK loss 2 points, Loss 0 points, 1 bonus point for each goal scored up to three win/lose 1988 ASL - Win 3 points, Loss 0 points

1989 ASL - Win 3 points, PK win 2 points, PK loss 1 point, Loss 0 points

1991 APSL - Win 6 points, PK win 4 points, PK loss 2 points, Loss 0 points, 1 bonus point for each goal scored up to three win/lose 1995 - Win 3 points, Shootout win 2 points, Shootout loss 1 point, Loss 0 points

1996 - Win 3 points, Shootout win 1 point, Loss/Shootout loss 0 points

2011 USL PRO DIVISION

TEAM	TOTAL
Orlando City	5,415
Rochester	5,139
Wilmington	4,053
Charleston	3,501
Richmond	1,986
Harrisburg	1,406
Antigua	1,189
Pittsburgh	1,127
Charlotte	1,022
FC New York	819
Dayton	661
LA	440
Total	321,103
Average	2,230

2011 USL W-LEAGUE

TEAM	Total
Vancouver	1,258
DC United Women	803
Charlotte	544
Seattle	543
Dayton	492
Santa Clarita	474
Long Island	430
Virginia Beach	415
Atlanta	370
Northern Virginia	346
Quebec City	338
Fredericksburg	331
Victoria	267
Ottawa	254
LA	248
Colorado Rush	240
Rochester	231
Colorado Force	220
Laval	211
New Jersey Wildcats	205
North Jersey	196
Hamilton FC	170
Pali	111
London	109
New Jersey Rangers	103
Toronto	73
New York	22
Total	53,119
Average	333



2011 USL PDL

TEAM	Total
Fresno	4,511
Des Moines	3,372
Carolina	1,703
Portland	1,530
New Orleans	1,500
West Texas United	1,354
Ventura County	1,100
Chivas El Paso	1,067
FC JAX	1,029
Victoria	991
Laredo	929
Forest City London	868
Western Mass	795
Mississippi	732
Real Maryland	659
Michigan	616
Thunder Bay	599
Kitsap	568
BYU	568
St. Louis	549
RGV	508
Vermont	503
Jersey	458
Long Island	453
Ocean City	450
Virginia Beach	449
Reading United	337
Indiana	308
Nashville	290
River City	282
Ogden	278
New Hampshire	275
Baton Rouge	275
Fredericksburg	265
Vancouver	254
WSA Winnipeg	253
MPS Portland	
	251
Kansas City	228
Northern Virginia	208
Orange County	205
Ottawa	204
Los Angeles	197
Toronto	192
West Virginia	190
Akron	184
North Sound	182
Real Colorado	179
IMG Bradenton	178
Hamilton	167
Cincinnati	151
Southern California	150
Central Florida	129
Tacoma	126
Abbotsford	125
Springfield	113
Chicago	103
Bermuda	96
Brooklyn	69
Washington	66
LA Blues 23	65
Central Jersey	63
Ft. Lauderdale	60
Westchester	55
New Jersey	45
Total	277,27
Average	542
Average	344



USL PRO HISTORY

2011 USL PRO HONORS

Scoring Champion Jhonny Arteaga, F.C. New York

Goal Scoring Champion Jhonny Arteaga, F.C. New York

Assist Champion Tadeu Terra, F.C. New York

GAA Champion Miguel Gallardo, Orlando City

Most Valuable Player Lawrence Olum, Orlando City Rookie of the Year Luke Mulholland, Wilmington Hammerheads

Coach of the Year Adrian Heath, Orlando City

Defender of the Year Rob Valentino, Orlando City

Goalkeeper of the Year Miguel Gallardo, Orlando City

2011 USL PRO STANDINGS

American Division	GP	w	L	Т	GF	GΑ	Pts
Orlando City	24	15	3	6	36	16	51
Wilmington Hammerheads	24	14	7	3	42	30	45
Richmond Kickers	24	12	7	5	35	21	41
Charleston Battery	24	10	9	5	24	25	35
Charlotte Eagles	24	9	9	6	32	29	33
Antigua Barracuda	24	9	13	2	32	32	29
National Division	GP	w	L	т	GF	GA	Pts
Rochester Rhinos	24	12	8	4	31	23	40
Harrisburg City Islanders	24	10	7	7	37	30	37
Los Angeles Blues	24	8	7	9	34	29	33
Pittsburgh Riverhounds	24	7	11	6	23	32	27
F.C. New York	24	6	11	7	27	37	25
Dayton Dutch Lions	24	2	16	6	21	54	12

^{*} received one point deduction for use of inelegible player

2011 USL PRO PLAYOFFS

American Division Semifinals

Orlando City 3, Charleston Battery 1 Richmond Kickers 0, Wilmington Hammerheads 0 Richmond wins in penalty shootout 5-4

National Division Semifinals

Rochester Rhinos 4, Pittsburgh Riverhounds 0 Harrisburg City Islanders 3, Los Angeles Blues 2

American Division Final

Orlando City 3, Richmond Kickers 0

National Division Final

Harrisburg City Islanders 2, Rochester Rhinos 1

USL PRO Championship

Orlando City 2, Harrisburg City Islanders 2 Orlando City wins in penalty shootout 3-2

2 R

2011 Scoring Leaders									
Points	GP	Player Name	Team						
27	21	Jhonny Arteaga	New York						
		Luke Mulholland	Wilmington						
	24	Matthew Delicate	Richmond						
	20	Andriy Budnyy	Wilmington						
		Jose Ángulo	Harrisburg						
		Jainey Touray	Harrisburg						
			Orlando						
			Orlando						
			Wilmingtor						
			Los Angele						
		George Davis IV	Dayton Dayton Dayton						
			Harrisburg						
			Charleston						
			Charlotte						
			Charlotte						
		Darren Toby	Charlotte						
		Jason Yeisley	Pittsburgh						
			Rochester						
12	23	Jeremy Deighton	Pittsburgh						
	Points	Points GP 27 21 23 23 24 22 20 21 24 20 21 19 17 18 22 17 16 23 16 23 16 24 15 22 15 24 12 21 22 21	Points GP						

2

2011 Goal Scoring Leaders									
Rank	Goals	GP	Player Name	Team					
1	13	21	Jhonny Arteaga	New York					
2	10	24	Matthew Delicate	Richmond					
3	9	22	Maxwell Griffin	Orlando					
	9	23	Luke Mulholland	Wilmington					
	9	24	Jose Angulo	Harrisburg					
6	8	17	Jamie Watson	Orlando					
	8	20	Andriy Budnyy	Wilmington					
	8	23	Andrew Welker	Harrisburg					
9	7	19	Chris Banks	Wilmington					
	7	21	Sainey Touray	Harrisburg					
	7	23	Salieu Bundu	Charlotte					
	7	23	George Davis	Dayton					

2011 Assist Leaders

Rank	Assists	GP	Player Name
1	8	20	Tadeu Terra
2	7	24	Jorge Herrera
3	6	20	Andriy Budnyy
	6	21	Sainey Touray
5	66544444444444444444444444444444444444	23	Luke Mulholland
6	4	13	Cesar Rivera
	4	15	Quinton Griffith
	4	16	Brian Ombiji
	4	18	Akeem Priestley
	4	20	Tom Parratt
	4	21	J.T. Noone
	4	23	Stanley Nyazamba
	4	23	Tony Donatelli
	4	24	Sascha Goerres
	4	24	Jimmy Banks
	4	24	Nicholas Paterson
	4	24	Thomas Gray

2011 GAA Leaders

Rank	GAAs	GP	Player Name
1	0.681	21	Miguel Gallardo
2	0.846	11	Andrew Dykstra
3	0.913	23	Ronnie Pascale
4	0.956	23	Neal Kitson
5	1.166	18	Brock Duckworth
6	1.200	20	Oscar Dautt
7	1.208	24	Eric Reed
8	1.210	19	Keita De Castro
9	1.300	20	Chase Harrison
10	1.304	12	Hunter Gilstrap

Team Orlando Charleston Richmond Rochester Wilmington Los Angeles Charlotte Antigua Harrisburg Pittsburgh

Team New York Charlotte Wilmington Harrisburg

Wilmington Los Angeles Antigua

Harrisburg Los Angeles Wilmington

Harrisburg Richmond Rochester Richmond Rochester Charleston Pittsburgh

^{*}Minimum 1200 minutes played



2009 USL First Division Honors

MVP MVP: Scoring Champion: Goal Scoring Champion: Assist Leaders:

GAA Champion: Rookie of the Year: Goalkeeper of the Year: Defender of the Year: Coach of the Year: Executive of the Year: Organization of the Year:

2008 USL First Division Honors Joey Gjertsen Alex Afonso Alex Afonso Jonathan Steele Matt Jordan Osvaldo Alonso Bill Gaudette Cristian Arrieta Colin Clarke Andrew Bell

MVP MVP: Scoring Champion: Goal Scoring Champion: Assist Leader: GAA Champion: Rookie of the Year: Goalkeeper of the Year: Defender of the Year: Coach of the Year: Executive of the Year: Organization of the Year:

2007 USL First Division Honors Sebastien Le Toux Dan Antoniuk Sebastien Le Toux Charles Gbeke Dan Antoniuk Josh Wicks Jay Needham Josh Wicks David Hayes Gavin Wilkinson Bart Wiley

MVP: Scoring Champion: Goal Scoring Champions:

Assist Leader:
GAA Champion:
Rookie of the Year:
Goalkeeper of the Year:
Defender of the Year:
Coach of the Year:
Executive of the Year:
Organization of the Year

2006 USL First Division Honors MVP: Scoring Champions:

Goal Scoring Champions:

Assist Leader: Goalkeeper of the Year: Rookie of the Year: Defender of the Year: Coach of the Year: Executive of the Year: Organization of the Year:

2005 USL First Division Honors Jason Jordan Jason Jordan Jason Jordan Jason Jordan Hugo Alcaraz-Cuellar Greg Sutton Dan Kennedy Taylor Graham Nick De Santis Paul Sterbenz

2005 USL First Division H MVP: Scoring Champion: Goal Scoring Champion: Assist Leader: Goalkeeper of the Year: Rookie of the Year: Rookie of the Year: Coach of the Year: Executive of the Year: Organization of the Year:

2004 A-League Honors MVP. Scoring Champion: Goal Scoring Champions:

Assist Leader: Goalkeeper of the Year: Rookie of the Year: Defender of the Year: Coach of the Year: Executive of the Year: Organization of the Year:

2003 A-League Honors

MVP: Scoring Champion: Goal Scoring Champion: Assist Leader:

Goalkeeper of the Year: Rookie of the Year: Defender of the Year: Coach of the Year: Executive of the Year: Organization of the Year:

2002 A-League Honors MVP: Scoring Champion: Goal Scoring Champion:

Assist Leader:

Goalkeeper of the Year: Rookie of the Year: Defender of the Year: Young Defensive PoY: Young Offensive PoY: Coach of the Year: Executive of the Year: Organization of the Year:

Cristian Arrieta
Mandjou Keita
Charles Gbeke
Ricardo Sanchez
Wes Knight
Dusty Hudock
Marcus Haber
Steve Cronin
Cristian Arrieta
Gavin Wilkinson
Merrit Paulson

Puerto Rico Portland Montreal Minnesota Vancouver Charleston Vancouver Portland Puerto Rico Portland Portland Portland

Vancouver Miami Miami Puerto Rico Montreal Charleston Puerto Rico Puerto Rico Puerto Rico Charleston Puerto Rico

Seattle Atlanta Seattle Montreal Atlanta
Portland
Puerto Rico
Portland
Atlanta
Portland
Atlanta
Portland Seattle Charleston

Montreal Miami Seattle Miami Seattle Miami Montreal Seattle Montreal Charleston Rochester

Montreal

Vancouve Vancouve Vancouver Portland Montreal Puerto Rico Seattle Montreal Richmond Rochester

Virginia Beach Virginia Beach Virginia Beach Portland

Greg Sutton
Dante Washington
Dante Washington
Alan Gordon
Hugo Alcarez-Cuellar
Greg Sutton
Alan Gordon
Gabe Gervais
Bobby Howe
Jim Taylor Montreal Portland Montreal Portland Montreal Portland Portland

Greg Sutton
Romario
Cam Weaver
Romario
Cam Weaver
Zinho
Greg Sutton
Cam Weaver
Gabriel Gervais
Mike Anhaeuser
Matthew Ford

Thiago Martins Thiago Martins Thiago Martins Greg Howes Ricardo Villar Greg Sutton David Testo Gabe Gervais Bob Lilley Adrien Hanauer Pittsburgh Pittsburgh Pittsburgh Milwaukee Pittsburgh Montreal Richmond Pittsburah Montreal Montreal Seattle Minnesota

Leighton O'Brien McKinley Tennyson Fadi Áfash McKinley Tennyson Fadi Afash McKinley Tennyson Eduardo Sebrango John Menyongar Leighton O'Brien Dusty Hudock Niki Budalic Mark Watson Destin Makumbu McKinley Tennyson Brian Schmetzer Jim Froslid Seattle Portland Portland Portland Portland Montreal Minnesota Seattle Charleston Toronto Charleston Milwaukee Portland Seattle Seattle

2001 A-League Honors

MVP MVP: Scoring Champion: Goal Scoring Champion: Assist Leader: GAA Champion: Goalkeeper of the Year: Rookie of the Year: Defender of the Year: Coach of the Year: Crach of the Year: Organization of the Year:

2000 A-League Honors MVP: Scoring Champion:

Goal Scoring Champion:

Assist Leader: Goalkeeper of the Year: Rookie of the Year: Defender of the Year: Coach of the Year: Executive of the Year: Organization of the Year:

1999 A-League Honors MVP: Scoring Champion: Goal Scoring Champion:

Assist Leader Assist Leader: Goalkeeper of the Year: Rookie of the Year: Defender of the Year: Coach of the Year: Executive of the Year: Organization of the Year: USL Progress Award:

1998 A-League Honors

MVP: MVP:
Scoring Champion:
Goal Scoring Champion:
Assist Leader:
Goalkeeper of the Year:
Rookie of the Year:
Defender of the Year:
Coach of the Year:

1997 A-League Honors MVP:

MVP: Scoring Champion: Goal Scoring Champion: Assist Leader: Goalkeeper of the Year: Rookie of the Year: Coach of the Year:

1996 APSL Honors

MVP: MVP: Scoring Champion: Goal Scoring Champion: Assist Leader:

Goalkeeper of the Year: Rookie of the Year: Coach of the Year: 1995 APSL Honors

MVP: MVP: Scoring Champion: Goal Scoring Champion: Assist Leader:

Goalkeeper of the Year: Rookie of the Year: Defender of the Year: Referee of the Year: Coach of the Year:

1994 APSL Honors MVP: Scoring Champion:

Goal Scoring Champion: Assist Leader: Goalkeeper of the Year: Rookie of the Year: Coach of the Year:

1993 APSL Honors

MVP: Scoring Champion: Goal Scoring Champion: Assist Leader: Goalkeeper of the Year: Rookie of the Year: Coach of the Year:

1992 APSL Honors

MVP: Scoring Champion: Goal Scoring Champion: Assist Leader: Goalkeeper of the Year: Rookie of the Year: Coach of the Year:

Paul Conway Paul Conway, 47 Paul Conway, 27 Jaymie Baylie, 11 Jon Busch, 0.60 Jon Busch Robbie Aristidemo Rick Titus Dale Mitchell Chris Economides

Digital Takawira
Digital Takawira, 4
Paul Conway, 42
Paul Conway, 17
Greg Howes, 17
John Menyongar,
Temoc Suarez, 11
Scott Vallow
Greg Howes
Scott Cannon
Neil Megson
Bob Lenarduzzi 42

John Swallen Niall Thompson, 47 Mark Baena, 20 Niall Thompson, 20 John Sulentic, 19 John Swallen Greg Simmonds Scott Schweitzer Paul Riley Bill Manning

Mark Baena Mark Baena, 51 Mark Baena, 24 John Ball, 15 Pat Onstad Mike Burke Scott Schweitzer Pat Ercoli

Doug Miller Doug Miller, 51 Doug Miller, 18 Garret Kusch, 10 Dusty Hudock Stern John Bob Lilley

Wolde Harris, 42 Doug Miller, 18 Wolde Harris, 8 Casten Siersbaek, 8 Paulo Ceccarelli Wolde Harris Lorne Donaldson

Peter Hattrup, 30 Peter Hattrup, 30 Peter Hattrup, 11 Peter Hattrup, 8 Paul Dougherty, 8 Marcus Hahnemann Giuliano Oliviero John Doyle Esfandiar Baharmast Alan Hinton

Paulinho Paulinho, 27 Paul Wright, 27 Paul Wright, 12 Shawn Medved, 11 Marcus Hahnemann Jason Dunn Alan Hinton

Paulinho Paulinho, 37 Paulinho, 15 Hector Marinaro, 12 Jim St. Andre Jason Devos Ken Fogarty

Taifour Diane Jean Harbor, 30 Jean Harbor, 13 Ralph Black, 8 Mark Dodd Taifour Diane Ricky Hill

Charleston Charleston Charleston Nashville Hershey Hershey Toronto Vancouver Vancouver Rochester Charlotte

Milwaukee Milwaukee Charleston Charleston Seattle Minnesota Charleston Rochester Seattle Richmond Seattle Seattle Vancouver Richmond

Minnesota Vancouver Seattle Vancouver Vancouver Vancouver Minnesota Hershey Rochester Long Island Minnesota Pittsburgh Atlanta

Seattle Seattle Seattle Staten Island Rochester Charleston Rochester Rochester

Rochester Rochester Vancouve Seattle New Orleans Hershey

Colorado Colorado Rochester Colorado Colorado Montreal Colorado Colorado

Seattle Seattle Seattle Seattle Montreal Seattle Vancouver Atlanta

Seattle

Los Angeles Los Angeles Los Angeles Los Angeles Seattle Seattle Seattle Seattle

Los Angeles Los Angeles Los Angeles Toronto Colorado Montreal Tampa Bay

Colorado Tampa Bay Tampa Bay Tampa Bay Colorado Colorado Tampa Bay



MVP-Scoring Champion: Goal Scoring Champion: Assist Leader: Assist Leader: Goalkeeper of the Year: Rookie of the Year: Coach of the Year:

Jean Harbor Jean Harbor, 45 Jean Harbor, 17 Jean Harbor, 11 Mark Dougherty Ezekiel Doe Gary Hindley

1990 ASI Conference Honors

Phillip Gyau Mike Masters, 32 Mike Masters, 14 David Byrne, 10 MVP-MVP: Scoring Champion: Goal Scoring Champion: Assist Leader: Goalkeeper of the Year: Rookie of the Year: Coach of the Year: Dale Caya Steve Pittman Thomas Rongen

1990 WSL Conference Honors

Mark Dodd Chance Fry, 39 Chance Fry, 17 John Bain, 10 Mark Dodd MVP: Scoring Champion:
Goal Scoring Champion:
Assist Leader:
Goalkeeper of the Year:

Maryland Maryland Maryland Maryland Maryland S.F. Bay Colorado

Maryland Albany Albany Tampa Bay Penn-Jersey Fort Lauderdale Fort Lauderdale

Colorado Seattle Seattle Portland

1989 WSI Honors

MVP. MVP: Scoring Champion: Goal Scoring Champion: Assist Leader: Goalkeeper of the Year:

1988 WSL Honors MVP:

Scoring Champion: Goal Scoring Champion: Assist Leader:

Goalkeeper of the Year:

Kasev Keller Jerome Watson, 27 Steve Corpening, 11 Jerome Watson, 7 Kasey Keller

Marcelo Balboa Scott Benedetti, 16 Scott Benedetti, 8 Justin Fashanu, 4 Eddie Henderson, 4 Jeff Koch

Portland San Diego San Francisco San Diego Portland

San Diego F.C. Portland F.C. Portland Los Angeles Seattle

USL FIRST DIVISION ALL-LEAGUE TEAMS

2009 All League First Team Portland Charleston Puerto Rico Charleston Portland Steve Cronin GDDDDMMMFFF Nelson Akwari Cristian Arrieta Matt Bobo David Hayes Daniel Paladini Carolina Portland Minnesota Ryan Pore Ricardo Sanchez Charles Gbeke Mandjou Keita Vancouver Portland Johnny Menyongar Rochester

2009 All League Second Team Bill Gaudette Stephen deRoux Cameron Knowles John Krause Mark Schulte Martin Nash Puerto Rico Montreal Portland Puerto Rico Carolina Vancouver Lawrence Olum Jonathan Steele David Testo Marlon James Minnesota Puerto Rico Montreal Vancouver Eddie Johnson Austin

2008 All League First Team

Bill Gaudette Puerto Rico Puerto Rico GDDDDDMMMMFF Cristian Arrieta Taylor Graham David Hayes Nevio Pizzolitto Seattle Atlanta Montreal Charleston Minnesota Osvaldo Alonso Stephen deRoux Vancouver Puerto Rico Miami Martin Nash Jonathan Steele Alex Afonso Macoumba Kandji Atlanta

2008 All League Second Team

Matt Jordan Montreal
Wesley Charles
Takashi Hirano Vancouve
Cameron Knowles
Scott Palguta Rocheste
Leonardo Di Lorenzo Montreal Vancouver Vancouver Vancouver Portland Rochester Johnny Menyongar Ricardo Sanchez Matt Watson Sebastien Le Toux Rochester Minnesota Carolina Seattle Eduardo Sebrango Vancouver

2007 All League First Team Josh Wicks Portland G Josh Wicks
Gabriel Gervais
David Hayes
Cameron Knowles
Stephen Armstrong
Andrew Gregor Montreal Atlanta Portland Charleston Portland MMFFF Martin Nash Vancouver Zinho Dan Antoniuk Miami Atlanta Rochester Hamed Diallo Sebastien Le Toux Seattle

2007 All League Second Team

G Matt Jordan Montreal Taylor Graham Steve Klein Scot Thompson Seattle Vancouver Portland Puerto Rico Marco Velez Puerto R Leonardo Di Lorenzo Montreal Brian Farber Minnesot Minnesota Kupono Low Carolina

M Johnny Menyongar F Charles Gbeke F Roger Levesque

2006 All League First Team

Montreal Montreal

06 All League First 1
Greg Sutton
Gabriel Gervais
Geordie Lyali
Mauricio Segovia
Andrew Gregor
Ben Hollingsworth
Luke Kreamalmeyer
Zinho
Joey Gjertsen
Romario
Cam Weaver

2006 All League Second Team

Scott Vallow Kenney Bertz Matt Bobo Steve Klein Vancouver
Nevio Pizzolitto Montreal
Jeff Clarke Vancouver
Leonardo Di Lorenzo Montreal Rodrigo Rios Gavin Glinton Alen Marcina Greg Simmonds 2005 All League First Team

Puerto Rico Virginia Beach Greg Sutton
Gabe Gervais
Taylor Graham
Scot Thompson
Hugo Alcaraz-Cuellar
Mauro Biello
Steve Klein
Kirk Wilson Montreal Montreal Seattle
Portland
Portland
Montreal
Vancouver Rochester Atlanta Vancouver Puerto Rico

> Richmond Montreal Virginia Beach Minnesota

Atlanta Puerto Rico

Portland Minnesota

Minnesota

Minnesota

Richmond Montreal Montreal

Milwaukee

Virginia Beach

Atlanta

Portland Portland

Montreal

Rochester

Montreal Vancouver Puerto Rico Seattle Charleston Portland Miami

Vancouver

Rochester

Rochester

Atlanta Charleston Puerto Rico

Atlanta

2005 All League Second Team Seattle Charleston

Preston Burpo
Ben Hollingsworth
Peter Luzak
Nevio Pizzolitto
Darren Caskey
Jeff Matteo
Rodrigo Rios
Petter Villegas Dan Antoniuk Johnny Menyongar Melvin Tarley

Fabian Dawkins Jason Jordan Mauricio Salles

2004 All A-League First Team Montreal

Greg Sutton Dustin Branan Gabriel Gervais GDD Peter Luzak Mauro Biello Sandro Grande Alex Pineda-Chacon Johnny Torres Byron Alvarez Alan Gordon Dante Washington

2004 All A-League Second Team

Joe Warren Craig Demmin Nevio Pizzolitto Mark Watson Minnesota Rochester Montreal Charleston M Hugo Alcarez-Cuellar Portland
M Justin Evans Charlest
M Alfredo Valente Vancouv
M Richie Williams Richmon
F Mac Cozier Atlanta
F Ali Gerba Toronto
F Greg Howes Milwauke Charleston Vancouver Richmond Atlanta Toronto Milwaukee

2003 All A-League First Team 03 All A-League Fir Greg Sutton Gabe Gervais Danny Jackson John Wilson Roland Aguilera Marco Ferruzzi Andrew Gregor Ricardo Villar Thiago Martins Doug Miller Dante Washington Montreal Montreal Seattle Charleston Virginia Beach Richmond Seattle Pittsburgh Pittsburgh Virginia Beach

2003 All A-League Second Team 03 All A-League Se Rich Cullen Scott Schweitzer Steve Shak Alan Woods Ted Chronopoulos Oliver Heald Ze Roberto David Testo Byron Alvarez Greg Howes Kevin Jeffrey Seattle Rochester Minnesota Charleston Charleston Vancouver Montreal Richmond Portland Milwaukee Richmond

2002 All A-League First Team Dusty Hudock Gabriel Gervais Destin Makumbu Mark Watson Charleston Montreal Milwaukee Charleston Andrew Gregor Leighton O'Brien Brian Piesner Lenin Steenkamp Seattle Seattle Atlanta Rochester F Brian Ching Eduardo Sebrango Seattle McKinley Tennyson Portland

2002 All A-League Second Team Preston Burpo
Craig Demmin
Linval Dixon
Mark Schulte
Mauro Biello
Luis DaGama
Jose Gomez
Steve Kindel
Fadi Afash
Josh Henderso Seattle Rochester Charleston Minnesota Montreal El Paso Charlotte Vancouver Portland Richmond Josh Henderson John Menyongar Minnesota

2001 All A-League First Team

Jon Busch
Scott Schweitzer
Rick Titus
Gilbert Jean-Baptiste
Philipe Godoy
Stoian Mladenov Hershey GDDDMMMMFF Rochester Vancouver Charleston Milwaukee Rochester Leighton O'Brien Temoc Suarez Paul Conway Kevin Jeffrey Seattle Connecticut Charleston Richmond Dustin Swinehart Charlotte



2001 All A-League Second Team

Matt Napoleon James Wall Brent Sancho Jason Annicchero John Ball GDDDMMMMFFF Portland John Ball Lenin Steenkamp Kevin Knight Steve Kindel Jacob Fenger Digital Takawira Rodrigo Costa Indiana

Nashville Portland Atlanta Charleston Rochester Richmond Vancouver Nashville Milwaukee

2000 All A-League First Team

Scott Vallow Chris Fox Craig Demmin Scott Cannon Scott Schweitzer Brian Loftin GDDDDMMMFFF Yari Allnutt Stoian Mladenov Paul Conway Darren Sawatzky Digital Takawira

Rochester Richmond Rochester Richmond Rochester Milwaukee Rochester Minnesota Charleston Seattle Milwaukee

2000 All A-League Second Team

Theo Zagar Toronto
Gilbert Jean-Baptiste
Adrian Serious
David Banks
Rick Titus
Lenin Steenkamp
Gerard Lucey
Martin Nash
Rochester
Long Island
Rochester
Long Island
Rochester
Long Island
Rochester
Rochester
Long Island
Rochester
GDDDDDMMM Martin Nash Dwayne DeRosario John Menyongar Greg Howes

Long Island Rochester Richmond Minnesota Seattle

1999 All A-League First Team

John Swallen Scott Schweitzer Craig Demmin Tenywa Bonseu GDDDDDM Kalin Bankov Carlos Farias Mac Cozier Mauro Biello Mark Baena Ernest Inneh Niall Thompson

Minnesota Rochester Rochester Pittsburgh Minnesota San Diego Jacksonville Rochester Seattle Staten Island Vancouver

1999 All A-League Second Team

Pat Onstad GDDDMM Jose Vasquez
John Coughlin
Gilbert Jean-Baptiste
Charleston Ian Russell John Sulentic Marvin Oliver Jamel Mitchell Paul Conway Darko Kolic Onandi Lowe

Rochester Seattle Vancouver Staten Island Hershey Charleston Long Island Richmond Rochester Rochester Nashville Rochester Rochester Staten Island Montreal

1998 All A-League First Team

98 All A-League I Pat Onstad Scott Schweitzer Gabe Eastman Craig Demmin Yari Allnutt John Ball Mauro Biello Lee Tschantret Amos Magee Darren Tilley GDDDMMMMFF

Hershey Minnesota Rochester Seattle

1998 All A-League Second Team Joe Cannon
Carl Fletcher
Steve MacDonald
Omid Namazi
Kevin Anderson
Jason Cairns
Antonio Robles
Kirk Wilson San Diego Montreal Vancouver Vancouver Staten Island Minnesota Cincinnati San Diego El Paso New Orleans Charleston US Pro-40 Kirk Wilson Gary Glasgow Mike Burke Josh Wolfe

1997 All A-League First Team

Dusty Hudock John Limniatis Scott Schweitzer Mark Watson Seattle GDDDDM Montreal Carolina Seattle Long Island Carolina Travis Rinker Yari Allnutt Mauro Biello Garret Kusch Mark Baena M Montreal Vancouver California

Doug Miller Stern John Rochester

1997 All A-League Second Team Paolo Ceccarelli Don Gramenz Robert Rosario Bill Sedgewick Dan Anguelov John Smith Nick DeSantis Montreal Minnesota GDDDDMMMFF Carolina Montreal Richmond Nashville Montreal Domenic Mobilio Stever Patterson Darren Tilley Vancouver Colorado Montreal Mike Gailey Seattle

1996 All A-League Tea Paolo Ceccarelli
Carlos Llamosa
John Limniatis
Rene Rivas
Wade Webber
Nick DeSantis
Anthony McCreath
Martin Nash
Wolde Harris Montreal New York Montreal Rochester Seattle Montreal Colorado Vancouver Wolde Harris Doug Miller Domenic Mobilio Colorado Rochester

1995 All A-League Team 995 All A-League Team
Marcus Hahnemann
Dan Calichman
John Doyle
Robin Fraser
Steve Trittschuh
Geoff Aunger
Paul Dougherty
Peter Haltrup
Livid Barker
Staale Soebye
Seattle
New York
Allanta
Colorado
Colo GDDDDDMMMMFF

1994 All A-League First Team

Marcus Hahnemann Robin Fraser Neil Megson Danny Pena Steve Trittschuh Seattle Colorado Seattle GODDOMMMAFE Seattle Los Angeles Fort Lauderdale Colorado Seattle Vancouver Los Angeles Seattle Los Angeles Danny Pena Steve Trittschuh Ted Eck Shawn Medved Dale Mitchell Paulinho Chance Fry Paul Wright

1994 All A-League Second Team

1994 All A-League
G Pat Harrington
D Jeff Agoos
D Billy Crook
James Dunn
D Robert Lipp
M Nick Dasovic
M Jason Farrell
M Dave Hoggan
M Dominic Kinnea
F Jean Harbor Montreal Los Angeles Seattle Seattle Colorado Nick Dasovic Jason Farrell Dave Hoggan Dominic Kinnear Montreal Seattle Seattle Fort Lauderdale Montreal Ė Jason Dunn Seattle

1993 All A-League First Team

Paul Dolan
Paul Dolan
Patrice Ferri
Robin Fraser
Danny Pena
Mark Watson
Paul Dougherty
Ted Eck
Ivor Evans
Paulinho
Paul Wright
Taifour Diane GDDDDMM Taifour Diane

Vancouver Montreal Colorado Los Angeles Vancouver Tamna Bay Colorado Vancouver Los Angeles Los Angeles Colorado

1993 All A-League Second Team

G Ian Feuer
D Jason Dev
D Steve Mac
D Kim Roent
D Mark Sante
M Chad Asht
M Bryan Hayi
M Pierre Mori
M Steve Tritts
F Domenic N
F Hector Mai Los Angeles Montreal Jason Devos Steve MacDonald Kim Roentved Mark Santel Chad Ashton Montreal Vancouver Colorado Colorado Colorado Colorado Tampa Bay Vancouver Bryan Haynes Pierre Morice Steve Trittschuh Domenic Mobilio Vancouver Hector Marinaro

1992 All A-League First Team

Bill Andracki Robin Fraser Danny Pena Steve Pittman Tampa Bay Colorado San Francisco Fort Lauderdale GDDD

Steve Trittschuh Ricky Hill Dominic Kinnear Jorge Salazar Keyin Sloan Taifour Diane Jean Harbor

Tampa Bay Tampa Bay San Francisco San Francisco Tampa Bay Colorado Tampa Bay

1992 All A-League Second Team

Mark Dodd John Doyle Troy Edwards Derek Van Rheenan Arturo Velazco Chad Ashton Colorado San Francisco Fort Lauderdale San Francisco GDDDDDM Miami Colorado Diego Mandagaran Kim Roentved Ezekiel Doe Ted Eck Miami Colorado Miami Colorado Peter Isaacs San Francisco

1991 All A-League First Team 1991 All A-League First
G Mark Dougherty
D Marcelo Balboa
D Troy Dayak
D Danny Pena
D Derek Van Rheenan
M Ramiro Borja
M Kevin Sloan
M Townsend Qin
F Ezeklel Doe
F Jean Harbor San Francisco
San Francisco
San Francisco
San Francisco
San Francisco
San Francisco
Albany
Maryland
San Francisco Colorado Maryland Fort Lauderdale Derek Sanderson

1991 All A-League Second Team 991 All A-League Se Scoop Stanisic Robin Fraser Paul Mariner Jimmy McGeough Chris Reif Marcelo Carrera Paul Dougherty Dominic Kinnear Chance Fry Brian Haynes Mike Masters ond Team
Albany
Colorado
Albany
Albany
Maryland
Tampa Bay
Fort Lauderdale
San Francisco
San Francisco
Maryland
Albany GDDDDDMMM

1990 All ASL Conf. First Team

Dale Caya Brian Ainschough George Gelnovatch Paul Mariner Penn-Jersey Penn-Jersey Penn-Jersey GDDDDDMMMFFF Penn-Jersey Albany Fort Lauderdale Albany Tampa Bay Fort Lauderdale Penn-Jersey Steve Pittman Chico Borja David Byrne Marcelo Carrera Dan Donigan Philip Gyau Jean Harbor Maryland Maryland

1990 All ASL Conf. Second Team

G Arnie Mausser
D Jimmy McGeough
D Chris Reif
D Thomas Rongen
D Dave Smyth
M Paul Dougherty
M Eric Eichmany Fort Lauderdale Fort Lauderdale Maryland Fort Lauderdale Albany Orlando Fort Lauderdale Penn-Jersey Dave Smyth
Paul Dougherty
Eric Eichmann
Pat O'Kelly
Mike Masters Albany Washington S Bruce Murray Paul Riley New Jersey

1990 All WSL Conf. First Team

Mark Dodd
Marcelo Balboa
John Doyle
Robin Fraser
Danny Pena
Dominic Kinnear
Fran O'Brien
George Pastor
Chance Fry
Mark Kerlin
Townsend Oin Colorado San Francisco San Francisco Colorado Los Angeles San Francisco Seattle Salt Lake Seattle Arizona Townsend Qin San Francisco

1990 All WSL Conf. Second Team 90 All WSL Conf. Set Anton Nist Steve Eise Paul Krumpe Derek Van Rheenan Wade Webber John Bain Mike Fox Jeff Rogers Dzung Tran Scott Benedetti Paul Wright San Diego Colorado Santa Barbara San Francisco Seattle Portland California Arizona Salt Lake Portland Paul Wright San Diego



1989 ASL All-League

Neil Cowley Winston DuBose Dehinde Akinlotan Ricardo Alonso Ricardo Alonso
Eric Hawkes
Ronald Simmons
Steve Trittschul
Osvaldo Ardiles
John Harkes
John Harkes
Willington Ortiz
Tab Ramos
Paul Riley
Chico Borja
Michael Brady
John Kerr Jr
Steve Kinsley
Steve Wegerle

Washington S Tampa Bay Boston ort Lauderdale

Fort Lauderdale Maryland Washington D Tampa Bay Fort Lauderdale Albany Miami Miami New Jersey Albany Washington D Washington S Fort Lauderdale Tampa Bay

1989 All WSL First Team

Kasey Keller Marcelo Balboa GDDDDDMM John Doyle Cle Kooiman Mike Lapper John Bain Chris Henderson Dominic Kinnear M Scott Benedetti Jeff Hooker Mark Kerlin

Portland San Diego San Francisco California Los Angeles Portland Seattle San Francisco Portland

Los Angeles Arizona

1989 All WSL Second Team

89 All WSL Secon
Todd Elias
Steve Boardman
Troy Dayak
Grant Gibbs
Arturo Velazco
Jim Gabarra
Jerome Watson
Steve Corpening
Brent Goulet
Eddie Henderson
Wesley Wade

Arizona San Diego San Francisco Seattle San Diego Los Angeles San Diego San Francisco Seattle Seattle

1988 ASL All-League

88 ASL All-League
Winston DuBose
Alan Rough
Brian Ainscough
Troy Edwards
Ross Irwin
Lou Karbiener
George Lidster
Sonny Askew
Dirceu Guimaraes
Andy Harrison
Ray Husoni
Rob Ryerson
Jorge Acosta
Joaquin Canales
Elvis Comrie
Teofilo Cubillas
Steve Wegerle MMMFFFF Steve Wegerle

1988 All WSL First Team Todd Strobeck
Marcelo Balboa
Grant Gibbs
Jeff Stock
Arturo Velazco
Tomas Boy
Peter Hattrup
Billy Thompson
Abuelo Cruz
Justin Fashanu
Eddie Henderso Justin Fashanu Eddie Henderson 1988 All WSI Second Team

Bobby Ammann Mario Gonzalez Daryl Green Danny Pena Martin Vasquez Chris Dangerfield Dzung Tran
Jerome Watson
Scott Benedetti
Chance Fry
John Sissons

Tampa Bay Orlando New Jersey Miami

Boston Orlando Washington S Washington S Miami Miami Albany Fort Lauderdale Albany Maryland New Jersey Washington D Maryland Fort Lauderdale Tampa Bay

Portland
San Diego
Seattle
Seattle
Seattle
San Diego
San Jose
Seattle
Los Angeles
San Jose
Los Angeles
Seattle

San Diego

Los Angeles San Diego Seattle Los Angeles California San Jose San Jose San Diego Portland Seattle

1987 All WSL First Team 87 All WSL First
Anton Nistl
Steve Boardman
Barney Boyce
Daryl Green
Robby Zipp
Jadir
George Pastor
Geoff Wall
Brent Goulet
Tim Martin
Joe Mihaljevic San Diego San Diego San Jose Seattle San Jose San Jose San Jose San Jose Seattle Portland San Jose San Jose

1987 All WSL Second Team Mike Lane Marcelo Balboa Eric Barfield Los Angeles San Diego Los Angeles San Diego San Jose San Diego Seattle GDDDDDMM Arturo Velazco Chris Wentzien Steve Black John Hamel Richard Torres California Portland M F F F Scott Benedetti John Gerard John Sissons Los Angeles San Diego

1986 All WSL First Team 1986 All WSL First Team

Comment of the comment of Team

1986 All WSL Second 86 All WSL Second Todd Strobeck Mark Arquette Jens-Ole Knudsen Scott Murray Tim Schulz Drew Ferguson Doug Swanson Tim Bartro Robs Ongaro Robby Ryerson Dzung Tran Portland Hollywood Hollywood Hollywood Los Angeles Edmonton Hollywood Seattle Ongaro San Diego San Jose



2009 USL FIRST DIVISION STANDINGS

	Pts	GP	W	L	Т	GF	GA
Portland Timbers	58	30	16	4	10	45	19
Carolina RailHawks	55	30	16	7	7	43	19
Puerto Rico Islanders	53	30	15	7	8	44	31
Charleston Battery	53	30	14	5	11	33	21
Montreal Impact	43	30	12	11	7	32	31
Rochester Rhinos	43	30	11	9	10	34	32
Vancouver Whitecaps	42	30	11	10	9	42	36
Minnesota Thunder	31	30	7	13	10	39	44
Miami FC Blues	29	30	8	17	5	26	52
Austin Aztex (-2)*	21	30	5	17	8	28	51
Cleveland City Stars	19	30	4	19	7	22	52

^{*} received one point deduction for use of inelegible player

2009 FIRST DIVISION PLAYOFFS

Quarterfinals

September 24 & 27

Carolina 0 :: 1 Vancouver Vancouver 0 :: 0 Carolina Agg: Vancouver 1 :: 0 Carolina

Puerto Rico 1 :: 2 Rochester Rochester 1 :: 4 Puerto Rico Agg: Puerto Rico 5 :: 3 Rochester

Charleston 0 :: 2 Montreal Montreal 2 :: 1 Charleston Agg: Montreal 4 :: 1 Charleston

Semifinals October 1 & 4

Portland 1 :: 2 Vancouver Vancouver 3 :: 3 Portland Agg: Vancouver 5 :: 4 Portland

Puerto Rico 1 :: 2 Montreal Montreal 2 :: 1 Puerto Rico Agg: Montreal 4 :: 2 Puerto Rico

USL First Division Championship

October 10 & 17

Montreal 3 :: 2 Vancouver Vancouver 1 :: 3 Montreal Agg: Montreal 6 :: 3 Vancouver

2009 Scoring Leaders

1	Points 29	GP 29	Player Name Keita, Mandjou	Team Portland
2	25	28	Arrieta, Cristian	Puerto Rico
	25	28	Gbeke, Charles	Vancouver
4	23	26	Menyongar, Johnny	Rochester
5	22	23	Pore, Ryan	Portland
•	22	27	Sanchez, Ricardo	Minnesota
7	20	30	Haber, Marcus	Vancouver
8	18	17	James, Marlon	Vancouver
9	17	22	Addlery, Nicholas	Puerto Rico
	17	25	Brown, Roberto	Montreal
	17	27	Tarley, Melvin	Minnesota
12	16	12	Richardson, Gregory	Carolina
	16	17	Terminesi, Marco	Minnesota
14	14	16	Kabwe, Joseph	Carolina
	14	22	Johnson.Eddie	Austin
	14	25	Josten, George	Portland
	14	28	Paladini, Daniel	Carolina
	14	29	Patterson, Randi	Charleston
19	13	19	Bundu, Sallieu	Carolina
	13	28	Olum, Lawrence	Minnesota

2009 Goal Scoring Leaders									
Rank	Goals	GP	Player Name	Team					
1	12	28	Gbéke, Charles	Vancouver					
2	11	26	Menyongar, Johnny	Rochester					
	11	29	Keita, Mandjou	Portland					
4	10	23	Pore, Ryan	Portland					
	10	28	Arrieta, Cristian	Puerto Rico					
6	9	17	James, Marlon	Vancouver					
7	8	22	Addlery, Nicholas	Puerto Rico					
	8	27	Tarley, Melvin	Minnesota					
	8	30	Haber, Marcus	Vancouver					
10	7		Two players tied						

2009 Assist Leaders									
Rank	Assists		Player Name	Team					
1	8	27	Sańchez, Ricardo	Minnesota					
	8	29	Knight, Wesley	Vancouver					
3	7	29	Keita, Mandjou	Portland					
4	6	25	Brown, Kyle	Austin					
	6	28	Ball, John	Rochester					
	6	28	Fitzpatrick, Tiger	Rochester					
7	5		Five players tied						

2009	2009 GAA Leaders								
Rank	GAAs	GP	Player Name	Team					
1	0.279	18	Hudock, Dustin	Charleston					
2	0.533	15	Patterson, Caleb	Carolina					
3	0.681	28	Cronin, Steve	Portland					
4	0.733	15	Reed, Eric	Carolina					
5	0.740	27	Gaudette, Bill	Puerto Rico					
6	1.127	19	Vallow, Scott	Rochester					
7	1.200	30	Nolly, Jay	Vancouver					
	1.200	20	Jordan, Matthew	Montreal					
9	1.535	29	Platter, Nicolas	Minnesota					
10	1.555	14	Gallardo, Miguel	Austin					

^{*}Minimum 1200 minutes played

2008 USL FIRST DIVISION STANDINGS

	Pts	GP	w	L	Т	GF	GA
Puerto Rico Islanders	54	30	15	6	9	43	23
Vancouver Whitecaps	53	30	15	7	8	34	28
Montreal Impact	42	30	12	12	6	33	28
Rochester Rhinos*	41	30	11	10	9	35	32
Charleston Battery	40	30	11	12	7	34	36
Seattle Sounders	40	30	10	10	10	37	36
Minnesota Thunder	39	30	10	11	9	40	38
Carolina RailHawks	37	30	9	11	10	34	43
Miami FC Blues	34	30	8	12	10	28	34
Atlanta Silverbacks	34	30	8	12	10	37	50
Dortland Timbora	21	20	7	12	10	26	22

^{*} received one point deduction for use of inelegible player

2008 FIRST DIVISION PLAYOFFS

First Round

September 26 & 28

Charleston 0 :: 2 Rochester Rochester 0 :: 1 Charleston Agg: Rochester 2 :: 1 Charleston

Montreal 1 :: 2 Seattle Seattle 1 :: 3 Montreal Agg: Montreal 4 :: 3 Seattle Minnesota 0 :: 2 Vancouver Vancouver 3 :: 4 Minnesota Agg: Vancouver 5 :: 4 Minnesota Semifinals

October 3 & 5

Puerto Rico 0 :: 2 Rochester Rochester 0 :: 2 Puerto Rico Agg: Puerto Rico 3 :: 2 Rochester (Series Overtime)

Vancouver 0 :: 1 Montreal Montreal 0 :: 2 Vancouver Agg: Vancouver 2 :: 1 Montreal

USL First Division Championship

October 12

Puerto Rico 1 :: 2 Vancouver

2007 USL FIRST DIVISION STANDINGS

Seattle Sounders	Pts 54	GP 28	W 16	L 6	T	GF 37	GA 23
Portland Timbers	51	28	14	5	9	32	18
Montreal Impact	50	28	14	6	8	32	21
Atlanta Silverbacks	43	28	12	9	7	40	30
Rochester Raging Rhinos	42	28	12	10	6	39	36
Puerto Rico Islanders	40	28	10	8	10	35	34
Vancouver Whitecaps	39	28	9	7	12	27	24
Carolina RailHawks	32	28	8	12	8	24	34
Miami FC Blues	31	28	9	15	4	31	41
Charleston Battery	30	28	8	14	6	32	39
Minnesota Thunder	26	28	5	12	11	32	35
California Victory	19	28	4	17	7	17	43

2007 FIRST DIVISION PLAYOFFS

Quarterfinals

September 14 & 16

Seattle 2 :: 0 Carolina Carolina 0 :: 1 Seattle Agg: Seattle 3 :: 0 Carolina

Puerto Rico 2 :: 3 Montreal Montreal 0 :: 3 Puerto Rico Agg: Puerto Rico 5 :: 3 Montreal

Portland 0 :: 1 Vancouver Vancouver 0 :: 3 Portland Agg: Portland 3 :: 1 Vancouver

Rochester 1 :: 2 Atlanta Atlanta 1 :: 1 Rochester Agg: Atlanta 3 :: 2 Rochester

Semifinals

September 21 & 23

Seattle 2 :: 1 Puerto Rico Puerto Rico 1 :: 0 Seattle Series OT Puerto Rico 1 :: 1 Seattle Penalties Puerto Rico 2 :: 4 Seattle

Portland 1 :: 1 Atlanta Atlanta 0 :: 0 Portland Series OT

Atlanta 0 .. 0 Portland Penalties Atlanta 3 :: 1 Portland

USL First Division Championship September 29

Atlanta 0 :: 4 Seattle

2006 USL FIRST DIVISION STANDINGS

	Pts	GP	w	L	Т	GF	GA
Montreal Impact	51	28	14	5	9	31	15
Rochester Raging Rhinos	50	28	13	4	11	34	21
Charleston Battery	46	28	13	8	7	33	25
Vancouver Whitecaps	46	28	12	6	10	40	28
Miami FC	39	28	11	11	6	47	44
Puerto Rico Islanders	38	28	10	10	8	38	36
Seattle Sounders	37	28	11	13	4	42	48
Atlanta Silverbacks	35	28	10	13	5	36	42
Virginia Beach Mariners	32	28	8	12	8	26	37
Toronto Lynx	32	28	8	12	8	30	36
Portland Timbers	27	28	7	15	6	25	39
Minnesota Thunder	27	28	7	15	6	34	45

2006 FIRST DIVISION PLAYOFFS

First Round

September 15 & 17

Puerto Rico 2 :: 2 Charleston Charleston 1 :: 0 Puerto Rico Agg: Charleston 3 :: 2 Puerto Rico

September 15 & 17 Miami 1 :: 4 Vancouver Vancouver 2 :: 0 Miami Agg: Vancouver 6 :: 1 Miami

Semifinals

September 22 & 24 Charleston 0 :: 1 Rochester Rochester 0 :: 0 Charleston Agg: Rochester 1 :: 0 Charleston

Semifinals

September 22 & 24 Montreal 0 :: 0 Vancouver Vancouver 0 :: 0 Montreal

Agg: Vancouver 2 :: 0 Montreal (Series Overtime)

USL First Division Championship

September 30

Vancouver 3 :: 0 Rochester

2005 USL FIRST DIVISION STANDINGS

Pts	GP	W	L	Т	GF	GΑ
61	28	18	3	7	37	15
51	28	15	7	6	45	27
45	28	12	7	9	37	21
44	28	11	6	11	33	25
39	28	10	9	9	40	42
39	28	10	9	9	28	30
38	28	10	10	8	46	43
33	28	10	15	3	40	52
32	28	9	14	5	27	36
31	28	7	11	10	37	42
28	28	7	14	7	26	39
17	28	3	17	8	26	50
	61 51 45 44 39 39 38 33 32 31 28	61 28 51 28 45 28 44 28 39 28 39 28 38 28 33 28 32 28 31 28 28 28	61 28 18 51 28 15 45 28 12 44 28 11 39 28 10 39 28 10 38 28 10 33 28 10 32 28 9 31 28 7 28 7	61 28 18 3 51 28 15 7 44 28 11 6 39 28 10 9 39 28 10 9 38 28 10 10 33 28 10 15 32 28 9 14 31 28 7 11 28 28 7 11	61 28 18 3 7 6 15 28 15 7 6 9 9 9 39 28 10 9 9 9 38 28 10 10 8 33 28 10 15 31 28 7 11 10 28 28 28 7 11 7	61 28 18 3 7 37 51 28 15 7 6 45 45 28 12 7 9 37 44 28 11 6 11 33 39 28 10 9 9 40 39 28 10 10 9 8 26 38 28 10 10 5 8 46 33 28 10 15 3 40 32 28 9 14 5 27 31 28 7 11 10 27 28 28 7 14 7 26

2005 FIRST DIVISION PLAYOFFS

First Round

September 16 & 18

Vancouver 0 :: 0 Richmond Richmond 0 :: 0 Vancouver Agg: Richmond 0 :: 0 Vancouver Richmond wins in penalties 5-4

Seattle 1 :: 0 Portland Portland 0 :: 2 Seattle Agg: Portland 0 :: 3 Seattle

Semifinals

September 23 & 25

Montreal 2 :: 2 Seattle Seattle 2 :: 1 Montreal Agg: Seattle 4 :: 3 Montreal

Rochester 1 :: 3 Richmond Richmond 1 :: 1 Rochester Agg: Richmond 4 :: 2 Rochester

USL First Division Championship

October 1

Richmond 1 :: 1 Seattle Seattle win penalties 4-3

2004 A-LEAGUE STANDINGS

Eastern conference	Pts	GP	w	L	т	GF	GA
Montreal Impact	56	28	17	6	5	36	15
Richmond Kickers	54	28	17	8	3	44	29
Syracuse Salty Dogs	50	28	15	8	5	40	29
Rochester Raging Rhinos	48	28	15	10	3	36	32
Atlanta Silverbacks	45	28	14	11	3	41	38
Virginia Beach Mariners	36	28	11	14	3	43	41
Toronto Lynx	32	28	10	16	2	38	50
Charleston Battery	27	28	7	15	6	30	39
Puerto Rico Islanders	21	28	5	17	6	22	48
Western conference	Pts	GP	w	L	т	GF	GA
Portland Timbers	57	28	18	7	3	58	30
Vancouver Whitecaps	47	28	14	9	5	38	29
Minnesota Thunder	45	28	13	9	6	33	23
Seattle Sounders	43	28	13	11	4	40	34
Milwaukee Wave United	40	28	12	12	4	44	48
Edmonton FC	18	28	4	18	6	19	56
Calgary Mustangs	18	28	4	18	6	30	51

2004 EASTERN CONFERENCE PLAYOFFS

Conference Semifinals Syracuse 1 :: 0 Richmond Richmond 2 :: 1 Syracuse

(Series aggregate tied 2-2, Syracuse advances 5-4 in PKs)

Montreal 1 :: 0 Rochester Rochester 0 :: 1 Montreal

(Montreal wins series 2-0 on aggregate)

Conference Final Montreal 2 :: 0 Syracuse Syracuse 1 :: 1 Montreal

Fastern Conferenct

Northeast Division

(Montreal wins series 3-1 on aggregate)

2004 WESTERN CONFERENCE PLAYOFFS

Conference Semifinals

Minnesota 0 :: 2 Vancouver Vancouver 1 :: 0 Minnesota

(Vancouver wins series 3-0 on aggregate)

Seattle 1 :: 2 Portland

Portland 0 :: 1 Seattle (Series aggregate tied 2-2, Seattle advances 3-2 in series overtime)

Conference Final

Vancouver 0 :: 1 Seattle Seattle 1 :: 1 Vancouver

(Seattle wins series 2-1 on aggregate)

2003 A-LEAGUE STANDINGS

Montreal Impact	54	28	16	6	6	40	21
Rochester Raging Rhinos	51	28	15	7	6	55	36
Pittsburgh Riverhounds	49	28	15	9	4	50	41
Syracuse Salty Dogs	38	28	11	12	5	42	38
Toronto Lynx	37	28	11	13	4	29	38
Southeast Division							
Charleston Battery	52	28	15	6	7	41	27
Virginia Beach Mariners	47	28	14	9	5	51	34
Richmond Kickers	43	28	12	9	7	41	32
Charlotte Eagles	25	28	6	15	7	29	59
Atlanta Silverbacks	19	28	4	17	7	27	48
Western Conference							
Central Division	Pts	GP	w	L	Т	GF	GA
Milwaukee Wave United	54	28	18	10	0	61	32
Minnesota Thunder	53	28	17	9	2	44	28
El Paso Patriots	30	28	9	16	3	33	48
Cincinnati Riverhawks *	24	28	9	19	0	38	62
Indiana Blast	11	28	3	23	2	28	67
Indiana Blast Pacific Division							
					5		
Pacific Division Seattle Sounders Vancouver Whitecaps	11	28	3	23	2 5 7	28	67
Pacific Division Seattle Sounders Vancouver Whitecaps Portland Timbers	11 53	28 28	3 16	23 7 6 11	2 5 7 2	28 45	67 24
Pacific Division Seattle Sounders Vancouver Whitecaps	11 53 52	28 28 28	3 16 15	23 7 6	2 5 7	28 45 45	67 24 24

Pts GP w

2003 EASTERN CONFERENCE PLAYOFFS

Northeast Division Final Montreal 1 :: 2 Rochester Rochester 0 :: 0 Montreal

(Rochester wins series 2-1 on aggregate)

Southeast Division Final

Charleston 0 :: 1 Virginia Beach Virginia Beach 1 :: 4 Charleston (Charleston wins series 4-2 on aggregate)

Conference Final

Charleston 0 :: 0 Rochester Rochester 0 :: 1 Charleston (Charleston wins series 1-0 on aggregate)

2003 WESTERN CONFERENCE PLAYOFFS

Central Division Final

GF GA

Minnesota 0 :: 1 Milwaukee Milwaukee 0 :: SOT :: 2 Minnesota

(Minnesota wins series 2-1 on aggregate in Series OT)

Northwest Division Final Vancouver 0 :: 0 Seattle Seattle (6) 1 :: SPK :: 1 (5) Vancouver

(Series aggregate tied 1-1, Seattle wins 6-5 in Series PK)

Conference Final

Minnesota 1 :: 0 Seattle Seattle 0 :: 1 Minnesota (Milwaukee wins series 2-0 on aggregate)

A-League Championship

Saturday, September 20, 2003

Minnesota 0 :: 3 Charleston

^{*} Deducted 3 points for use of illegal players



2002 A-LEAGUE STANDINGS

Eastern Conference									
Northeast Division	Pts	GP	w	L	Т	GF	GA	GD	ВР
Rochester Raging Rhinos	72	28	17	8	3	38	25	13	1
Montreal Impact	72	28	16	9	3	39	29	10	5
Toronto Lynx	48	28	10	13	5	37	35	2	3
Pittsburgh Riverhounds	41	28	8	15	5	39	44	-5	4
Southeast Division									
Charleston Battery	89	28	19	3	6	46	16	30	7
Richmond Kickers	65	28	13	9	6	44	37	7	7
Atlanta Silverbacks	62	28	13	13	2	47	44	3	8
Charlotte Eagles	50	28	10	14	4	46	46	0	6
Hampton Roads Mariners	29	28	6	19	3	25	57	-32	2
Western Conference									
Central Division									
Milwaukee Rampage	75	28	16	7	5	48	29	19	6
Minnesota Thunder	70	28	14	9	5	55	35	20	9
Cincinnati Riverhawks*	35	28	8	20	0	35	68	-33	6
Indiana Blast	29	28	6	18	4	29	67	-38	1
Pacific Division									
Seattle Sounders	107	28	23	4	1	71	27	44	14
Portland Timbers	63	28	13	12	3	47	39	8	8
Vancouver Whitecaps	54	28	11	12	5	41	39	2	5
El Paso Patriots	54	28	10	11	7	38	48	-10	7
Calgary Storm	22	28	4	21	3	26	66	-40	3
Note: Four points for regulation or	overtim	e win. d	ne poi	nt for a	tie. on	e bonu	s point	for sco	rina

2002 A-LEAGUE PLAYOFFS

Fastern Conference

First Round Montreal 0 @ Charlotte 1 Charlotte 0 @ Montreal 1

(Series tied 1-1, Montreal advances 6-5 in pks)

Atlanta 1 @ Richmond 1 Richmond 2 @ Atlanta 1 (Richmond wins 2-1 on aggregate)

Conference Semifinals

Rochester 0 @ Montreal 0 Montreal 0 @ Rochester 1

Note: Four points for regulation or overtime win, one point for a tie, one bonus point for scoring three or more goals in a game. * Deducted 3 points for use of an illegal player

(Rochester wins 1-0 on aggregate) Richmond 1 @ Charleston 2 Charleston 1 @ Richmond 3 (Richmond wins 4-3 on aggregate)

Conference Finals

Rochester 1 @ Richmond 1 Richmond 0 @ Rochester 0

(Series tied 1-1, Richmond advances 9-8 in pks)

Western Conference First Round

Minnesota 2 @ El Paso 1

El Paso 1 @ Minnesota 1 (Minnesota wins 3-2 on aggregate)

Vancouver 1 @ Portland 0 Portland 0 @ Vancouver 1 (Vancouver wins 2-0 on aggregate)

Conference Semifinals

Milwaukee 0 @ Minnesota 0 Minnesota 1 @ Milwaukee 2

(Milwaukee wins 2-1 on aggregate) Seattle 0 @ Vancouver 2

Vancouver 6 @ Seattle 2 (Vancouver wins 8-2 on aggregate)

Conference Finals

Milwaukee 0 @ Vancouver 0 Vancouver 1 @ Milwaukee 1 (Milwaukee wins 2-1 on aggregate in overtime)

A-League Championship

Saturday, September 28, 2002

Richmond 1 @ Milwaukee 2 - 2OT

2001 A-LEAGUE STANDINGS

Central Conference

Richmond Kickers Charleston Battery Charlotte Eagles Nashville Metros Atlanta Silverbacks Indiana Blast Cincinnati Riverhawks	26 26 26 26 26 26 26 26	W 16 16 14 14 13 8 6	7 9 10 10 12 18 20	T 3 1 2 2 1 0	GF 47 51 50 47 48 38 39	GA 34 34 41 48 39 55 80	BP 9 8 8 5 6 3 3	Pts 76 73 66 63 59 35 27
Northern Conference Hershey Wildcats Rochester Raging Rhinos Pittsburgh Riverhounds Montreal Impact Connecticut Wolves Toronto Lynx Long Island Rough Riders*	26 26 26 26 26 26 26 26	16 16 10 10 9 7 6	7 6 12 14 11 16	3 4 4 2 6 3 4	45 43 39 29 30 20 31	20 27 39 37 37 41 50	8 6 3 1 1 5	75 74 50 45 43 32 31
Western Conference Vancouver Whitecaps San Diego Flash FC Milwaukee Rampage Portland Timbers Seattle Sounders Minnesota Thunder El Paso Patriots	26 26 26 26 26 26 26 26	16 14 14 13 13 9 8	8 11 10 10 12 15 14	2 1 2 3 1 2 4	44 55 45 41 40 29 39	33 42 40 38 39 34 42	8 11 5 7 4 3 4	74 68 63 62 57 41 40

Note: Four points for regulation or overtime win, one point for a tie, one bonus point for scoring three or more goals in a game. * Deducted 3 points for use of an illegal player

2001 A-LEAGE PLAYOFF5 CONFERENCE PLAYOFFS

First Round

9/20	Charleston 1 @ Pittsburgh 2
9/22	Pittsburgh 3 @ Charleston 1
9/19	Atlanta 0 @ San Diego 2
9/23	San Diego 2 @ Atlanta 2
9/20	Charlotte 0 @ Portland 2
9/22	Portland 3 @ Charlotte 2
9/19	Milwaukee 3 @ Nashville 2
9/22	Nashville 1 @ Milwaukee 0
	Milwaukee wins series in penalty kicks

Quarterfinais	
9/26	Rochester 1 @ Pittsburgh 2
9/29	Pittsburgh 0 @ Rochester 3
9/26	Vancouver 0 @ San Diego 2
9/29	San Diego 1 @ Vancouver 4
9/27	Hershey 2 @ Portland 0
9/29	Portland 0 @ Hershey 1
9/28	Richmond 1 @ Milwaukee 2
9/30	Milwaukee 1 @ Richmond 1
	Milwaukee wins series 4-3 in overtime

Semifinals

10/4	Rochester 3 @ Milwaukee 2
10/6	Milwaukee 0 @ Rochester 1
10/3	Hershey 4 @ Vancouver 0
10/6	Vancouver 1 @ Hershey 0

A-League Championship

Saturday, October 13, 2000 Hershey 0 @ Rochester 2



2000 A-LEAGUE STANDINGS

Eastern Conference Atlantic Division Charleston Battery Richmond Kickers Hershey Wildcats Hampton Roads Mariners Raleigh Capital Express Atlanta Silverbacks Pittsburgh Riverhounds Northeast Division	GP 28 28 28 28 28 28 28	W 18 20 15 14 12 11	L 8 7 10 12 12 14	T 2 1 3 2 4 3 4	GF 59 42 49 44 48 51 41	GA 36 25 30 38 52 42 43	BP 13 3 7 4 6 8 5	Pts 87 84 70 62 58 55 49
Long Island Rough Riders Rochester Raging Rhinos Toronto Lynx Montreal Impact Boston Bulldogs* Connecticut Wolves	28 28 28 28 28 28 28	16 17 13 12 9 1	9 11 13 16 19	3 2 4 3 3 8	54 42 35 34 32 22	36 24 30 41 41 57	9 5 3 3 1	76 75 59 54 39 13
Central Division Minnesota Thunder Milwaukee Rampage Indiana Blast U.S. Pro-40* Tennessee Rhythm Cincinnati Riverhawks Pacific Division	28 28 28 28 28 28 28	20 18 9 8 6 2	4 9 15 19 22 23	4 1 4 1 0 3	74 69 40 35 36 25	30 47 57 60 103 80	15 16 5 3 1 2	99 89 45 33 25
Seattle Sounders San Diego Flash Vancouver 86ers El Paso Patriots Bay Area Seals Orange County Waves	28 28 28 28 28 28	18 16 14 12 12	7 9 11 14 13 15	3 3 2 3 1	56 54 62 48 42 44	38 32 41 50 53 52	10 8 11 7 5 6	85 75 70 57 56 55

Boston received a three-point deduction due to the use of ineligible players; U.S. Pro-40 received a three-point deduction due to the use of ineligible players

2000 A-LEAGUE PLAYOFF5

Eastern Conference

Conference Quarterfinals Toronto 2 @ Long Island 1 Hampton Roads 1 @ Richmond 2 (OT) Raleigh 0 @ Charleston 1 Hershey 2 @ Rochester 4

Conference Semifinals

Richmond 0 @ Toronto 1 Toronto 1 @ Richmond 0 (Toronto wins 2-0 on aggregate) Charleston 0 @ Rochester 2 Rochester 1 @ Charleston 0 (Rochester wins 3-0 on aggregate)

Conference Finals

Rochester 1 @ Toronto 1 Toronto 0 @ Rochester 1 (Rochester wins 2-1 on aggregate)

Western Conference

Conference Quarterfinals

El Paso 2 @ Milwaukee 3 (OT) Indiana 0 @ Minnesota 7 Vancouver 1 (5) @ San Diego 1 (4) PK Bay Area 1 @ Seattle 2

Conference Semifinals

Minnesota 0 @ Vancouver 3 Vancouver 0 (0) @ Minnesota 3 (1) OT (Minnesota wins 4-3 on aggregate in OT) Seattle 1 @ Milwaukee 2 Milwaukee 2 @ Seattle 1 (Milwaukee wins 4-2 on aggregate)

Conference Finals

Minnesota 4 @ Milwaukee 3 Milwaukee 0 @ Minnesota 5 (Minnesota wins 9-3 on aggregate)

A-League Championship Saturday, September 30, 2000

Minnesota 1 @ Rochester 3

1999 A-LEAGUE STANDINGS

Western Conference											
Pacific Division	GP	w	L	sw	GF	GA	BP	Pts	Hm	Aw	L10
San Diego Flash	28	20	8	2	65	30	11	90	13-2	7-6	7-3
Vancouver 86ers	28	19	9	2	77	31	10	84	11-4	8-5	8-2
Seattle Sounders	28	19	9	3	56	36	10	81	10-5	9-4	9-1
Orange County Zodiac	28	17	11	4	59	49	10	73	10-5	7-6	6-4
FI Paso Patriots	28	12	16	0	49	59	6	55	8-7	4-9	5-5
San Francisco Bay Seals	28	9	19	2	38	53	5	41	6-9	3-10	3-7
Team Sacramento	28	0	28	0	16	91	0	1	0-15	0-13	0-10
Central Division	20	•	20	U	10	01	٠		0-10	0-10	0-10
Minnesota Thunder	28	22	6	4	57	17	6	88	12-3	10-3	8-2
U.S. Pro-40	28	17	11	2	44	46	4	66	0-0	17-11	3-7
New Orleans Storm	28	14	14	0	56	61	11	66	9-6	5-8	4-6
Indiana Blast	28	13	15	2	43	51	5	55	0-6	4-9	7-3
Milwaukee Rampage	28	13	15	2	44	49	5	54	9-6	4-9	4-6
Tennessee Rhythm	28	11	17	2	44	52	6	49	9-6	2-11	3-7
Cincinnati Riverhawks	28	7	21	2	45	71	7	34	4-11	3-10	1-9
Eastern Conference											
Northeast Division	GP	w	L	SW	GF	GA	BP	Pts	Hm	Aw	L10
Northeast Division Rochester Raging Rhinos	GP 28	W 22	L	SW 2	GF 47	GA 20	BP 7	Pts 92	Hm 11-3	Aw 11-3	L10 6-4
Rochester Raging Rhinos	28	22	6	2	47	20	7	92	11-3	11-3	6-4
Rochester Raging Rhinos Staten Island Vipers	28 28	22 19	6	2	47 52	20 31	7	92 82	11-3 9-5	11-3 10-4	6-4 7-3
Rochester Raging Rhinos Staten Island Vipers Long Island Rough Riders	28 28 28	22 19 18	6 9 10	2 2 3	47 52 57	20 31 44	7 9 8	92 82 74	11-3 9-5 11-3	11-3 10-4 7-7	6-4 7-3 6-4
Rochester Raging Rhinos Staten Island Vipers Long Island Rough Riders Pittsburgh Riverhounds	28 28 28 28	22 19 18 16	6 9 10 12	2 2 3 1	47 52 57 63	20 31 44 43	7 9 8 9	92 82 74 72	11-3 9-5 11-3 10-4	11-3 10-4 7-7 6-8	6-4 7-3 6-4 6-4
Rochester Raging Rhinos Staten Island Vipers Long Island Rough Riders Pittsburgh Riverhounds Lehigh Valley Steam	28 28 28 28 28 28	22 19 18 16 15	6 9 10 12 13	2 2 3 1 2	47 52 57 63 42	20 31 44 43 44	7 9 8 9 6	92 82 74 72 63	11-3 9-5 11-3 10-4 10-4	11-3 10-4 7-7 6-8 5-9	6-4 7-3 6-4 6-4 6-4
Rochester Raging Rhinos Staten Island Vipers Long Island Rough Riders Pittsburgh Riverhounds Lehigh Valley Steam Boston Bulldogs	28 28 28 28 28 28 28	22 19 18 16 15	6 9 10 12 13 16	2 2 3 1 2 0	47 52 57 63 42 49	20 31 44 43 44 36	7 9 8 9 6	92 82 74 72 63 61	11-3 9-5 11-3 10-4 10-4 6-8	11-3 10-4 7-7 6-8 5-9 6-8	6-4 7-3 6-4 6-4 6-4 5-5
Rochester Raging Rhinos Staten Island Vipers Long Island Rough Riders Pittsburgh Riverhounds Lehigh Valley Steam Boston Bulldogs Toronto Lynx Connecticut Wolves Atlantic Division	28 28 28 28 28 28 28 28	22 19 18 16 15 12	6 9 10 12 13 16 16	2 2 3 1 2 0	47 52 57 63 42 49 31	20 31 44 43 44 36 37	7 9 8 9 6 8	92 82 74 72 63 61 51	11-3 9-5 11-3 10-4 10-4 6-8 8-6	11-3 10-4 7-7 6-8 5-9 6-8 4-10	6-4 7-3 6-4 6-4 6-4 5-5 5-5
Rochester Raging Rhinos Staten Island Vipers Long Island Rough Riders Pittsburgh Riverhounds Lehigh Valley Steam Boston Bulldogs Toronto Lynx Connecticut Wolves	28 28 28 28 28 28 28 28	22 19 18 16 15 12	6 9 10 12 13 16 16	2 2 3 1 2 0	47 52 57 63 42 49 31	20 31 44 43 44 36 37	7 9 8 9 6 8	92 82 74 72 63 61 51	11-3 9-5 11-3 10-4 10-4 6-8 8-6	11-3 10-4 7-7 6-8 5-9 6-8 4-10	6-4 7-3 6-4 6-4 6-4 5-5 5-5
Rochester Raging Rhinos Staten Island Vipers Long Island Rough Riders Pittsburgh Riverhounds Lehigh Valley Steam Boston Bulldogs Toronto Lynx Connecticut Wolves Atlantic Division	28 28 28 28 28 28 28 28 28	22 19 18 16 15 12 12 7	6 9 10 12 13 16 16 21	2 2 3 1 2 0 1 0	47 52 57 63 42 49 31 32	20 31 44 43 44 36 37 68	7 9 8 9 6 8 2 5	92 82 74 72 63 61 51 34	11-3 9-5 11-3 10-4 10-4 6-8 8-6 4-10	11-3 10-4 7-7 6-8 5-9 6-8 4-10 3-11	6-4 7-3 6-4 6-4 6-4 5-5 5-5 1-9
Rochester Raging Rhinos Staten Island Vipers Long Island Rough Riders Pittsburgh Riverhounds Lehigh Valley Steam Boston Bulldogs Toronto Lynx Connecticut Wolves Atlantic Division Hershey Wildcats	28 28 28 28 28 28 28 28 28 28	22 19 18 16 15 12 12 7	6 9 10 12 13 16 16 21	2 2 3 1 2 0 1 0	47 52 57 63 42 49 31 32	20 31 44 43 44 36 37 68	7 9 8 9 6 8 2 5	92 82 74 72 63 61 51 34	11-3 9-5 11-3 10-4 10-4 6-8 8-6 4-10	11-3 10-4 7-7 6-8 5-9 6-8 4-10 3-11	6-4 7-3 6-4 6-4 6-4 5-5 5-5 1-9
Rochester Raging Rhinos Staten Island Vipers Long Island Rough Riders Pitsburgh Riverhounds Lehigh Valley Steam Boston Buildogs Toronto Lynx Connecticut Wolves Atlantic Division Hershey Wildcats Richmond Kickers	28 28 28 28 28 28 28 28 28 28 28	22 19 18 16 15 12 12 7	6 9 10 12 13 16 16 21	2 2 3 1 2 0 1 0	47 52 57 63 42 49 31 32 54 51	20 31 44 43 44 36 37 68	7 9 8 9 6 8 2 5	92 82 74 72 63 61 51 34 75	11-3 9-5 11-3 10-4 10-4 6-8 8-6 4-10 11-3 9-5	11-3 10-4 7-7 6-8 5-9 6-8 4-10 3-11 6-8 8-6	6-4 7-3 6-4 6-4 5-5 5-5 1-9 7-3 3-7
Rochester Raging Rhinos Staten Island Vipers Long Island Rough Riders Pittsburgh Riverhounds Lehigh Valley Steam Boston Bulldogs Toronto Lynx Connecticut Wolves Atlantic Division Hershey Wildcats Richmond Kickers Charleston Battery	28 28 28 28 28 28 28 28 28 28 28	22 19 18 16 15 12 12 7	6 9 10 12 13 16 16 21 11 1 13	2 2 3 1 2 0 1 0 2 3 1 3 1 3	47 52 57 63 42 49 31 32 54 51 50	20 31 44 43 44 36 37 68 33 44 34	7 9 8 9 6 8 2 5	92 82 74 72 63 61 51 34 75 69 68	11-3 9-5 11-3 10-4 10-4 6-8 8-6 4-10 11-3 9-5 9-5	11-3 10-4 7-7 6-8 5-9 6-8 4-10 3-11 6-8 8-6 6-8	6-4 7-3 6-4 6-4 6-4 5-5 5-5 1-9 7-3 3-7 5-5
Rochester Raging Rhinos Staten Island Vipers Long Island Rough Riders Pittsburgh Riverhounds Lehigh Valley Steam Boston Buildogs Toronto Lynx Connecticut Wolves Atlantic Division Hershey Wildcats Richmond Kickers Charleston Battery Atlanta Silverbacks	28 28 28 28 28 28 28 28 28 28 28 28	22 19 18 16 15 12 12 7 17 17 15 15	6 9 10 12 13 16 16 21 11 1 13 13	2 2 3 1 2 0 1 0 2 3 1 3	47 52 57 63 42 49 31 32 54 51 50 43	20 31 44 43 44 36 37 68 33 44 34 34 39	7 9 8 9 6 8 2 5 10 6 6 6	92 82 74 72 63 61 51 34 75 69 68 62	11-3 9-5 11-3 10-4 10-4 6-8 8-6 4-10 11-3 9-5 9-5 9-5	11-3 10-4 7-7 6-8 5-9 6-8 4-10 3-11 6-8 8-6 6-8 6-8	6-4 7-3 6-4 6-4 6-4 5-5 5-5 1-9 7-3 3-7 5-5 6-4
Rochester Raging Rhinos Staten Island Vipers Long Island Rough Riders Pittsburgh Riverhounds Lehigh Valley Steam Boston Bulldogs Toronto Lynx Connecticut Wolves Atlantic Division Hershey Wildcats Richmond Kickers Charleston Battery Atlanta Silverbacks Jacksonville Cyclones	28 28 28 28 28 28 28 28 28 28 28 28 28 2	22 19 18 16 15 12 12 7 17 17 15 15 13	10 12 13 16 16 21 11 13 13 15 13 17	2 2 3 1 2 0 1 0 2 3 1 3 1 3	47 52 57 63 42 49 31 32 54 51 50 43 51	20 31 44 43 44 36 37 68 33 44 34 39 61	7 9 8 9 6 8 2 5 10 6 6 6 9	92 82 74 72 63 61 51 34 75 69 68 62 59	11-3 9-5 11-3 10-4 10-4 6-8 8-6 4-10 11-3 9-5 9-5 9-5 7-7	11-3 10-4 7-7 6-8 5-9 6-8 4-10 3-11 6-8 8-6 6-8 6-8 6-8	6-4 7-3 6-4 6-4 5-5 5-5 1-9 7-3 3-7 5-5 6-4 3-7
Rochester Raging Rhinos Staten Island Vipers Long Island Rough Riders Pittsburgh Riverhounds Lehigh Valley Steam Boston Bulldogs Toronto Lynx Connecticut Wolves Atlantic Division Hershey Wildcats Richmond Kickers Charleston Battery Atlanta Silverbacks Jacksonville Cyclones Hampton Roads Mariners	28 28 28 28 28 28 28 28 28 28 28 28 28 2	19 18 16 15 12 12 7 17 17 15 15 13 15	10 12 13 16 16 21 11 13 13 15 13	2 2 3 1 2 0 1 0 2 3 1 3 1 5	47 52 57 63 42 49 31 32 54 51 50 43 51 46	20 31 44 43 44 36 37 68 33 44 34 39 61 40	7 9 8 9 6 8 2 5 10 6 6 6 9 5	92 82 74 72 63 61 51 34 75 69 68 62 59 57	11-3 9-5 11-3 10-4 10-4 6-8 8-6 4-10 11-3 9-5 9-5 9-5 7-7 9-6	11-3 10-4 7-7 6-8 5-9 6-8 4-10 3-11 6-8 8-6 6-8 6-8 6-8 6-7	6-4 7-3 6-4 6-4 5-5 5-5 1-9 7-3 3-7 5-5 6-4 3-7 8-2

1999 A-LEAGUE PLAYOFFS

Conference Quarterfinals

(Single-game series) Friday, September 10, 1999 Lehigh Valley 1 @ Rochester 2 El Paso 1 @ San Diego 3 U.S. Pro-40 3 @ Vancouver 1

Saturday, September 11, 1999 Richmond 2 @ Staten Island 3 (OT) Charleston 2 @ Hershey 3 Pittsburgh 4 @ Long Island 3 New Orleans 0 @ Minnesota 4 Orange County 3 @ Seattle 6

Conference Semifinals

(Best-of-three series) Thursday, September 16, 1999 Staten Island 0 @ Hershey 2

Saturday, September 18, 1999 Pittsburgh 2 @ Rochester 6 Staten Island 0 @ Hershey 2 (Hershey wins series 2-0) U.S. Pro-40 0 @ Minnesota 1 (OT) Seattle 0 @ San Diego 6

Monday, September 20, 1999 U.S. Pro-40 0 @ Minnesota 2 (Minnesota wins series 2-0)

Saturday, September 25, 1999 Rochester 0 @ Pittsburgh 1 San Diego 1 @ Seattle 0 (San Diego wins series 2-0)

Tuesday, September 28, 1999 Pittsburgh 0 @ Rochester 2 (Rochester wins series 2-1)

Conference Finals (Best-of-three series)

Saturday, October 2, 1999 San Diego 1 @ Minnesota 4

Sunday, October 3, 1999 Rochester 1 @ Hershey 2

Thursday, October 7, 1999 Minnesota 2 @ San Diego 1 (Minnesota wins series 2-0)

Saturday, October 9, 1999 Hershey 0 @ Rochester 1

Monday, October 11, 1999 Hershey 1 @ Rochester 3 (Rochester wins series 2-1)

-League Championship Game Saturday, October 16, 1999 Rochester 1 @ Minnesota 2

1998 A-LEAGUE STANDINGS

Eastern Conference								
Northeast Division	GP	W	L	GF	GA	Pts	SW	SL
Rochester Raging Rhinos	28	24	4	72	15	70	1	1
Montreal Impact	28	21	7	47	33	47	8	2
Staten Island Vipers	28	16	12	46	37	46	1	1
Long Island Rough Riders	28	17	11	46	35	45	3	1
Worcester Wildfire	28	12	16	37	50	32	2	2
Toronto Lynx	28	9	19	27	42	25	1	2
Connecticut Wolves	28	7	21	32	57	11	5	3
Atlantic Division								
Richmond Kickers	28	21	7	48	22	57	3	2
Hershey Wildcats	28	19	9	51	31	53	2	1
Hampton Roads Mariners	28	16	12	44	39	46	1	3
Charleston Battery	28	12	16	37	40	34	1	1
Jacksonville Cyclones	28	10	18	36	53	30	0	2
Atlanta	28	7	21	31	67	21	0	1
Raleigh Flyers	28	5	23	31	66	15	0	2
Western Conference								
Western Conference Pacific Division								
	28	21	7	58	23	61	1	1
Pacific Division	28 28	21 18	7 10	58 63	23 28	61 52	1	1
Pacific Division San Diego Flash								
Pacific Division San Diego Flash Seattle Sounders	28	18	10	63	28	52	1	0
Pacific Division San Diego Flash Seattle Sounders Orange County Zodiac	28 28	18 16	10 12	63 49	28 43	52 46	1 1	0 3
Pacific Division San Diego Flash Seattle Sounders Orange County Zodiac Vancouver 86ers	28 28 28	18 16 15	10 12 13	63 49 55	28 43 42	52 46 41	1 1 2 0 1	0 3 1 0 5
Pacific Division San Diego Flash Seattle Sounders Orange County Zodiac Vancouver 86ers U.S. Pro 40	28 28 28 28	18 16 15 11	10 12 13 17	63 49 55 48	28 43 42 65	52 46 41 31	1 1 2 0	0 3 1 0
Pacific Division San Diego Flash Seattle Sounders Orange County Zodiac Vancouver 86ers U.S. Pro 40 San Francisco Bay Seals	28 28 28 28 28	18 16 15 11	10 12 13 17 18	63 49 55 48 31	28 43 42 65 47	52 46 41 31 28	1 1 2 0 1	0 3 1 0 5
Pacific Division San Diego Flash Seattle Sounders Orange County Zodiac Vancouver 86ers U.S. Pro 40 San Francisco Bay Seals California Jaguars Central Division Nashville Metros	28 28 28 28 28	18 16 15 11	10 12 13 17 18	63 49 55 48 31	28 43 42 65 47	52 46 41 31 28	1 1 2 0 1 0	0 3 1 0 5
Pacific Division San Diego Flash Seattle Sounders Orange County Zodiac Vancouver 86ers U.S. Pro 40 San Francisco Bay Seals California Jaguars Central Division	28 28 28 28 28 28 28	18 16 15 11 10 6	10 12 13 17 18 22	63 49 55 48 31 32	28 43 42 65 47 95	52 46 41 31 28 15	1 1 2 0 1 0	0 3 1 0 5 1
Pacific Division San Diego Flash Seattle Sounders Orange County Zodiac Vancouver 86ers U.S. Pro 40 San Francisco Bay Seals California Jaguars Central Division Nashville Metros Minnesota Thunder Milwaukee Rampage	28 28 28 28 28 28 28 28 28	18 16 15 11 10 6 20 19	10 12 13 17 18 22 8 9 11	63 49 55 48 31 32 70 52 61	28 43 42 65 47 95 31 33 39	52 46 41 31 28 15 56 51 49	1 1 2 0 1 0	0 3 1 0 5 1 1 1 3
Pacific Division San Diego Flash Seattle Sounders Orange County Zodiac Vancouver 86ers U.S. Pro 40 San Francisco Bay Seals California Jaguars Central Division Nashville Metros Minnesota Thunder	28 28 28 28 28 28 28 28 28 28 28	18 16 15 11 10 6 20 19 17 15	10 12 13 17 18 22 8 9 11 13	63 49 55 48 31 32 70 52 61 53	28 43 42 65 47 95 31 33 39 50	52 46 41 31 28 15 56 51 49 43	1 1 2 0 1 0 2 3 1 1	0 3 1 0 5 1 1 1 3
Pacific Division San Diego Flash Seattle Sounders Orange County Zodiac Vancouver 86ers U.S. Pro 40 San Francisco Bay Seals California Jaguars Central Division Nashville Metros Minnesota Thunder Milwaukee Rampage	28 28 28 28 28 28 28 28 28 28 28 28	18 16 15 11 10 6 20 19 17 15 11	10 12 13 17 18 22 8 9 11 13 17	63 49 55 48 31 32 70 52 61 53 48	28 43 42 65 47 95 31 33 39 50 65	52 46 41 31 28 15 56 51 49 43 33	1 1 2 0 1 0 2 3 1 1 0	0 3 1 0 5 1 1 1 3 1 0
Pacific Division San Diego Flash Seattle Sounders Orange County Zodiac Vancouver 86ers U.S. Pro 40 San Francisco Bay Seals California Jaguars Central Division Nashville Metros Minnesota Thunder Milwaukee Rampage New Orleans Storm	28 28 28 28 28 28 28 28 28 28 28	18 16 15 11 10 6 20 19 17 15	10 12 13 17 18 22 8 9 11 13	63 49 55 48 31 32 70 52 61 53	28 43 42 65 47 95 31 33 39 50	52 46 41 31 28 15 56 51 49 43	1 1 2 0 1 0 2 3 1 1	0 3 1 0 5 1 1 1 3

1998 A-LEAGUE PLAYOFFS

Eastern Conference

Quarterfinals

Rochester 3, Charleston 0 Hershey 2, Hampton Roads 1 (SO) Montreal 3, Staten Island 1

Richmond 1, Long Island 0 (SO)

Semifinals

Hershey def. Richmond (1-0 (SO), 4-2)

Rochester def. Montreal (3-2 (SO), 4-1)

Rochester def. Hershey (3-1, 1-0)

Western Conference Quarterfinals

San Diego 4, Vancouver 1 New Orleans 3, Nashville 2 (SO)

Minnesota 5, Milwaukee 1 Seattle 2, Orange County 1

Semifinals

Minnesota defeated Seattle (2-1, 2-1)

San Diego def. New Orleans (2-1, 4-3 (SO))

Minnesota def. San Diego (2-1, 2-1)

A-League Final

Rochester 3, Minnesota 1

1997 A-LEAGUE STANDINGS

Eastern Conference

Northeast Division Montreal Impact Long Island Rough Riders Rochester Raging Rhinos Toronto Lynx Connecticut Wolves Worcester Wildfire Atlantic Division	GP 28 28 28 28 28 28	W 21 16 14 14 12 7	L 7 12 14 14 16 21	GF 58 44 56 44 31 26	9 36 47 43 45 61	Pts 61 42 42 38 28 19	5W 1 3 0 2 4 1	\$L 1 2 5 0 1 2
Hershey Wildcats Carolina Dynamo Richmond Kickers Charleston Battery Raleigh Flyers Jacksonville Cyclones	28 28 28 28 28 28 28	19 18 15 12 12 5	9 10 13 16 16 23	56 63 41 39 34 28	33 35 50 52 73	55 50 45 32 28 13	1 2 0 2 4 1	1 2 2 3 3 1
Western Conference Pacific Division California Jaguars Seattle Sounders Colorado Foxes Vancouver 86ers Orange County Zodiac El Paso Patriots Central Division	GP 28 28 28 28 28 28	W 18 18 16 16 11 8	L 10 10 12 12 17 20	GF 48 42 55 50 35 30	GA 34 29 49 29 62 50	Pts 52 50 46 46 31 18	SW 1 2 1 1 1 3	SL 0 3 2 1 0 3
N.O. Riverboat Gamblers Nashville Metros Milwaukee Rampage Orlando Sundogs Minnesota Thunder Atlanta Ruckus	28 28 28 28 28 28	16 17 14 12 13 12	12 11 14 16 15 16	45 42 33 39 22 39	42 34 36 40 30 48	42 37 36 36 35 30	3 7 3 0 2 3	2 2 4 5

1997 A-LEAGUE PLAYOFFS

Eastern Conference **Northeast Division**

Semifinals

Long Island def. Rochester (1-0 (SO), 2-1 (SO)) Montreal def. Toronto (2-1, 4-0)

Long Island def. Montreal (2-1, 0-2, 1-0 (SO))

Atlantic Division

Semifinals

Carolina def. Richmond (2-1, 1-4, 1-0 (SO))

Charleston def. Hersey (2-1 (SO), 1-2 (SO), 1-0 (SO))

Final

Carolina def. Charleston (3-4 (SO), 2-1, 1-0)

Western Conference Central Division

Semifinal

Milwaukee def. Nashville (2-1, 3-0) New Orleans def. Orlando (2-1, 6-2)

Milwaukee def. New Orleans (2-1 (OT), 4-3)

Pacific Division

Semifinals

Seattle def. Colorado (3-0, 2-0)

Vancouver def. California (4-1, 3-2 (SO))

Vancouver def. Seattle (3-0, 0-1 (SO), 2-1 (SO))

Semifinals

Milwaukee def. Van. (3-1, 0-1, 1-0 (SO)) Carolina def. Long Island (2-1, 2-0)

Milwaukee 2, Carolina 1 (SO)

A-League Championship

September 18 Seattle 0 :: 2 Montreal

1996 AMERICAN PROFESSIONAL SOCCER LEAGUE STANDINGS

	GP	w	L	GF	GΑ	Pts	
Montreal Impact	27	21	6	40	18	55	
Colorado Foxes	27	16	11	55	33	44	
Seattle Sounders	27	16	11	35	25	40	
Rochester Raging Rhinos	27	14	13	44	42	36	
Vancouver 86ers	27	13	14	38	38	33	
New York Fever	27	9	18	30	40	21	
Atlanta Ruckus	22	3	19	14	60	9	

1996 APSL PLAYOFFS

Semifinals

Seattle def. Colorado (2-1) Rochester def. Montreal (2-1)

Final

Seattle 2. Rochester 0

1995 AMERICAN PROFESSIONAL SOCCER LEAGUE STANDINGS

	GP	W	L	GF	GA	Pts	SW	SL
Montreal Impact	24	17	7	47	27	51	1	1
Seattle Sounders	24	18	6	40	24	51	5	2
Vancouver 86ers	24	10	14	38	43	33	0	3
Atlanta Ruckus	24	13	11	29	41	32	8	1
Colorado Foxes	24	8	16	35	41	29	1	6
New York Centaurs	24	6	18	21	39	20	1	3

1995 APSL PLAYOFF5

Semifinals

Seattle def. Vancouver (1-0, 1-0 (SO)) Atlanta def. Montreal (2-1 (SO), 0-3, 1-0 (SO))

Final

Seattle def. Atlanta (1-2 (SO), 3-0, 2-1 (SO))

1994 AMERICAN PROFESSIONAL SOCCER LEAGUE STANDINGS

	GP	W	L	GF	GA	Pts	SW	SL
Seattle Sounders	20	14	6	38	16	121	0	1
Los Angeles Salsa	20	12	8	36	22	106	1	2
Montreal Impact	20	12	8	27	18	106	2	1
Colorado Foxes	20	12	8	26	26	93	2	0
Ft Lauderdale Strikers	20	8	12	23	33	72	2	3
Vancouver 86ers	20	7	13	25	41	65	1	1
Toronto Rockets	20	5	11	14	33	44	0	0

1994 APSL PLAYOFFS

Semifinals

Colorado def. Seattle (2-0, 1-4, 1-0 (SO)) Montreal def. Los Angeles (2-1, 0-3, 1-0 (SO))

Final

Montreal 1, Colorado 0

1993 AMERICAN PROFESSIONAL SOCCER LEAGUE STANDINGS

		GP	w	L	GF	GΑ	Pts	SW	SL
V	ancouver 86ers	24	15	9	43	35	126	2	1
С	olorado Foxes	24	15	9	40	34	121	3	0
Ta	ampa Bay Rowdies	24	12	12	35	47	118	0	1
L	os Angeles Salsa	24	12	12	41	37	109	3	3
To	oronto Blizzard	24	10	14	35	41	96	0	2
F	Lauderdale Strikers	24	9	15	39	52	93	1	3
M	ontreal Impact	24	11	13	28	33	90	2	1

1993 APSL PLAYOFFS

Semifinals

Los Angeles 3, Vancouver 2 (SO)

Colorado 1, Tampa Bay 0

Final

Colorado 3, Los Angeles 1 (OT)

1992 AMERICAN PROFESSIONAL SOCCER LEAGUE STANDINGS

	GP	w	L	GF	GA	Pts	
Colorado Foxes	16	11	5	27	18	89	
Tampa Bay Rowdies	16	10	6	35	26	87	
San Fran. Bay Blackhawks	16	8	8	29	27	73	
Fort Lauderdale Strikers	16	7	9	26	24	61	
Miami Freedom	16	4	12	17	39	43	

1992 APSL PLAYOFFS

Semifinals

Tampa Bay 2, San Francisco Bay 1 Colorado 3, Fort Lauderdale 2 (SO)

Final

Colorado 1, Tampa Bay 0

1991 AMERICAN PROFESSIONAL SOCCER LEAGUE STANDINGS

American Conference	GP	w	L	GF	GA	Pts
Fort Lauderdale Strikers	21	15	6	43	23	117
Albany Capitals	21	10	11	27	32	92
Tampa Bay Rowdies	21	8	13	26	27	69
Penn-Jersey Spirit	21	6	15	28	52	61
Miami Freedom	21	6	15	20	53	52
Western Conference						
Maryland Bays	21	19	2	55	23	158
S.F. Bay Blackhawks	21	17	4	37	17	126
Colorado Foxes	21	13	8	37	28	111

1991 APSL PLAYOFFS

Semifinals

Albany def. Maryland (2-1 OT, 1-2, 1-0 (PK)) S.F. Bay def. Ft. Lauderdale (1-0 OT, 1-0 OT)

Final

S.F. Bay def. Albany (1-3, 2-0, 1-0 (PK))

North

USL-1 HISTORY

1990 WESTERN SOCCER LEAGUE STANDINGS

WSL Conference						
North	GP	w	L	GF	GA	Pts
S.F. Bay Blackhawks	20	13	7	39	30	104
Salt Lake Sting	20	12	8	39	34	104
Colorado Foxes	20	14	6	22	12	100
Portland Timbers	20	10	10	42	26	99
Seattle Storm	20	10	10	42	35	93
South						
California Emporers	20	10	10	35	32	89
L.A. Heat	20	11	9	39	29	87
Real Santa Barbara	20	10	10	33	35	85
San Diego Nomads	20	8	12	22	28	67
New Mexico Chiles	20	7	13	25	45	61
Arizona Condors	20	5	15	29	51	59
ASL Conference						
North	GP	W	L	GF	GA	Pts
	GP 20	W 15	L 5	GF 42	GA 29	Pts 44
North						
North Maryland Bays	20	15	5	42	29	44
North Maryland Bays Albany Capitals	20 20	15 14	5	42 35	29 22	44 42
North Maryland Bays Albany Capitals Penn-Jersey Spirit	20 20 20	15 14 13	5 6 7	42 35 34	29 22 23	44 42 39
North Maryland Bays Albany Capitals Penn-Jersey Spirit Boston Bolts Washington Stars New Jersey Eagles	20 20 20 20	15 14 13 9	5 6 7 11	42 35 34 27	29 22 23 27	44 42 39 28
North Maryland Bays Albany Capitals Penn-Jersey Spirit Boston Bolts Washington Stars New Jersey Eagles South	20 20 20 20 20 20 20	15 14 13 9 7 6	5 6 7 11 13	42 35 34 27 24 21	29 22 23 27 28 38	44 42 39 28 22 17
North Maryland Bays Albany Capitals Penn-Jersey Spirit Boston Bolts Washington Stars New Jersey Eagles South Fort Lauderdale Strikers	20 20 20 20 20 20 20 20	15 14 13 9 7 6	5 6 7 11 13 14	42 35 34 27 24 21	29 22 23 27 28 38	44 42 39 28 22 17
North Maryland Bays Albany Capitals Penn-Jersey Spirit Boston Bolts Washington Stars New Jersey Eagles South Fort Lauderdale Strikers Tampa Bay Rowdies	20 20 20 20 20 20 20 20	15 14 13 9 7 6	5 6 7 11 13 14 5	42 35 34 27 24 21 38 32	29 22 23 27 28 38 22 39	44 42 39 28 22 17 45 29
North Maryland Bays Albany Capitals Penn-Jersey Spirit Boston Bolts Washington Stars New Jersey Eagles South Fort Lauderdale Strikers Tampa Bay Rowdies Orlando Lions	20 20 20 20 20 20 20 20 20 20	15 14 13 9 7 6 15 10 8	5 6 7 11 13 14 5 10 12	42 35 34 27 24 21 38 32 25	29 22 23 27 28 38 22 39 30	44 42 39 28 22 17 45 29 24
North Maryland Bays Albany Capitals Penn-Jersey Spirit Boston Bolts Washington Stars New Jersey Eagles South Fort Lauderdale Strikers Tampa Bay Rowdies	20 20 20 20 20 20 20 20	15 14 13 9 7 6	5 6 7 11 13 14 5	42 35 34 27 24 21 38 32	29 22 23 27 28 38 22 39	44 42 39 28 22 17 45 29

1990 PLAYOFF5

WSL Playoffs First Round

L.A. def. Santa Barbara (0-1, 2-1, 1-0) Colorado def. Salt Lake (2-0, 4-1)

Semifinals

L.A. 2, California 0 San Francisco Bay 2, Colorado 1

Final

S.F. Bay def. L.A. (0-2, 2-1 (PK), 1-0)

ASL Playoffs Semifinals

Fort Lauderdale def. Albany (3-2, 2-0) Maryland def. Tampa Bay (2-1 OT, 4-1)

Einal

Maryland def. Fort Lauderdale (3-2, 2-0)

APSL Final

Maryland 2, San Francisco Bay 1

1989 WESTERN SOCCER LEAGUE STANDINGS

GF GA

Pte

S.F. Bay Blackhawks	16	11	5	37	26	98
Portland Timbers	16	11	5	32	15	92
Seattle Storm	16	10	6	32	23	87
Sacramento Senators	16	3	13	20	43	40
South						
San Diego Nomads	16	12	4	30	18	99
L.A. Heat	16	10	6	35	19	81
Real Santa Barbara	16	5	11	20	35	51
Arizona Condors	16	5	11	25	39	50
California Kickers	16	5	11	17	30	42

GP

1989 AMERICAN SOCCER LEAGUE STANDINGS

Northern Division	GP	w	L	GF	GA	Pts
Washington Stars	20	14	6	19	14	37
Boston Bolts	20	13	7	27	19	37
Albany Capitals	20	11	9	29	19	36
Maryland Bays	20	9	11	28	32	27
New Jersey Eagles	20	6	14	21	35	21
Southern Division						
Tampa Bay Rowdies	20	12	8	32	25	35
Fort Lauderdale Strikers	20	12	8	33	25	35
Washington Diplomats	20	11	9	32	26	33
Orlando Lions	20	9	11	25	20	30
Miami Sharks	20	3	17	20	51	9

1989 WSL & ASL PLAYOFFS

WSL Playoffs

Semifinals

San Francisco Bay 2, L.A. 1 (PK)

San Diego 2, Portland 1

Final

San Diego 1, San Francisco Bay 0

ASL Playoffs

Sem-finals

Boston def. Tampa Bay (2-0) Fort Lauderdale def. WA Stars (2-0)

Final

Fort Lauderdale def. Boston (2-1)

WSL-ASL Final

Fort Lauderdale 3, San Diego 1



1988 WESTERN SOCCER LEAGUE STANDINGS

	GP	w	L	GF	GA	Pts
Seattle Storm	12	10	2	25	10	83
San Diego Nomads	12	9	3	23	17	76
San Jose Earthquakes	12	7	5	20	19	61
L.A. Heat	12	7	5	20	17	61
California Kickers	12	3	9	17	28	35
F.C. Portland	12	1	11	16	32	22

1988 AMERICAN SOCCER LEAGUE STANDINGS

Northern Division	GP	w	L	GF	GA	Pts
New Jersey Eagles	20	15	5	39	24	45
Maryland Bays	20	12	8	32	31	36
Washington Stars	20	11	9	31	28	33
Boston Bolts	20	9	11	31	33	27
Albany Capitals	20	7	13	26	35	21
Southern Division						
Fort Lauderdale Strikers	20	14	6	46	25	42
Washington Diplomats	20	10	10	27	30	30
Tampa Bay Rowdies	20	10	10	23	21	30
Orlando Lions	20	8	12	21	31	24
Miami Sharks	20	4	16	24	42	12

1988 WSL PLAYOFFS

Semifinals

San Jose 2, San Diego 1 (PK)

Final

Seattle 5, San Jose 1

1988 ASL PLAYOFFS

Semifinals

WA. Diplomats def. New Jersey (2-1) Fort Lauderdale def. Maryland (2-1)

Final

WA Diplomats def. Ft. Lauderdale (2-0)

1987 WESTERN SOCCER ALLIANCE STANDINGS

	GP	w	L	GF	GA	Pts
San Diego Nomads	10	6	4	17	9	31
F.C. Seattle Storm	10	5	5	16	14	31
San Jose Earthquakes	10	5	5	21	13	31
L.A. Heat	10	5	5	9	16	24
F.C. Portland	10	5	5	9	15	24
California Kickers	10	4	6	11	16	23

1987 PLAYOFFS

Semifinal San Jose 3, Seattle 0

inal

San Diego 3, San Jose 1

1986 WESTERN SOCCER ALLIANCE STANDINGS

	GP	w	L	т	GF	GA	Pts
Hollywood Kickers	14	8	2	4	21	13	28
F.C. Seattle Storm	14	6	6	2	20	19	20
F.C. Portland	14	6	6	2	19	22	20
L.A. Heat	14	4	5	5	15	14	17
San Diego Nomads	14	4	6	4	18	20	16
San Jose Earthquakes	14	3	7	4	23	32	13
Edmonton Brick Men	14	3	8	3	18	28	12

1985 WESTERN SOCCER ALLIANCE CHALLENGE SERIES

	GP	W	L		GF	GA	Pts
San Jose Earthquakes	7	4	2	1	10	9	13
F.C. Seattle	7	3	3	1	16	11	10
Victoria Riptides	7	3	3	1	13	13	10
F.C. Portland	7	1	4	2	8	16	5





Charleston

Charleston

Richmond

Charleston

Richmond

Pittsburgh

Pittsburgh

Pittsburgh

Charleston

Richmond

Charleston

Wilmington

Wilmington

Richmond

Wilmington

Harrisburg

Harrisburg

Richmond

Richmond

Wilmington

Baltimore

Richmond

Charlotte

Charlotte

Charlotte

Richmond

Cleveland

Richmond

Charlotte

Cleveland

Charlotte

Charlotte

Cleveland

Cleveland

2010 USL Second Division Honors MVP: Scoring Champion: Goal Scoring Champion: Assist Leader:

GAA Champion: Rookie of the Year: Goalkeeper of the Year: Defender of the Year: Coach of the Year: Executive of the Year: Organization of the Year:

2009 USL Second Division Honors MVP: Scoring Champion:

Goal Scoring Champion: Matthew Delicate Assist Leader: GAA Champion Rookie of the Year Goalkeeper of the Year: Defender of the Year: Coach of the Year: Executive of the Year: Organization of the Year 2008 USL Second Division Honors

MVP: Scoring Champion: Goal Scoring Champion:

GAA Champion: Rookie of the Year: Goalkeeper of the Year: Defender of the Year: Coach of the Year: Executive of the Year: Organization of the Year:

Assist Leader:

MVP: Scoring Champion: Goal Scoring Champion: Assist Leader:

GAA Champion: Rookie of the Year: Goalkeeper of the Year: Defender of the Year: Coach of the Year: Executive of the Year: Organization of the Year:

2006 USL Second Division Honors MVP-

Scoring Champion: Goal Scoring Champion: Assist Leader: Goalkeeper of the Year: Rookie of the Year: Defender of the Year: Coach of the Year: Executive of the Year: Organization of the Year:

2005 USL Second Division League Honors MVP-Scoring Champion: Goal Scoring Champion: Assist Leader: Goalkeeper of the Year: Rookie of the Year: Defender of the Year:

Coach of the Year: Executive of the Year: Organization of the Year: 2004 USL Pro Soccer League Honors

Scoring Champion: Goal Scoring Champion: Assist Leader:

MVP:

Goalkeeper of the Year: Rookie of the Year: Defender of the Year: Coach of the Year: Executive of the Year: Organization of the Year:

Lamar Neagle Lamar Neagle Lamar Neagle Mike Burke Tom Heinemann Ronnie Pascale

Jeremy Deighton Hunter Gilstrap Shintaro Harada Mike Anhaeuser Shelley Sowers

Jamie Watson Jamie Watson Kenny Bundy Chase Harrison Tiyi Shipalane Ronnie Pascale Yomby William David Irving Pete Medd

Dustin Swinehart Dustin Swinehart Dustin Swinehart Mike Burke Eric Reed Stanley Nyazamba Terry Boss Mark Schulte Mark Steffens Tom Enastrom

2007 USL Second Division Honors Mike Burke Jacob Coggins Jacob Coggins Mike Burke Hunter Gilstrap Stephen Astwood Ronnie Pascale Mark Schulte Martin Rennie Mark Geissbauer

> Robert Ssejjemba Richmond Robert Ssejjemba Richmond Robert Ssejjemba Richmond Chris Carrieri Richmond Ronnie Pascale Richmond Nowaf Jaman Cincinnati Gary Sullivan Long Island Jon Pickup Cincinnati Tom Engstrom Charlotte Richmond

Jacob Coggins Charlotte Charlotte Jacob Coggins Jacob Coggins Charlotte Neil Krause Western Mass Chris McClellan Charlotte Chad Severs Harrisburg Josh Rife Charlotte Rill Recher Harrishuro Rick Andre Western Mass Harrisburg

Jacob Coggins

Jacob Coggins

Jacob Coggins

Jacob Coggins

Chad Sackett

Tim Karalexis

Mark Steffens

Tom Enastrom

Said Ali

Dustin Swinehart

Charlotte Charlotte Charlotte Charlotte Charlotte Utah Pittsburgh Wilmington Charlotte Charlotte Charlotte

2003 USL Pro Select League Honors Charleston MVP-

> Scoring Champion: Goal Scoring Champion: Assist Leader: Goalkeeper of the Year: Rookie of the Year: Defender of the Year: Coach of the Year: Executive of the Year:

Organization of the Year:

MVP: Scoring Champion: Goal Scoring Champion: Assist Leader Goalkeeper of the Year: Rookie of the Year: Defender of the Year: Coach of the Year Executive of the Year: Organization of the Year:

2001 D3 Pro League Honors MVP-Scoring Champion: Goal Scoring Champion: Assist Leaders: GAA Champion: Goalkeener of the Year Rookie of the Year:

Defender of the Year: Coach of the Year: Executive of the Year: Organization of the Year: 2000 D3 Pro League Honors MVP-

Scoring Champion: Goal Scoring Champion: Richmond Assist I eader Charlotte Charlotte Goalkeeper of the Year: Richmond Rookie of the Year: Cleveland Defender of the Year: Bermuda Coach of the Year: Richmond Executive of the Year: Cleveland Organization of the Year:

Cleveland MVP: Richmond Scoring Champion: Goal Scoring Champion: Assist Leader: Goalkeeper of the Year: Rookie of the Year: Defender of the Year-Coach of the Year: Executive of the Year: Organization of the Year: 1998 D3 Pro League Honors

> Scoring Champion: Goal Scoring Champion: Luis Orrellana, 15

Assist Leader: Goalkeeper of the Year: Rookie of the Year: Defender of the Year:

Coach of the Year: 1997 D3 Pro League Honors MVP: Scoring Champion:

Goal Scoring Champion: Assist Leader: Goalkeeper of the Year: Rookie of the Year: Defender of the Year: Coach of the Year:

1996 Pro League Honors MVP: Scoring Champion: Goal Scoring Champion:

Assist Leader:

Western Mass Rob Jachym Western Mass Rob Jachym Rob Jachym Western Mass James Proctor Western Mass Chad Sackett Utah Anthony Bussard California David Palmer Carolina Joe Brown Carolina

Wilmington

Wilmington

2002 D3 Pro League Honors

Julio-Cesar Dos Santos New Jersey Julio Cesar Dos Santos New Jersey Julio Cesar Dos Santos New Jersey James Proctor Western Mass Nathan Kipp Carolina Carlos Sousa Connecticut Steve Danbusky Connecticut Chris Agnello Utah Joe Brown Carolina

Derek Yerdon

Wilmington Fadi Afash Utah

Mark Manganello Rhode Island Fadi Afash Utah BJ McNicol Utah Walter Valesky Wilmington .I.I Wozniak Stanislaus Manuel Brasil Stanislaus Stanislaus Luciano Faccilongo Steve Nicol Boston Rick Andre Western Mass Wilmington

Julio-Cesar Dos Santos New Jersey Julio-Cesar Dos Santos New Jersey Julio-Cesar Dos Santos New Jersey Harold Calvo Arizona

Joe Munoz Chico Matt Nelson Cape Cod Fadi Afash Stanislaus Adolfo Ovalle Utah Robert McCourt New Jersey Tom Engstrom Charlotte Utah

1999 D3 Pro League Honors Luis Orrellana Chico Luis Orrellana, 56 Chico Chico Luis Orrellana, 24 Gabriel Gentile, 13 Texas Christopher Lewis Wilmington Brandon Hearron Chico Tove Oshonivi Roanoke Paul 'Archie' Movlan Reading Shawn Kowalewski Wilmington Western Mass

> Luis Orrellana Chico Luis Orrellana, 39 Chico Michael Butler 39 Western Mass Chico Michael Butler, 15 Western Mass Virgil Stevens, 15 Tulsa

> Gabe Jones, 12 Austin Daniel Britton Roanoke Michael Butler Western Mass Lovelace Ackah Chicago Mate Kozul Arizona Orrett Prendergast Florida

Orrett Prendergast, 61 Florida Orrett Prendergast, 29 Florida Luis Orellana, 15 Chico J.J. Wozniak San Francisco Gabe Eastman Stanislaus Omid Namazi New Jersev Tom Simpson San Francisco

Craig Beeson Everett Philbert Jones, 46 Charlotte Patrick Olalere, 20 Charleston James DeDeus, 15 New Hampshire



Goalkeeper of the Year: Rookie of the Year: Coach of the Year: Organization of the Year

Chris Carmiento Juan Sastoque Alan Dicks

1996 Select League Honors MVP:

Scoring Champion: Goal Scoring Champion: Assist Leader: Goalkeeper of the Year: Rookie of the Year: Coach of the Year: Organization of the Year:

Dan Stebbins Dan Stebbins Dan Stebbins Oswaldo Ortiz Scott Garlick Luis Murillo Alan Dicks

Hawaii Dallas/Ft Worth Carolina Reading

> Milwaukee Milwaukee Milwaukee Tampa Bay Carolina Tampa Bay Carolina Minnesota

1995 Pro League Honors

Scoring Champion: Goal Scoring Champion: Assist Leader: Goalkeeper of the Year: Rookie of the Year: Coach of the Year:

Harrisburg

Harrisburg

Harrisburg

Charlotte

Cleveland

Richmond

Cincinnati Western Mass

Giovanni Savarese Flavio Ferri Flavio Ferri Wane Lobring

.lim Adams

Buzz Lagos

Dustin Swinehart

Junior

Long Island San Antonio San Antonio Louisville Columbus Tampa Bay Minnesota

Charlotte

2010 USL-2 All-League First Team Hunter Gilstrap Dustin Bixler Pittsburgh Harrisburg D Gareth Evans Real Maryland D Shintaro Harada D Yomby William M Alioune Gueye Pittsburgh Richmond Charleston M Jorge Herrera M Luke Vercollone Charlotte Richmond F Matt Delicate Richmond Tom Heinemann Lamar Neagle Charleston Charleston

2010 USL-2 All-League Second Team G Brian Levey Real Mary D Anthony Calvano D Greg Dalby Charlotte D Sascha Gorres Richmond Real Maryland Harrisburg D David Hertel Richmond Michael Burke M Rudolph Mayard Charleston M Jason Pelletier Harrisburg M Darren Toby
F Jeremy Deighton
F Chad Severs Charlotte Pittsburgh Pittsburgh

2009 USL-2 All-League First Team

G Ronnie Pascale Richmond Dustin Bixler John Borraio Harrisburg Maryland Shintaro Harada Yomby William Kenny Bundy Mike Burke DDM Baltimore Richmond Wilmington M M M Richmond Jorge Herrera Tiyi Shipalane Charlotte F Matthew Delicate Richmond Jamie Watson Wilmington

2009 USL-2 All-League Second Team

Chase Harrison Harrisburg Colin Falvey Sascha Gorres Wilmington Richmond D M M Andrew Marshall Baltimore Pittsburgh Justin Evans Jamie Franks Wilmington M Amaury Nunes Charlotte Baltimore Western Mass Val Teixeira Almir Barbosa FFF Damico Coddington Bermuda Chad Severs

2008 USL-2 All-League First Team

Terry Boss Brady Bryant Sascha Gorres GDD Charlotte Charlotte Richmond D D M Mark Schulte Cleveland Charlotte Steve Shak Mike Burke Richmond M F F Floyd Franks Cleveland Shintaro Harada Baltimore Jorge Herrera Boyzzz Khumalo Charlotte Pittsburgh Dustin Swinehart

2008 USL-2 All-League Second Team

GDD Ronnie Pascale Richmond Dustin Bixler Trevor McEachron Harrisburg Richmond D Federico Molinari Western Mass D M Dame Walters Trev Alexander Wilmington Wilmington M Justin Evans Pittsburgh Matthew Mbuta Baltimore Gary Brooks Baltimore Sallieu Bundu Cleveland Jeff Deren Western Mass

2007 USL-2 All-League First Team

Ronnie Pascale Richmond Nelson Akwari Charlotte Mark Schulte Cleveland

Jay Willis Mike Burke Matthew Mbuta Western Mass Richmond CP Baltimore M M F Adam Moffat Matt Watson Cleveland Richmond Steven Astwood Bermuda Gary Brooks CP Baltimore Jacob Coggins Charlotte 2007 USL-2 All-League Second Team

Matt Nelson GDD Harrisburg James Greenslit New Hampshire CP Baltimore

Shintaro Harada Michael Lookingland MODG Ashleigh Townsend Maciel Everson M M M Mo Oduor Brian Ombiji Steve Shak F Nigel Codrington Robert Ssejjemba

2006 USL-2 All-League First Team

Ronnie Pascale Marc Hubbard Richmond GDD New Hampshire Derek Smith Cincinnati Long Island Gary Sullivan Mike Burke D M M M Richmond Sascha Gorres Richmond Everson Maciel Western Mass Dustin Swinehart Chris Bagley Charlotte Wilmington Almir Barbosa New Hampshire Robbert Ssejjemba Richmond

2006 USL-2 All-League Second Team

G Jordan James Cody Bragg Cincinnati Pittsburgh n Kevin Nylen Wilmington Charlotte Cincinnati Josh Rife Josh Barton M Chris Carrieri Richmond George Corrie Greg Schroeder Wilmington Charlotte Charlotte F Jacob Coggins David Flav Pittsburgh Western Mass Omar McFarlane

2005 USL-2 All-League First Team Chris McClellan Shane Crawford Charlotte Harrisburg n Josh Rife Charlotte Derek Smith Gary Sullivan Cincinnati Long Island Western Mass Everson Maciel Derek Popovich M M M Wilmington Dustin Swinehart Charlotte Jacob Coggins Charlotte Sumed Ibrahim Rigels Qosa Harrisburg Western Mass

2005 USL-2 All-League Second Team G Paul Grafer Brandon Curran Nathan Salsi Long Island New Hampshire Pittsburgh D Tiest Sondaal Matt Chulis Cincinnati Long Island Jack Cummings Ishmael Mintah David Schofield M M M Cincinnati Charlotte Harrishurg James Gledhill Wilmington Rvan Miller Wilmington Chad Severs

2004 PSL All-League First Team Utah Chad Sackett Tim Karalexis Nathan Salsi Wilmington DDDM Pittsburgh Tiest Sondaal Pittsburgh Richard Fleming New Hampshire М Everson Maciel Western Mass Harrisburg

Said Ali Jacob Coggins Pittsburgh Charlotte Biorn Hansen New Hampshire

2004 PSL All-League Second Team G Chris Robinson Pittsbur

ittsburgh n Wilmer Cabrera Long Island Trevor Persson Josh Rife Utah Charlotte Kenny Bundy Carlo Espinosa Wilmington M Long Island Alejandro Gutierrez Utah Alex Tobon-Villa Westchester М David Flavius Pittsburgh San Diego F Herculez Gomez Westchester

Evaud Thompson

2003 PSL All-League Chad Sackett Tim Karalexis Utah n Wilmington Carolina Westchester David Palme Danny Parkin M Steve Armas Carolina Georges Haba Wojtek Krakowiak M New York New Jersev M Eric Puls Reading Julio-Cesar Dos Santos New York F Long Island Rob Jachym Western Mass

2002 USL PRO Select League All-League

Nathan Kipp Tyler Hughes Shalrie Joseph Adolfo Ovalle Carolina Wilmington New York Utah Steve Danbusky Majik Agu Johnnie Keen Connecticut D M M South Jersey Wilmington James Proctor Western Mass M F Jair Ribeiro Connecticut Julio-Cesar Dos Santos New Jersey F Herculez Gomez San Diego Anthony Maher Wilmington

2001 D3 PRO League All-League

Stanislaus JJ Wozniak Luciano Faccilongo New Jersey Stanislaus Gabe Eastman ח Steve Nicol Boston M Manuel Brasil Teofilo Cubillas Wilmington Joe Munoz Chico Rhode Island M F Manuel Brito Fadi Afash Lltah Rhode Island Mark Manganello Ron Murphy New Hampshire

2000 D3 PRO League All-League

G Matt Nelson Cape Cod Adolfo Ovalle Utah Kyle Fletcher Western Mass Luciano Faccilongo New Jersey Joe Munoz Eric Puls Chico Reading M Μ Dustin Swinehart Julio-Cesar Dos Santos Charlotte New Jersey Rhode Island F Jonathan Sogbie Jose Espindola Carolina Fadi Afash Stanislaus

1999 D3 PRO League All-League First Team Christopher Lewis Wilmington Reading Western Mass Ian Hennessy Paul Kelly Toye Oshiniyi Roanoke D M Joel Ogbunamiri Ryan Leib New Hampshire Charlotte M M F Harold Calvo Arizona Eric Puls Rvan Walker Reading Wilmington Rob Jachym Western Mass Luis Orellana Chico



1000 D2 DDO Longue All Longue Coond Toom

133	is us PRO League All-Leag	jue secona ream
G	Brandon Hearron	Chico
D	Marc Madeley	Austin
D	Paul Zgalich [*]	South Jersey
D	Joe Stuart	Chico
D	Ted Gillen	New Jersey
M	Marlon Burgess	South Carólina
M	Gabriel Gentile	Texas
M	Matthew Miles	South Jersey
F	Dustin Swinehart	Charlotte
F	Julio-Cesar Dos Santos	New Jersey
F	Edgar Hernandez	Tevas

F Edgar Hernandez Texas 1998 D3 PRO League All-League First Team

199	1998 D3 PRO League All-League First Team						
G	Daniel Britton	Roanoke					
D		Chicago					
	Ted Gillen	New Jersey					
D	David Gouldstone	Central Jersey					
M	Gabe Jones	Austin					
M	Jeff Johnson	Myrtle Beach					
M	Paulo Dos Santos	Rhode Island					
M	Mark Phillips	Indiana					
F F	Virgil Stevens	Tulsa					
F	Michael Butler	Western Mass					
F	Luis Orellana	Chico					

1998 D3 PRO League All-League Second Team

G	Paul Roval	South Jersey					
	T aui ixoyai						
D	Danny Mack	Stanislaus					
D	Michael Richardson	Chicago					
D	Joe Stuart	Chico					
M	Don Gaillard	Arizona					
M	Simon Cotton	Delaware					
M	Amarildo Oliviera	Rockford					
M	Bruce Lyn	Miami					
F	Chad Jámes	Cleveland					
F	Joe Carver	Chicago					
F	Phil Karn	Reading1999 D3					
PRO League All-League Second Team							
G	Brandon Hearron	Chico					

G	Brandon Hearron	Chico
D	Marc Madeley	Austin
D	Paul Zgalich *	South Jersey
D	Joe Stuart	Chico
D	Ted Gillen	New Jersey
M	Marlon Burgess	South Carólina
M	Gabriel Gentile	Texas
M	Matthew Miles	South Jersey
F	Dustin Swinehart	Charlotte
F	Julio-Cesar Dos Santos	New Jersey
F	Edgar Hernandez	Texas

1000 D2 DDO Loogue All Loogue First Toom

133	o Do FRO League All-Lea	gue riist ieaiii
G	Daniel Britton	Roanoke
D	Lovelace Ackah	Chicago
D	Ted Gillen	New Jersey
D	David Gouldstone	Central Jersey
M	Gabe Jones	Austin
M	Jeff Johnson	Myrtle Beach
M	Paulo Dos Santos	Rhode Island
M	Mark Phillips	Indiana
F	Virgil Stevens	Tulsa
F	Michael Butler	Western Mass
F	Luis Orellana	Chico

1998 D3 PRO League All-League Second Team

1990 D3 FRO League All-League Secolu 16						
G	Paul Royal	South Jerse				
D	Danny Mack	Stanislaus				
D	Michael Richardson	Chicago				
D	Joe Stuart	Chico				
M	Don Gaillard	Arizona				
M	Simon Cotton	Delaware				
M	Amarildo Oliviera	Rockford				
M	Bruce Lyn	Miami				
F	Chad Jámes	Cleveland				
F	Joe Carver	Chicago				
F	Phil Karn	Reading				

2010 SECOND DIVISION STANDINGS

	Pts	GP	w	L	т	GF	GA
Charleston Battery	38	20	11	4	5	35	25
Richmond Kickers	33	20	9	5	6	25	20
Pittsburgh Riverhounds	29	20	7	5	8	25	20
Charlotte Eagles	22	20	5	8	7	23	30
Harrisburg City Islanders	19	20	4	9	7	21	30
Real Maryland Monarchs	18	20	3	8	9	16	22

2010 PLAYOFF5

Semifinal Richmond 1 :: 3 Charlotte

USL Second Division Final

Charleston 2 :: 1 Richmond CHA: Lamar Neagle (Tom Heinemann) 26 CHA: Ian Fuller (Tom Heinemann) 52 RIC: Edson Elcock (Sacha Gorres) 73

2010 SCORING LEADERS

Ran	k Points	GP	Player Name	Team
1	25	19	Neagle, Lamar	Charleston
2	24	19	Delicâte, Matthew	Richmond
3	19	20	Heinemann, Tom	Charleston
4	14	18	Herrera, Jorge	Charlotte
	14	18	Severs, Chad	Pittsburgh
6	12	18	Hotchkin, David	Harrisburg
7	11	19	Elcock, Edson	Richmond
8	10	11	Ogunseye, Debola	Charlotte
	10	13	Deighton, Jeremy	Pittsburgh
	10	16	Mayard, Pierre Rudolph	Charleston
	10	18	Weekes, Alex	Pittsburgh
	10	20	Gray, Thomas	Pittsburgh
13	9	19	Hunter, Benjamin	Real Maryland
14	7	13	Nunes, Amaury	Charleston
	7	14	Kouadio-Tobey, Lee	Pittsburgh
	7	19	Burke, Michael	Richmond
	7	20	Bloes, Geoffrey	Harrisburg
18	6	12	Darville, Jamie	Real Maryland
	6	16	Zaher, Michael	Charleston
	6	19	Sheanon, William	Harrisburg

2010 ASSIST LEADERS

Rank	Assists	GP	Player Name	Team
1	5	19	Burke, Michael	Richmond
	5	20	Heinemann, Tom	Charleston
3	4	16	Zaher, Michael	Charleston
	4	20	Gray, Thomas	Pittsburgh
5	3	12	Kasiguran, Kai	Harrisburg
	3	14	Kouadio-Tobey, Lee	Pittsburgh
	3	18	Baker, Matt	Pittsburgh
	3	19	Paterson, Nicholas	Real Maryland
	3	20	Bloes, Geoffrey	Harrisburg
	3	20	Gorres, Sascha	Richmond

2010 GOAL SCORING LEADERS

Rank	Goals	GP	Player Name	Team
1	12	19	Neagle, Lamar	Charleston
2	11	19	Delicâte, Matthew	Richmond
3	7	20	Heinemann, Tom	Charleston
4	6	18	Herrera, Jorge	Charlotte
	6	18	Severs, Chad	Pittsburgh
6	5	11	Ogunseye, Debola	Charlotte
	5	13	Deighton, Jeremy	Pittsburgh
	5	16	Mayard, Pierre Rudolph	Charleston
	5	18	Hotchkin, David	Harrisburg
	5	19	Elcock, Edson	Richmond

2010 GOALKEEPING LEADERS

Rank	GAAs	GP	Player Name	Team
1	0.882	17	Pascale, Ronnie	Richmond
2	1.000	18	Gilstrap, Richard	Pittsburgh
3	1.055	18	Levey, Brian	Real Maryland
4.	1.250	8	Waller, Corbin	Charlotte
5	1.307	15	Melia, Timothy	Charleston

^{*}Minimum 720 minutes played



2009 SECOND DIVISION STANDINGS

	Pts	GP	w	L	т	GF	G/
Wilmington Hammerheads	39	20	12	5	3	42	24
Richmond Kickers	39	20	11	3	6	39	18
Harrisburg City Islanders	31	20	9	7	4	31	23
Charlotte Eagles	31	20	8	5	7	40	28
Real Maryland Monarchs	26	20	8	10	2	22	31
Crystal Palace Baltimore	23	20	6	9	5	16	20
Western Mass Pioneers	23	20	6	9	5	21	34
Pittsburgh Riverhounds	22	20	6	10	4	18	27
Bermuda Hogges	16	20	4	12	4	19	43

2009 PLAYOFFS

First Round Real Maryland 1 :: 3 Charlotte

Semifinals August 22

Harrisburg 0 :: OT :: 1 Richmond Charlotte 1 :: 0 Wilmington USL Second Division Championship

Charlotte 1 :: 3 Richmond CHA: Diego Martins (Darren

Toby) 14
RIC: Edson Elcock (David Bulow) 63
RIC: John DiRaimondo 83
RIC: David Bulow (penalty) 86

2009 SCORING LEADERS

			tild EL/tbelts	,
Rank	Points	GP	Player Name	Team
1	30	16	Watson, Jamie	Wilmington
2	28	20	Delicâte, Matthew	Richmond
3	20	12	Nunes, Amaury	Charlotte
4	19	19	Barbosa, Almir	Western Mass
	19	19	Severs, Chad	Harrisburg
6	18	18	Shipalane, Tiyiselani	Harrisburg
	18	19	Bulow, David	Richmond
	18	19	Herrera, Jorge	Charlotte
9	17	20	Bundy, Kenneth	Wilmington
	17	20	Swinehart, Dustin	Charlotte
11	15	14	Brooks, Gary	Maryland
12	14	18	Martins, Diego	Charlotte
13	13	15	Jerome, Randolph	Pittsburgh
	13	18	Burke, Michael	Richmond
15	12	18	Noviello, Jyler	Wilmington
16	11	20	Fisher, Stephen	Harrisburg
17	10	12	Hufstader, Philip	Wilmington
	10	18	Pelletier, Jason	Harrisburg
	10	18	Teixeira, Valdemar	Baltimore
20	9		Two players tied	

2009 GOAL SCORING LEADERS

			Di	-
Kank	Goals	GP	Player Name	Team
1	13	20	Delicâte, Matthew	Richmond
2	12	16	Watson, Jamie	Wilmington
3	9	12	Nunes, Amaury	Charlotte
	9	19	Barbosa, Almir	Western Mass
	9	19	Bulow, David	Richmond
	9	19	Severs, Chad	Harrisburg
7	7	20	Swinehart, Dustin	Charlotte
8	6		Five players tied	

2009 ASSIST LEADERS

Rank	Assists	GP	Player Name	Team
1	9	20	Bundy, Kenneth	Wilmington
2	7	18	Burke, Michael	Richmond
3	6	16	Watson, Jamie	Wilmington
	6	18	Martins, Diego	Charlotte
	6	18	Shipalane, Tiyiselani	Harrisburg
	6	19	Herrera, Jorge	Charlotte
7	5	12	Klukowski, Yan	Western Mass
	5	17	Gorres, Sascha	Richmond
	5	20	Fisher, Stephen	Harrisburg
10	4		Two players tied	

2009 GOALKEEPING LEADERS

Rank	GAAs	GP	Player Name	Team
1	0.812	16	Harrison, Chase	Harrisburg
2	0.900	20	Pascale, Ronnie	Richmond
3	1.000	10	Ceus, Steward	Charlotte
	1.000	10	Thorpe, James	Western Mass
5	1.018	20	Rowland, Brian	Baltimore
6	1.279	16	Waltman, Danny	Pittsburgh
7	1.371	13	Sattler, Daryl	Wilmington
8	1.461	13	Kern, Dave	Maryland
9	2.331	11	Williams, Jason	Bermuda
*Minir	num 900) minu	ites played	







2008 USL SECOND DIVISION STANDINGS

	Pts	GP	W	L	Т	GF	GA
Charlotte Eagles	44	20	13	2	5	45	15
Richmond Kickers	44	20	14	4	2	48	20
Cleveland City Stars	37	20	10	3	7	33	16
Crystal Palace Baltimore	34	20	11	8	1	30	30
Harrisburg City Islanders	31	20	7	3	10	33	20
Western Mass Pioneers*	20	20	5	9	6	19	29
Wilmington Hammerheads	19	20	4	9	7	32	33
Pittsburgh Riverhounds	18	20	4	10	6	25	37
Bermuda Hogges	17	20	5	13	2	21	50
Real Maryland Monarchs*	10	20	3	15	2	15	51

^{* 1} point deduction for use of ineligible player

2008 PLAYOFFS

First Round August 13

Harrisburg (6) 2 :: PK :: 2 (7) Baltimore Western Mass 2 .. 4 Cleveland

Semifinals August 16

Baltimore 1 :: 2 Charlotte Cleveland 1 :: OT :: 0 Richmond

USL Second Division Championship August 23

Charlotte 1 :: 2 Cleveland

2007 SECOND DIVISION STANDINGS

	Pts	GP	w	L	Т	GF	GA
Richmond Kickers	41	20	12	3	5	37	15
Cleveland City Stars	39	20	10	1	9	31	14
Harrisburg City Islanders	38	20	11	4	5	26	15
Charlotte Eagles	35	20	11	7	2	40	29
Crystal Palace Baltimore	32	20	9	6	5	27	20
Western Mass Pioneers	27	20	7	7	6	25	26
Wilmington Hammerheads	19	20	4	9	7	22	30
Cincinnati Kings	17	20	4	11	5	29	41
New Hampshire Phantoms *	13	20	3	12	5	16	34
Bermuda Hogges	12	20	3	14	3	16	45
* 1 point deduction for use of ineligible p	layer						

2007 PLAYOFFS

Semifinals August 18

Charlotte 1 :: OT :: 2 Richmond

Harrisburg 1 :: OT :: 0 Cleveland

USL Second Division Championship August 25

Harrisburg (8) 1 :: PK :: 1 (7) Richmond HAR: Brian Ombiji (David Schofield) 45 RIC: Ricky Schramm (Mike Burke) 75

2006 SECOND DIVISION STANDINGS

	Pts	GP	w	L	т	GF	GA
Richmond Kickers	43	20	13	3	4	50	20
Charlotte Eagles	32	20	8	4	8	29	27
Pittsburgh Riverhounds	30	20	8	6	6	27	20
Cincinnati Kings	30	20	9	8	3	28	27
New Hampshire Phantoms*	27	20	9	10	1	27	43
Western Mass Pioneers	27	20	8	9	3	31	28
Harrisburg City Islanders	27	20	8	9	3	34	35
Wilmington Hammerheads	19	20	4	9	7	30	31
Long Island Rough Riders	14	20	3	12	5	15	40

^{* 1} point deduction for use of ineligible player

2006 PLAYOFF5

Semifinals August 18 & 19

Charlotte 4 :: 0 Pittsburgh Pittsburgh 1 :: 2 Charlotte Agg: Charlotte 6 :: 1 Pittsburgh

August 18 & 20

Cincinnati 1 :: 2 Richmond Richmond 0 :: 0 Cincinnati Agg: Richmond 2 :: 1 Cincinnati

USL Second Division Championship

August 26

Charlotte 1 :: 2 Richmond RIC: Ssejjemba (pen.) 9 RIC: Carrieri (Knight) 34 CHA: Spencer 90

2005 SECOND DIVISION STANDINGS

	Pts	GP	w	L	Т	GF	GA
Western Mass Pioneers	43	20	13	3	4	41	22
Charlotte Eagles	41	20	13	5	2	44	20
Harrisburg City Islanders	41	20	12	3	5	43	24
Wilmington Hammerheads	38	20	12	6	2	45	23
Cincinnati Kings	26	20	7	8	5	28	23
Long Island Rough Riders	21	20	7	13	0	29	42
Pittsburgh Riverhounds	21	20	6	11	3	32	25
New Hampshire Phantoms	21	20	6	11	3	29	38
Northern Virginia Royals	6	20	2	18	0	16	90

2005 PLAYOFFS

Semifinals August 18 & 20

Charlotte 0 :: 1 Harrisburg Harrisburg 1 :: 2 Charlotte OT: Harrisburg 0 :: 2 Charlotte Agg: Harrisburg 2 :: OT :: 4 Charlotte

August 17 & 20

Western Mass 0 :: 1 Wilmington Wilmington 1 :: 3 Western Mass Agg: Wilmington 2 :: 3 Western Mass

USL Second Division Championship August 27

Charlotte 2 :: 2 Western Mass CHA: Coggins (Long) 2 WM: McFarlane 43 WM: Fernandes 46 CHA: Meek 90 Charlotte win penalties 5-4



2004 PRO SOCCER LEAGUE STANDING

Pts	GP	W	L	T	GF	GA
52	20	17	2	1	48	17
33	20	10	7	3	40	25
25	20	8	11	1	31	43
Pts 31 27 26	GP 20 20 20	W 10 8 8	L 9 9	T 1 3 2	GF 46 38 34	33 43 34
Pts	GP	W	L	T	GF	GA
44	20	14	4	2	53	19
33	19	10	6	3	32	20
6	19	3	16	0	18	64
Pts	GP	W	L	T	GF	GA
36	20	11	6	3	39	16
29	20	9	9	2	26	41
5	20	2	13	5	18	46
	52 33 25 Pts 31 27 26 Pts 44 33 6 Pts 36 29	52 20 33 20 25 20 Pts GP 31 20 27 20 26 20 Pts GP 44 20 33 19 6 19 Pts GP 36 20 29 20	52 20 17 33 20 18 Pts GP W 31 20 8 26 20 8 Pts GP W 44 20 14 33 19 10 6 19 13 Pts GP W 36 20 11 29 20 9	52 20 17 2 23 33 20 10 7 25 20 8 11 Pts	52 20 17 2 1 3 3 20 10 7 2 1 3 3 20 10 7 7 3 1 1 1 1 Prs GP W L T 31 20 10 9 9 3 2 2 1 4 2 2 3 3 19 10 6 3 6 19 3 16 0 0 Prs GP W L T 36 20 11 6 3 0 1 1 6 3 2 1 1 6 3 3 1 6 3 1 1 6 3 3 1 6 3 1 1 6 3 3 1 6 3 1 1 6 3 3 1 6 3 1 1 6 3 3 1 6 3 1 1 6 3 3 1 6 3 1 1 6 3 3 1 6 3 1 1 6 3 3 1 6 3 1 1 6 3 3 1 6 3 1 1 6 3	52 20 17 2 1 48 33 20 10 7 3 40 25 20 8 11 1 3 31 Pts GP W L T GF 31 20 8 9 3 38 26 20 8 10 2 34 Pts GP W L T GF 33 19 10 6 3 32 44 42 0 14 4 2 53 33 19 10 6 3 32 6 19 3 16 0 18 Pts GP W L T GF 36 20 11 6 3 32 29 20 9 9 2 26

^{* 3} point deduction for use of ineligible player. ^ 3 point deduction for forfeit

2004 PRO SOCCER LEAGUE PLAYOFFS

Southern Division Final

Charlotte 2 :: 2 Wilmington Wilmington 2 :: 3 Charlotte (Charlotte wins series 5-4 on aggregate)

Western Division Final San Diego 0 :: 1 Utah

Atlantic Division Final
Pittsburgh 4:: 0 Harrisburg
Harrisburg 1:: 3 Pittsburgh
(Pittsburgh wins series 7-1 on aggregate)

Nothern Division Final

New Hampshire only qualified team

League Semifinals Pittsburgh 0 :: 1 Utah New Hampshire 0 :: 1 Charlotte

PSL Championship Saturday, September 4, 2004

Utah (5) 2 :: (PK) :: 2 (4) Charlotte

2003 PRO SOCCER LEAGUE STANDING

						_	
Northern Region New Hampshire Phantoms Westchester Flames Western Mass Pioneers	Pts 35 33 25	GP 20 20 20	W 11 11 8	L 7 9 11	T 2 0 1	GF 32 36 43	GA 22 40 35
Atlantic Region Long Island Rough Riders New Jersey Stallions New York Freedoms^ Reading Rage	42 29 29 15	20 20 20 20 20	13 9 8 5	4 9 6 15	3 2 6 0	41 36 30 24	21 32 28 59
Southern Region Carolina Dynamo Wilmington Hammerheads Northern Virginia Royals^	46 36 18	20 20 20	14 11 6	2 6 13	4 3 1	45 43 20	16 23 34
Western Region Utah Blitzz California Gold San Diego Gauchos	39 36 10	20 20 20	12 11 3	5 6 16	3 3 1	46 39 19	20 30 49

[^] denotes point deducted for use of inelligible player

2003 PRO SOCCER LEAGUE PLAYOFFS

Carolina 1 :: 1 Wilmington
Wilmington 2 :: 0 Carolina
(Wilmington wins series 3-1 on aggregate)

Western Region California 0 :: 1 Utah

Atlantic Region New Hampshire 0 :: 3 Westchester Westchester 2 :: 3 New Hampshire (Westchester wins series 5-3 on aggregate)

Nothern Region New Hampshire 0 :: 3 Westchester Westchester 2 :: 3 New Hampshire (Westchester wins series 5-3 on aggregate)

League Semifinals New Jersey (0) 3 :: PK :: 3 (3) Westchester Wilmington 2 :: 1 Utah

USL-PSL Championship Saturday, August 23, 2002

Westchester 1: 2OT: 2 Wilmington

2002 D3 PRO LEAGUE STANDING

Atlantic Conference Long Island Rough Riders	Pts 64	GP 20	W 13	L 6	T 1	GF 54	GA 26	GD 28	BP 11
New York Freedoms	58	20	13	7	ò	38	30	8	6
New Jersey Stallions	56	20	12	8	Ö	44	32	12	8
South Jersey Barons	34	20	7	10	3	30	40	-10	3
Reading Rage	15	20	3	16	1	26	53	-27	2
Nothern Conference									
Western Mass Pioneers	62	20	14	5	1	44	24	20	5
Connecticut Wolves	46	20	10	8	2	32	31	1	4
Westchester Flames	34	20	7	10	3	22	29	-7	3
New Hampshire Phantoms	21	20	4	13	3	20	45	-25	2
Southern Conference									
Wilmington Hammerheads	69	20	14	4	2	58	25	33	11
Greenville Lions	52	20	11	6	3	43	26	17	5
Carolina Dynamo	46	20	9	6	5	35	25	10	5
Northern Virginia Royals	15	20	3	17	0	26	67	-41	3
Western Conference									
Utah Blitzz	74	20	16	3	1	52	20	32	9
San Diego Gauchos	48	20	10	7	3	38	29	9	5
Arizona Sahuaros	47	20	10	7	3	31	30	1	4
California Gold	40	20	9	10	1	32	32	0	3
Northern Nevada Aces	21	20	5	15	0	26	52	-26	1

Note: Four points for regulation or overtime win, one point for a tie, one bonus point for scoring three or more

goals in a game. *One point deducted for use of ineligible player

2002 D3 PRO LEAGUE PLAYOFFS

Atlantic Conference Conference Final

New York (3) 2 @ Long Island 2 (5) (PK)

Northern Conference

Conference Final
Western Mass 2 @ Connecticut 0
Connecticut 3 @ Western Mass 2

(Connecticut wins series 5-4 in points) Southern Conference

First Round Carolina 1 @ Greenville 0

Western Conference First Round Arizona 0 @ San Diego 3

Conference Final San Diego 0 @ Utah 1 (OT)

D3 PRO League Semifinals Utah 1 @ Wilmington 3 Connecticut 0 @ Long Island 3

D3 PRO League Championship Saturday, August 24, 2002 Long Island 2 @ Wilmington 1

2001 D3 PRO LEAGUE STANDING

Northern Conference Boston Bulldogs New Jersey Stallions New Hampshire Phantoms Reading Rage Rhode Island Stingrays South Jersey Barons Western Mass Pioneers	GP 18 18 18 18 18 18	W 10 9 8 8 8 6 6	L 6 7 8 8 9 11	T 2 2 2 1 1 1 1	GF 41 26 35 32 34 35 29	GA 26 25 31 33 39 42 36	8 3 7 5 5 4	Pts 50 41 41 39 38 30 29
Southern Conference Wilmington Hammerheads Carolina Dynamo Greenville Lions Northern Virginia Royals	18 18 18 18	11 9 5 1	7 6 10 17	0 3 3 0	39 29 24 8	25 20 30 67	6 5 4 0	50 44 27 4
Western Conference Utah Biltzz Chico Rooks Stanislaus United Cruisers Arizona Sahuaros* Tucson Fireballs Northern Nevada Aces	18 18 18 18 18	14 11 10 5 5	3 6 7 11 13	1 1 1 2 0 1	59 43 32 25 40 24	22 25 31 39 64 55	11 7 4 4 5 3	68 52 45 25 25 20

Note: Four points for regulation or overtime win, one point for a tie, one bonus point for scoring three or more goals in a game. *One point deducted for use of ineligible player

2001 PRO SOCCER LEAGUE PLAYOFFS

Northern Conference Conference Semifinals Boston 6, Reading 0 New Jersey 4, New Hampshire 2 Conference Final Boston 2, New Jersey 0

Southern Conference Conference Semifinals Greenville 2, Carolina 1 Conference Final Greenville 3 (4), Wilmington 3 (3) (PK)

Western Conference Conference Semifinals Stanislaus 2, Arizona 1 Chico 5, Tucson 1 Conference Final Stanislaus 2, Chico 1

D3 PRO Leage Semifinals Greenville 2, Boston 1 (OT) Utah 3, Stanislaus 0

D3 PRO League Championship @ Salt Lake City, Utah Saturday, September 1, 2000 Utah 1, Greenville 0

2000 D3 PRO LEAGUE STANDING

Northern Conference New Jersey Stallions South Jersey Barons New Hampshire Phantoms Reading Rage Western Mass Pioneers Cape Cod Crusaders Delaware Wizards Rhode Island Stingrays	GP 18 18 18 18 18 18 18	W 14 12 10 9 8 7 5	L 3 6 9 8 6 12 11	T 1 0 2 0 2 5 1 2	GF 43 46 30 28 30 29 28 22	GA 21 33 20 29 28 23 46 41	BP 7 9 5 4 4 4 5 2	Pts 64 57 47 40 38 37 26 24
Southern Conference Texas Rattlers Wilmington Hammerheads Charlotte Eagles Carolina Dynamo Houston Hurricanes Roanoke Wrath Northern Virginia Royals Austin Lone Stars	18 18 18 18 18 18 18	14 13 11 9 8 6 6	4 4 4 8 9 11 12 15	0 1 3 1 1 1 0	43 47 47 38 42 24 30 18	29 19 22 31 41 45 53 45	8 7 7 5 9 4 4 2	64 60 54 42 42 29 28 11
Western Conference Chico Rooks Utah Blitzz Tucson Fireballs Stanislaus United Cruisers Riverside County Elite Arizona Sahuaros	18 18 18 18 18	12 11 11 9 7 5	6 4 5 6 10 12	0 3 2 3 1	39 34 36 29 35 46	28 20 27 28 32 53	8 7 7 2 5 7	56 54 53 41 34 28



2000 PRO SOCCER LEAGUE PLAYOFFS

Northern Conference Conference Semifinals Western Mass 3 @ So. Jersey 2 (OT) Reading 3 @ New Hampshire 2 Conference Final Reading 0 @ Western Mass 4

Southern Conference Conference Semifinals Carolina 4 @ Texas 2 Charlotte 3 @ Wilmington 1 Conference Final Carolina 1 @ Charlotte 4

Western Conference Conference Semifinals Stanislaus United 2 @ Chico 3 (OT) Tucson 0 @ Utah 1 Conference Final Utah 1 @ Chico 0 (OT)

D3 PRO Leage Semifinals New Jersey 1 @ Western Mass 0 Utah 2 @ Charlotte 4

D3 PRO League Championship Saturday, September 9, 2000 New Jersey 0 @ Charlotte 5 Utah 1, Greenville 0





1999 D3 PRO LEAGUE STANDING

Western Conference Pacific Division Chico Arizona California	GP 18 18 18	W 15 13	L 3 5	SW 0 0 2	SL 1 0	GF 53 54 54	GA 20 30 31	BP 10 10	Pts 71 62 59	Hm 8-1 5-4 6-3	Aw 7-2 8-1 7-2
Los Angeles Stanislaus	18 18	5	13 14	1 3	0	32 25	80 47	5	23 16	2-7 2-7	3-6 2-7
Southwest Division Texas	18	14	4	1	2	54	21	9	65	7-2	7-2
Austin Tulsa Houston*	18 18 18	8 7 5	10 11 13	1 0 1	1 0 2	42 34 30	37 53 58	8 6 5	39 34 22	5-4 4-5 3-6	3-6 3-6 2-7
Atlantic Conference Charlotte Wilmington Carolina Northern Virginia South Carolina Roanoke Myrtle Beach Eastern Shore	18 18 18 18 18 18 18	14 14 12 10 9 10 4 2	4 4 6 8 9 8 14 16	1 1 1 0 0 2 0 1	0 0 0 1 1 0 1	43 44 43 33 42 37 27 18	23 17 31 36 28 40 38 81	9 5 8 5 7 7 3 2	63 59 54 46 44 43 20 8	8-1 8-3 6-3 6-3 6-3 2-7 1-8	6-3 6-3 6-3 4-5 3-6 4-5 2-7 1-8
Northern Conference South Jersey Western Mass New Hampshire New Jersey Reading Cape Cod Delaware Rhode Island North Jersey	18 18 18 18 18 18 18	16 14 13 11 10 7 6 5	2 4 5 7 8 11 12 13 13	1 1 0 3 1 0 0 0	0 0 0 0 0 2 3 3	63 56 48 42 33 33 31 38 42	21 28 27 32 39 29 39 45 55	10 10 10 8 7 5 8 5	72 64 62 46 45 35 35 28 28	8-1 8-1 9-1 5-4 3-6 4-5 3-6 4-5 3-6	8-1 6-3 4-4 6-3 7-2 3-6 3-6 1-8 2-7

^{*} Received a three-point deduction for use on an inelligible player

1999 D3 PRO LEAGUE PLAYOFFS

Atlantic Conference

Conference Semifinals S. Carolina 1 @ No. Virginia 2 (SO)

Northern Virginia 0 @ Charlotte 4 Carolina 0 @ Wilmington 1 (OT)

Conference Final Wilmington 2 @ Charlotte 3

Northern Conference

Conference Semifinals Reading 0 @ Western Mass 4

New Jersey 2 @ New Hampshire 3

Conference Final New Hamp. 0 @ West. Mass 1 (OT)

Western Conference

Conference Semifinals Arizona 0 @ Chico 1 (SO)

Austin 4 @ Texas 8 Conference Final

Texas 2 @ Chico 3 (SO)

D3 Pro League Semfinals

Chico 1 @ Western Mass 4 South Jersey 3 @ Charlotte 2 (SO)

D3 Pro League National Championship

Saturday, September 11, 1999 South Jersey 1 @ Western Mass 2

1998 D3 PRO LEAGUE STANDING

1330 B3 I NO EEAO									
West Division Arizona Sahuaros Stanislaus County Cruisers Chico Rooks Los Angeles Fireballs San Fernando V Golden Eagles Reno Rattlers	GP 18 18 18 18 18	W 14 13 11 6 5 4	L 4 5 7 12 13	GF 67 51 39 21 29 23	GA 21 25 28 37 51 52	Pts 42 37 31 16 15	0 1 1 1 0	SL 0 0 2 1 1	
North Central Division Indiana Blast Chicago Stingers Rockford Raptors Cleveland Caps	18 18 18 18	15 13 10 10	3 5 8	57 37 31 31	24 16 25 25	45 39 28 28	0 0 1 1	0 1 2 0	
South Central Division Austin Lone Stars Texas Toros San Antonio Pumas Houston Hurricanes Tulsa Roughnecks Shreveport-Bossier Lions	18 18 18 18 18	13 13 7 7 7 4	5 5 11 11 11 14	46 44 26 29 33 24	20 24 38 36 44 50	39 37 21 17 16 6	0 1 0 2 1 0	1 0 0 2 0 0	
Southeast Division Miami Breakers Orlando Nighthawks Southwest Florida Manatees Pensacola Barracudas Tallahassee Tempest	18 18 18 18	17 12 8 5 2	1 6 10 13 16	67 62 34 21 12	21 23 57 57 41	51 36 24 13 6	0 0 0 1	0 0 1 1 0	
Mid-Atlantic Division South Jersey Barons New Jersey Stallions Reading Rage Central Jersey Riptide NY Capital District Alleycats	18 18 18 18	12 10 10 11 5	6 8 8 7 13	40 37 33 33 19	20 24 19 19 36	36 30 30 27 15	0 0 0 3 0	2 1 0 1 0	
Northeast Division Rhode Island Stingrays New Hampshire Phantoms Western Mass Pioneers Cape Cod Crusaders Vermont Voltage	18 18 18 18	11 12 10 7 3	7 6 8 11 15	39 36 45 23 15	33 24 34 28 54	33 32 30 21 7	0 2 0 0 1	0 0 1 0	
Atlantic Division Delaware Wizards Myrtle Beach SeaDawgs Charlotte Eagles Koanoke Wrath South Carolina Shamrocks Wilmington Hammerheads Northern Virginia Royals Eastern Shore Sharks	18 18 18 18 18 18 18	14 13 11 10 9 8 6	4 5 7 8 9 10 12 18	43 42 47 36 34 33 28 16	16 26 31 19 32 34 46 90	40 37 31 30 25 24 16 0	1 1 1 0 1 0 1	2 0 1 2 1 0 0	

1998 D3 PRO LEAGUE PLAYOFFS

Northeast Division Semifinals Rhode Island 5, Cape Cod 2 New Hampshire 2, Western Mass 1 Final

New Hampshire 3, Rhode Island 2 Mid-Atlantic Division

Semifinals Central Jersey 3, South Jersey 2 (OT) Reading 5, New Jersey 2

Final Central Jersey 3, Reading 0

Atlantic Division First Round

Roanoke 5, South Carolina 2

Charlotte 4, Wimington 0 Semifinals

Charlotte 8, Myrtle Beach 3 Delaware 3, Roanoke 1 (SO)

Southeast Division Preliminary Orlando 6, Southwest Florida 2

Final Orlando 1. Miami 0

North Central Division

Preliminary Chicago 3, Rockford 0 Final

Chicago 3, Indiana 0 South Central Division Semifinals

Austin 4, Houston 2 Texas 1, San Antonio 0 Final

Austin 1, Texas 0 West Division Semifinals

Arizona 3. Los Angeles 0 Stanislaus County 3, Chico 2 Final

Arizona 2. Stanislaus County 1

Quarterfinals

Austin 1, Arizona 0 New Hampshire 3, Central Jersey 0 Chicago 1, Delaware 0 Orlando 3, Charlotte 2 (OT)

Semifinals

Final

Chicago 2, Orlando 0 New Hampshire 3, Austin 2 (OT) Third Place Orlando 3, Austin 2

Chicago 3, New Hampshire 2 (OT)



1997 D3 PRO LEAGUE STANDING

West Division	GP	w	L	GF	GA	Pts	sw	SL
San Francisco Bay Seals	18	15	3	41	16	41	2	0
Sacramento Scorpions	18	11	7	39	36	33	0	0
Chico Rooks	18	12	6	38	29	30	3	2
San Fernando V Golden Eagles	18	11	7	30	31	29	2	0
Stanislaus County Cruisers	18	8	10	31	27	24	0	3
Arizona Sahuaros	18	7	11	39	40	19	1	1
Hawaii Tsunami	18	7	11	32	29	19	1	3
Reno Rattlers	18	6	12	28	36	18	0	0
Los Angeles Fireballs	18	3	15	22	40	9	0	2
North Central Division								
Chicago Stingers	18	13	5	32	19	37	1	0
Indiana Blast	18	8	10	28	31	22	1	1
Cleveland Caps	18	9	9	28	32	21	3	0
Rockford Raptors	18	8	10	32	33	20	2	2
South Central Division								
Albuquerque Geckos	18	15	3	40	19	41	1	0
Austin Lone Stars	18	12	6	38	28	34	1	0
Houston Hurricanes	18	9	9	35	30	27	0	2
Tulsa Roughnecks	18	9	9	36	40	27	0	0
San Antonio Pumas	18	5	13	23	45	15	0	2
Dallas Toros	18	2	16	22	53	6	0	0
South Atlantic Division								
Myrtle Beach SeaDawgs	18	15	3	40	19	43	1	0
South Carolina Shamrocks	18	13	5	37	27	35	2	0
Charlotte Eagles	18	12	6	38	21	32	2	1
Florida Strikers	18	10	8	51	34	30	0	0
Wilmington Hammerheads	18	9	9	25	26	25	1	1
Mobile Revelers	18	4	14	25	54	12	0	0
Daytona Tigers	18	3	15	22	53	9	0	0
Mid-Atlantic Division								
Reading Rage	18	14	4	46	22	40	1	0
Philadelphia Freedom	18	11	7	29	22	31	1	0
Baltimore Bays	18	8	10	30	34	24	0	2
New Jersey Stallions	18	9	9	25	26	23	2	1
Delaware Wizards	18	7	11	23	32	21	0	2
South Jersey Barons	18	5	13	22	28	13	1	3
Northeast Division								
North Jersey Imperials	18	12	6	39	21	34	1	0
Rhode Island Stingrays	18	11	7	32	25	31	1	1
New Hampshire Phantoms	18	11	7	36	27	29	2	2
Central Jersey Riptide	18	10	8	26	24	26	2	3
Vermont Wanderers	18	7	11	21	39	19	1	1
NY Capital District Alleycats	18	6	12	25	38	18	0	1
Cape Cod Crusaders	18	5	13	19	32	13	1	1

1997 D3 PRO LEAGUE PLAYOFFS

Northeast Division

Semifinals Central Jersey 1, North Jersey 0 (SO)

New Hampshire 2, Rhode Island 1 (OT)

Final

New Hampshire 2, Central Jersey 0

Mid-Atlantic Division

Semifinals New Jersey 2, Reading 1

Baltimore 2, Philadelphia 1

Baltimore 3, New Jersey 0

South Atlantic Division Semifinals

Myrtle Beach 5, Florida 1

Charlotte 3, South Carolina 2

Final

Charlotte 4, Myrtle Beach 3 (SO)

North Central Division

Preliminary

Indiana 3, Cleveland 2

Final Indiana 1, Chicago 0

iliulalia 1, Cilicago o

South Central Division Semifinals

San Antonio 4. Austin 2

Houston 4, Tulsa 1

Final Houston 2, San Antonio 0

West Division

Semifinals
San Francisco Bay 5, San Fernando Valley 0

Chico 6, Sacramento 1

Final

San Francisco Bay 2, Chico 0

Quarterfinals

San Francisco Bay 3, Houston 0 New Hampshire 1, Baltimore 0 OT

Charlotte 6, Indiana 0

Semifinals

Hampton Roads 3, South Carolina 2 (SO)

H.R. def. Carolina (1-0 (OT), 0-4, 1-0)

Final

Charlotte 4, San Francisco Bay 2

Albuquerque 2, New Hampshire 1 OT

Final

Albuquerque 4, Charlotte 1

1996 SELECT LEAGUE STANDINGS

WESTERN CONFERENCE

Pacific Division	GP	w	L	GF	GΑ	PTS
California Jaguars	18	12	6	30	21	34
Sacramento Scorpions	18	11	7	23	22	29
El Paso Patriots	18	10	8	30	24	28
New Mexico Chiles	18	9	9	24	24	27
Reno Rattlers	18	6	12	13	33	8
Central Division						
Milwaukee Rampage	18	13	5	36	19	33
Minnesota Thunder	18	10	8	31	16	30
New Orleans R'boat Gamblers	18	9	9	31	36	23
Ohio Xoggz	18	6	12	29	34	16
Chicago Stingers	18	5	13	29	41	13
EASTERN CONFERENCE						
North Atlantic Division						
Long Island Rough Riders	18	11	7	39	30	33
Richmond Kickers	18	10	8	34	24	28
Connecticut Wolves	18	11	7	37	31	25
Delaware Wizards	18	6	12	20	29	16
Cape Cod Crusaders	18	5	13	24	39	13
New Jersey Stallions	18	2	16	19	52	6
South Atlantic Division						
Carolina Dynamo	18	15	3	37	15	43
South Carolina Shamrocks	18	12	6	42	31	34
Hampton Roads Mariners	18	13	5	32	15	31
Tampa Bay Cyclones	18	10	8	40	32	28
Raleigh Flyers	18	7	11	25	26	21

1996 SELECT LEAGUE PLAYOFFS

North Atlantic Division	Semifinals
First Round	California 4, Minnesota 2
Delaware 3, Connecticut 2	Richmond 1, Long Island 0
Final Long Island 2, Delaware 0	Final California 2, Richmond 1 (SO)
South Atlantic Division	Gamornia 2, radimona 1 (GG)

Central Division First Round Minnesota 5, New Orleans 1 Minnesota def. Milwaukee (3-1, 0-2, 1-0) **Pacific Division** First Round Sacramento 2, El Paso 1 OT Final California def. Sacramento (2-0, 2-1) Select Six Charleston qualified as Pro Champion Richmond 6, Charleston 1 California 3, Charleston 1 Group A: California 1, Richmond 0 Minnesota 3, Hampton Roads 2 Group B: Long Island 1, Minnesota 0 Long Island 3, Hampton Roads 2



1996 D3 PRO LEAGUE STANDING

Western Conference	GP	w	L	GF	GA	PTS
Hawaii Tsunami	16	10	6	31	19	30
Chico Rooks	16	10	6	23	16	28
Everett BigFoot	16	10	6	27	20	24
San Fernando V Golden Eagles	16	10	6	20	22	24
Yakima Reds	16	8	8	29	20	24
Cascade Surge	16	7	9	33	23	21
California Central V Hydras	16	3	13	16	48	9
Central Conference						
Dallas/Fort Worth Toros	16	9	7	33	31	27
Rockford Raptors	16	9	7	34	28	25
Tulsa Roughnecks	16	8	8	38	34	24
Houston Hurricanes	16	5	11	28	43	15
San Antonio Pumas	16	4	12	23	49	8
Northeast Conference						
Central Jersey Riptide	16	13	3	44	24	35
North Jersey Imperials	16	11	5	42	26	33
Rhode Island Stingrays	16	10	6	36	20	30
Reading Rage	16	10	6	39	31	28
Philadelphia Freedom	16	10	6	40	25	26
New Hampshire Phantoms	16	9	7	32	40	25
Baltimore Bays	16	5	11	19	34	15
Albany Alleycats	16	4	12	33	44	12
Worcester Wildfire	16	1	15	19	57	1
South Atlantic Conference						
Charlotte Eagles	16	12	4	49	25	36
Charleston Battery	16	12	4	46	21	34
Wilmington Hammerheads	16	7	9	20	30	19
Washington Mustangs	16	6	10	25	37	18
Mobile Revelers	16	5	11	15	33	11
Chattanooga Express	16	1	15	18	55	3

1996 D3 PRO LEAGUE PLAYOFFS

Conference Playoffs

Northeast Conference Semifinals

North Jersey 3, Rhode Island 1

Central Jersey 2, Reading 1

Final

North Jersey def. Central Jersey (5-1, 1-0 (SO))

South Atlantic Conference

Semifinals

Wilmington 3, Washington 1

Charlotte 1, Mobile 0

Final
Wilmington 3, Charlotte 0

Central Conference

Semifinals
Tulsa 3, Rockford 2 (SO)

Dallas/Fort Worth 1, Houston 0 (SO)

Final

Dallas/Fort Worth def. Tulsa (3-1, 1-0)

Western Conference

Semifinals

Chico 3, San Fernando Valley 0

Everett 2, Hawaii 1 Final

Chico 2, Everett 1 (SO)

Semifinals

Sizzlin' Six Group A Charles

Charleston 2, Dallas Fort/Worth 1 Chico 2, Dallas/Fort Worth 1 (OT)

Charleston 2, Chico 1


Group B Wilmington 3, North Jersey 0 Charlotte 6, North Jersey 2

Charlotte 1, Wilmington 0

Chanotte 1, vv

Charlotte 1, Chico 0

Charleston 2, Wilmington 0 **Final** Charleston 3, Charlotte 2 (SO)







1995 D3 PRO LEAGUE STANDING

1333 D3 1 NO E						•			
Northeast Division									
Coastal Conference	GP	W 19	L	GF 69	GA 20	BNS 45	PTS	sw	SL
Long Island Rough Riders Delaware Wizards	20 20	16	1	47	22	45	157 137	1 0	0
Jersey Dragons	20	12	8	48	32	39	111	1	1
Cape Cod Crusaders	20	11	9	49	33	35	105	0	2
Rhode Island Stingrays	20	5	15	30	56	28	60	1	2
Baltimore Bays	20	4	16	29	64	28	50	1	0
Capital Conference			_						
New York Fever	20	15	5	43	22	38	124	2	0
North Jersey Imperials Pennsylvania Freedom	20 20	13 12	7 8	63 55	35 44	47 44	123 116	0 1	1
Albany Alleycats	20	9	11	48	51	41	97	Ö	1
New Hampshire Ramblers	20	10	10	42	32	35	95	1	1
Connecticut Wolves	20	8	12	35	53	29	79	0	1
Boston Storm	20	3	17	25	62	24	42	0	0
Atlantic Division	20	17	3	58	16	44	146	1	1
Charleston Battery Charlotte Eagles	20	14	6	59	35	45	126	1	0
Raleigh Flyers	20	14	6	49	32	42	126	i	1
Myrtle Beach Boyz	20	13	7	51	36	39	119	Ö	1
Hampton Roads Mariners	20	13	7	51	31	41	119	1	1
Greensboro Dynamo	20	11	9	55	33	43	111	0	0
Midwest Division East Conference									
Minnesota Thunder	20	19	1	72	15	49	163	0	0
Chicago Stingers	20	11	9	49	46	39	105	0	Ö
St. Louis Knights	20	11	9	43	42	34	96	2	ō
Cincinnati Cheetahs	20	5	15	36	50	33	67	0	2
Detroit Wheels	20	2	18	25	66	24	29	0	1
West Conference			_					_	_
Milwaukee Rampage	20	17	3	63	24	45	147	0	0
Columbus Xoggz Louisville Thoroughbreds	20 20	17 11	3 9	62 50	19 44	46 41	147 107	1	0
Lexington Bandits	20	9	11	42	52	39	89	2	0
Rockford Raptors	20	8	12	36	36	28	78	ō	1
Southeast Division									
Tampa Bay Cyclones	20	17	3	70	25	47	147	1	0
Mobile Revelers Chattanooga Railroaders	20 20	13 10	7 10	39 50	21 51	34 40	116 98	0 1	2
Ft. Lauderdale Strikers	20	8	12	36	56	32	78	1	0
Florida Stars	20	8	12	36	56	26	76	ò	1
South Central Division									
El Paso Patriots	20	15	5	67	38	51	141	0	0
D/FW Toros	20 20	13 13	7 7	62 54	40 31	44 42	126 120	0	2
New Mexico Chiles San Antonio Pumas	20	13	7	69	46	44	120	1	0
New Orleans Gamblers	20	12	8	41	33	39	113	i	2
Texas Lightning	20	7	13	37	65	33	75	Ó	0
Tulsa Roughnecks	20	6	14	32	45	31	67	1	1
Western Division									
North Conference Monterey Bay Jaguars	20	16	4	60	24	46	138	2	0
Chico Rooks	20	14	6	58	34	45	129	0	1
Reno Rattlers	20	13	7	44	23	37	115	1	1
CCV Hydra	20	9	11	42	46	34	90	0	1
San Francisco Bay Diablos	20	6	14	43	49	34	72	0	3
South Conference									
Los Angeles Salsa	20	15	5	63	34	47	137	0	0
San Diego Top Guns	20	13	7	47	32	41	115	2	0
Valley Golden Eagles Las Vegas Quicksilvers	20 20	11 3	9 17	41 22	31 55	34 22	104 40	0	2
Las vegas Quicksiivels	20	3	17	~~	55	~~	40	U	U
Northern Division									
Hawaii Tsumani	20	18	2	69	15	48	154	1	0
Oregon Surge	20	14	6	61	37	47	131	0	0
Everett Bigfoot	20	12	8	38	36	32	102	1	0
Portland Firebirds Yakima Reds	20 20	9	11 16	36 29	30 60	31 27	91 51	0	3
Takilla Reus	20	4	10	29	οU	21	51	U	U

YOFF5

	1995 D3	PRO LEAGUE PLAY			
	Atlantic Divis	ion			
SL	Semifinals				
0		Myrtle Beach 3, Charleston 0			
0 1	Raleigh 2, Cha	rlotte 0			
2	Final	3-l-i-b (4.6. 3.4. 3.0)			
2		Raleigh (1-6, 3-1, 2-0)			
0	Northwest Div				
0	Oregon 3, Eve	rett 2			
1	Final Hawaii 2, Oreg	ion 0			
1	-				
1	South Central	Division			
1	Semifinals	A-1'- 0			
1	El Paso 3, Sar	Dallas/Fort Worth 2			
0	Final	Dallas/FUIT WUITII 2			
		ef. El Paso (3-0, 2-1)			
1					
Ö	Southeast Div Semifinals	ision			
1		Ft. Lauderdale 1			
1	Chattanooga 2				
1	Final	, mobile o			
0	Tampa Bay 3,	Chattanooga 1			
	Northeast Div				
	First Round	131011			
	Jersey 1, Penr	isvlvania 0			
0	Cape Cod 4, N				
0	Semifinals	•			
0	Delaware 5, C	ape Cod 4 (SO)			
2	New York 1, Je	ersey 0			
	Final				
0	New York def.	Delaware (1-0, 2-0)			
0	Midwest Divis	ion			
1	First Round				
0	Chicago 2, St.	Louis 1			
1	Columbus 1, L	ouisville 0			
	Semifinals	01: (0.0.0.4)			
_		Chicago (2-0, 3-1)			
0	Final	. Columbus (2-1 (SO), 1-0)			
2		Milwaukee (0-2, 3-2 (OT), 1-0)			
0					
1	Western Divis First Round	ion			
•	Reno 2, Chico	1			
	Semifinals	•			
0	Monterey Bay	2. Reno 1			
2	Los Angeles 5				
0	Final	•			
0	Monterey Bay	def. L.A. (3-2, 2-1)			
2	Sizzlin' Nine				
0	Group A:	Long Island 2, Monterey Bay 1			
1	•	Monterey Bay 8, New Mexico 1			
		Long Island 4, New Mexico 1			
	Group B:	New York 1, Hawaii 0 (SO)			
0		Minnesota 2, Hawaii 0			
1		Minnesota 2, New York 1 (SO)			
1	Group C:	Tampa Bay 5, Myrtle Beach 3			
1		Milwaukee 3, Tampa Bay 2			
3	Semifinals	Myrtle Beach 4, Milwaukee 2			
		lyrtle Beach 3 (OT)			
0	Long Island 5,				
0	Final				
2	Long Island 2,	Minnesota 1			
0	-				



PDL HISTORY

2011 PDL Honors
MVP:
Scoring Champion:
Goal Scoring Champion:
Assist Leader:
GAA Champion:
Rookie of the Year:
Goalkeeper of the Year:
Defender of the Year:
Coach of the Year:
Executive of the Year:
Organization of the Year:

Milton Blanco Milton Blanco Jake Keegan Milton Blanco Stephen Paterson Jake Keegan Mitch Hildebrandt Stewart Givens Gary Parsons John Marrello

Fresno Fuego Fresno Fuego Westchester Flames Fresno Fuego Thunder Bay Chill Westchester Flames Michigan Bucks Michigan Bucks Michigan Bucks Thunder Bay Chill Fresno Fuego

2010 PDI Honors MVP-Scoring Champion: Goal Scoring Champion: Assist Leader: **GAA Champion:** Rookie of the Year: Goalkeeper of the Year: Defender of the Year: Coach of the Year: Executive of the Year: Organization of the Year:

Brent Richards Brandon Swartzendruber Brandon Swartzendruber Gustavo Oliveira-Araujo De F Jacob Gleeson Brent Richards Ryan Meara Joe Tait Jim Rilatt Rusty Bryant

Portland Thunder Bay Thunder Bay Thunder Bay Portland Portland Ironbound Baton Rouge Portland Mississippi Portland

2009 PDL Honors MVP-Scoring Champion: Goal Scoring Champion: Aaron Wheeler Assist Leader GAA Champion: U19 Player of the Year Goalkeeper of the Year: Defender of the Year: Coach of the Year:

Executive of the Year:

Organization of the Year:

Aaron Wheeler Aaron Wheeler Ion Ports Josh Pantazelos Christian Ibeanha James Maurer Christian Ibeagha Casey Mann David Markley

Reading Reading Mississippi Carv Chicago Carv Des Moines Austin Des Moines

Reading

Reading

2008 PDL Honors MVP: Scoring Champion: Goal Scoring Champion: Assist Leader GAA Champion: U19 Player of the Year: Goalkeeper of the Year: Defender of the Year: Coach of the Year: Executive of the Year: Organization of the Year:

Junior Garcia Yakima Junior Garcia Yakima Junior Garcia Yakima Fabricio Codeceira Erecno Miguel Gallardo Austin Felix Garcia Laredo Miguel Gallardo Austin Norherto Panandrea Austin Wolfgang Sunholz Austin Gali Maimon Brooklyn Ocean City

2007 PDL Honors MVP-Scoring Champion: Goal Scoring Champion: Assist Leader: **GAA Champion:** U19 Player of the Year: Goalkeeper of the Year: Defender of the Year: Coach of the Year: Executive of the Year: Organization of the Year:

Pablo Campos Fresno Pablo Campos Fresno Pablo Campos Fresno Gustavo Oliveira Thunder Bay Evan Newton Hampton Roads Evan Newton Hampton Roads Evan Newton Hampton Roads David Horst Hampton Roads Jon Hall Hampton Roads Neil Holloway Ocean City Fresno

2006 PDI Honors MVP-Scoring Champion: Goal Scoring Champions: John Cunliffe

Assist Leader: Goalkeeper of the Year: U19 Player of the Year: Defender of the Year: Coach of the Year: Executive of the Year: Organization of the Year: Freddy Mooien Augusta John Cunliffe Boulder Boulder Freddy Moojen Augusta Nate Jafta Michigan Southern California Eric Reed PJ Wilson Fort Wayne Osei Telesford Carolina Joe Brown Carolina Michigan Dan Duggan Laredo

2005 PDL Honors MVP: Scoring Champion: Goal Scoring Champions: Freddy Moojen

Goalkeeper of the Year: U19 Player of the Year: Defender of the Year: Coach of the Year: Executive of the Year: Organization of the Year: Daniel Frias FI Paso Freddy Moojen Cocoa Cocoa Cape Cod Andrew Metcalf Cristian Neagu Richmond Nathan Pena Orange County Bret Hite Spokane Kevin Taylor Michigan Methembe Ndlovu Indiana Mark Geisshauer Cascade RYU

2004 PDI Honors MVP-Scoring Champion: Goal Scoring Champion: Assist Leader: Goalkeeper of the Year: Rookie of the Year: U19 Player of the Year: Defender of the Year: Coach of the Year: Executive of the Year: Organization of the Year:

Ruben Mingo South Jersey Julio Frias-Adame FI Paso Julio Frias-Adame El Paso Mark Rowland DFW Brad Guzan Chicago Justin Moose Carolina Bret Hite Spokane John Thompson South Jersey Dan Christian South Jersey Jim Duggan Michigan Central Florida

2003 PDL Honors MVP: Scoring Champion: Goal Scoring Champion: Bo Vuckovic

Assist Leader:

Goalkeeper of the Year: Rookie of the Year: Defender of the Year: Coach of the Year: Executive of the Year: Organization of the Year: Bo Vuckovic Vermont Vermont Joseph Nawenva Cane Cod Tomas Boltnar Des Moines Joseph Kahwe Des Moines Ben Buerger Nashville John O'Hara Richmond Eric Vasquez Central Florida Jose Luis Delgadillo Fresno Kenny Farrell New Orleans Alfredo Guzman Fresno Mid Michigan

Tomas Boltnar

Bo Simic

Matt Pickens

Beau Brown

Beau Brown

Beau Brown

TJ Rolfina

Rirch Wylie

Bret Hall

Paul Gizzi

Fabio Eidelwein

Arshak Abyanli

Arshak Abvanli

Adam Throop

Ryan Trout

Nate Nelson

Jim Duggan

Joe Malachino

Boniventure Maruti

Chris Veselka

2002 PDL Honors MVP: Scoring Champion: Goal Scoring Champion: Assist Leader

Goalkeener of the Year: Rookie of the Year: Defender of the Year: Coach of the Year: Executive of the Year: Organization of the Year:

2001 PDL Honors MVP: Scoring Champion: Goal Scoring Champion: Assist Leader: GAA Champion: Goalkeeper of the Year: Rookie of the Year: Defender of the Year: Coach of the Year: Executive of the Year:

Organization of the Year:

2000 PDL Honors MVP: Scoring Champion: Goal Scoring Champion: Assist Leader: Goalkeeper of the Year: Rookie of the Year: Defender of the Year: Coach of the Year: Executive of the Year: Organization of the Year: Tomas Boltnar Des Moines Tomas Boltnar Dec Maines Tomas Boltnar Des Moines Tomas Boltnar Des Moines Vermont Chicago FR Tomas Boltnar Des Moines Denny Clanton Chicago FR Laurie Calloway Des Moines Stephanie Keenan Kalamazoo Thunder Bay

Des Moines

Lafayette Lafayette Lafayette Lafayette Lars Hirschfeld Calgary Lars Hirschfeld Calgary Sioux Falls Texas Chicago FR So California Vermont

> Sioux City San Fernando Mid Michigan San Fernando Chicago Kalamazoo Yakima Mid Michigan Mid Michigan Yakima



Sioux City

Sioux City

Sioux City

Mid Michigan

1999 PDL Honors

Scoring Champion: Goal Scoring Champion: Assist Leader: Goalkeeper of the Year: Rookie of the Year: co-Defender of the Year:

Coach of the Year: Executive of the Year: Organization of the Year: Fabio Eidelwein Fabio Eidelwein Fabio Eidelwein Paul Snape Jeremy DoBay David Morris Joe Marks

Jackson Abbotsford Spokane Mark Schulte Twin Cities Willamette V Tony Vandermeer Jeanne Weeks C. Florida Spokane

1998 PDSL Honors MVP:

Scoring Champion: Goal Scoring Champion: Assist Leader: Goalkeeper of the Year: Rookie of the Year: Defender of the Year: Coach of the Year:

Rodrigo Costa Boniventure Maruti Boniventure Maruti Paul Oyuga Josh Fouts Brian Ching Dave Adams Peter Fuller

Detroit Jackson Jackson Jackson Spokane . Spokane . Colorado Jackson

1997 PDSL Honors MVP:

Scoring Champion: Goal Scoring Champion: Assist Leader: Goalkeeper of the Year: Rookie of the Year: Defender of the Year: Coach of the Year:

Lester Felician Rodrigo Costa Rodrigo Costa Lester Felician Alan Beilke Rodrigo Costa Craig Demmin Steve Burns

Jackson Detroit Detroit Jackson Central Coast Detroit Jackson Mid Michigan

Nashville

Nashville

Nashville

Colorado Springs

Central Coast

San Francisco

Minnesota

Austin

Cocoa

Louisville

Charleston

Greensboro

Coral Springs

Orlando

Orlando

Palo Alto

Orlando

El Paso

FI Paso

Nashville

Palo Alto

Palo Alto

Orlando

San Francisco

Charleston

Cocoa

1996 Premier League Honors

Scoring Champion: Goal Scoring Champion: Assist Leader: Goalkeeper of the Year: Rookie of the Year: Coach of the Year:

Pasi Kinturi Pasi Kinturi Pasi Kinturi Steve Freeman Mike LeBerge Bryan Taylor Nuno Piteira

1995 Premier League Honors Richmond Rob Ukrop Gabe Jones Austin Goal Scoring Champion: Gabe Jones Austin Holger Schneidt Birmingham Goalkeeper of the Year: Alfredo Estrada Jackson co-Coach of the Year: Blair Reed Des Moines Doug Mello Des Moines

Eduartdo Yoldi

Manuel Lagos

Chris Veselka

Richard Sharpe

Rookie of the Year: 1994 USISL Honors

Scoring Champion:

Assist Leader:

MVP:

Scoring Champion: Goal Scoring Champion:

Assist Leader:

Goalkeeper of the Year: Coach of the Year:

Wane Lobring Kyle Krpata Tim Hankinson

1993 USISL Honors MVP: Scoring Champion: Goal Scoring Champion: Assist Leader: Goalkeeper of the Year:

Eddie Radwanski Sheldon Lee Sheldon Lee Michael Araujo Vince DaSilva Mark Dillon

Efren Rodarte

Efren Rodarte

Cory Kirkspell

Vince DaSilva

Joe Silveira

Coach of the Year: 1992 USISL Honors Sheldon Lee MVP:

Goal Scoring Champion: Assist Leader Goalkeeper of the Year: Coach of the Year:

Scoring Champion:

1991 SISL Honors MVP: Scoring Champion: Goal Scoring Champion: Assist Leader:

David Pfeil Uwe Balzis Vladdy Stanojevic Uwe Balzis

Richardson New Mexico New Mexico New Mexico Goalkeeper of the Year: Coach of the Year: 1990 SISL Honors

MVP: Scoring Champion: Goal Scoring Champion:

Goalkeeper of the Year:

Coach of the Year: 1989 SISL Honors MVP: Scoring Champion: Goal Scoring Champion:

Assist Leader:

Goalkeeper of the Year: Coach of the Year:

Assist Leader:

Jorge Valenzuela Phil Jones

Craig Lammering Mark Friederich Derek Sholeen Chris Veselka Giancarlo Ferruzi Craig Lammering Phil Jones

Don Gallegos Don Gallegos Chino Melendez Steve Hayes Craig Lammering

Michigan

Kelvin Norman

New Mexico Richardson

Colorado Lubbock Lubbock Austin Capital San Antonio Colorado Richardson

> Colorado Colorado Colorado Colorado Tulsa Colorado Colorado

2011 PDL All-Leage Team G Mitch Hildebrandt

Dillon Barna D D Wilson Rodrigues Neto Stewart Givens Daniel Scott М Daniel Barrera Jonathan Mendoza John Sosa F Milton Blanco Chandler Hoffman Jake Keegan

Ventura County Thunder Bay Michigan Kitsap Ventura County Central Florida Des Moines Fresno Orange County Westchester

2011 PDI All-Conference Teams

2011 All-Eastern Conf. Team G

Brian Holt Reading Kyle Manscuk Ottawa Brian Fekete MPS Portland Jersev D Shawn Foste D Matthew Baker Reading Jason Massie MPS Portland М Keishen Bean Rermuda М Stephen Okai Reading F Jake Keegan Westchester Long Island Dominick Sarle Hakan Ilhan Carolina 2011

All-Central Conf. Team Michigan Chicago Fire Michigan Chicago Fire Wilson Rodrigues Neto Thunder Bay Des Moines River City Michigan

Albert Edward Thomas Catalano Adam Mena Indiana Branden Stelmak Cincinnat Brandon Swartzendruber Thunder Bay

All-Southern Conf. Team G Keneil Baker

Mitch Hildebrandt

Kevin Cone Stewart Givens

Jonathan Raj

John Sosa

G

D

n

М

М

201

D

D

М

M

F

Hugo Samano Contrera D Carlos Ordaz DD Guilherme Reis Daniel Sackman Michael Ariza М Enrique Cervantes М Jonathan Mendoza Moses Aduny

Esteban Bayona Achille Campion All-Western Conf. Team

Bryan Meredith Dillon Barna Fernando DeAlba Ryan Kawulok D M Daniel Scott Daniel Barrera Nikolas Besagno Jose Cuevas Brent Richards Chandler Hoffman

Milton Blanco

Central Florida El Paso Laredo Mississippi Central Florida Mississippi El Paso Central Florida Mississippi Laredo Baton Rouge

Ventura County LA Blues 23 Portland Kitsap Ventura County Kitsap

Kitsap

Fresno Portland Orange County Fresno



2010 PDL All-Leage Team

G	Ryan Meara	Ironbound
D	Joe Tait	Baton Roug
D	Mark Lee	Kitsap
D	Matthew Hedges	Reading
D	Alexis Pradie	Ottawa
	Scott Rojo	Carolina
M	Frank Alesci	Ironbound
M	Freddie Braun	Portland
F	Kenny Uzoigwe	Michigan
F	Brent Richards	Portland
F	Moses Aduny	Mississippi

2010 All-Eastern Conf. Team			
G	Ryan Meara	Ironbound	
	Matthew Hedges	Reading	
D	Alexis Pradie	Ottawa	
D	Chris Christian	Central Jerse	
D	John Fletcher	Ocean City	
M	Scott Rojo	Carolina	
M	Frank Alesci	Ironbound	
Μ	Luke Mulhollan	Reading	
F	Charles Sapong	Reading	
F	Dominic Reinhold	NJ Rangers	
F	Will Beague	Ottawa	

2010 All-Central Conf Team

2010 All-Central Conf Tea	arm
G Oscar Moens	Dayton
D Stewart Givens	Michigan
D Sebastian Stihler	London
D Craig Brown	Kalamazoo
D Logan McDaniel	Des Moines
M Steven Beattie	Cincinnati
M Jeremy Warman	Kansas City
M Alan McGreal	London
F Kenny Uzoigwe	Michigan
F Gustavo Oliveira	Thunder Bay
F Brandon Swartzendrube	er Thunder Bay

2010 All-Western Conf. Team				
G	Jacob Gleeson	Portland		
D	Mark Lee	Kitsap		
D	Daniel Scott	Kitsap		
D	Mohammed Aziz	Abbotsford		
D	Ryan Kawulok	Portland		
Μ	Freddie Braun	Portland		
Μ	Jordie Hughes	Victoria		
Μ	Cameron Hepple	Kitsap		
F	Brent Richards	Portland		
F	Amani Walker	Orange County		
F	Jaime Chavez	Hollywood		

2010 All-Southern Cont. Team			
G Leif Craddock	West Texas		
D Joe Tait	Baton Rouge		
D Guilherme Reis	Bradenton		
D William Hunt	Mississippi		
D Ryan McDonald	Nashville		
M Lucas Paulini	Mississippi		
M Jonathan Mendoza	Central Florida		
M Carl Reynolds	New Orleans		
F Moses Aduny	Mississippi		
F Ben Callon	Baton Rouge		
F Ryan Maloney	Atlanta		

2009 PDL All-Leage Team		
G	James Maurer	Chicago
D	Christian Ibeagha	Cary
D	Bonivenger Misiko	Fort Wayne
D	Daniel Scott	Seattle
D	Chris Williams	New Orleans
M	Will Beague	Ottawa
M	Dave Hertel	Michigan
M	Armando Ochoa	Hollywood
F	Tom Oatley	Kalamazoo
F	Debola Ogunseye	Mississippi
F	Aaron Wheeler	Reading

2009 All-Central Conf. Team

-	2003 All-Celitiai Colli. Tealli			
(3	James Maurer	Chicago	
)	Anthony Dibiase	Forest City	
)	Bonivenger Misiko	Fort Wayne	
)	Wilson Neto	Thunder Bay	
)	Brian Wurst	Kansas City	
Ν	Л	Dave Hertel	Michigan	
Ν	Л	Nolan Intermoia	Thunder Bay	
Ν	Л	Brad Stisser	Colorado	
F	-	Andre Akpan	Chicago	
F	-	Teal Bunbury	Rochester	
F	-	Tom Oatley	Kalamazoo	

2009 All-Fastern Conf. Team

2009 All-Eastern Colli. Tealli			
G	Tunde Ogunbiyi	Ocean City	
D	Brien Chamney	Ottawa	
D	Christian Ibeagha	Cary	
D	Rich Martinez	Long Island	
D	Sheanon Williams	Carolina	
	Will Beague	Ottawa	
M	Adam Gazda	Reading	
M	Zach Lloyd	Carolina	
F	Cody Arnoux	Carolina	
F	Adam Arthur	West Virginia	
F	Aaron Wheeler	Reading	

20	2009 All-Southern Cont. Team			
G	Ryan Cooper	Laredo		
D	Jamie Cunningham	Austin		
D	Dwyane Demmin	Mississippi		
D	Thomas Wharf	Panama City		
D	Chris Williams	New Orleans		
M	Danny Galvan	Laredo		
M	Greg Mulamba	Laredo		
M	Gary Stopforth	New Orleans		
F	Zak Boggs	Bradenton		
	Salvador Luna	Rio Grande Valley		
F	Debola Ogunseye	Mississippi		

20	2003 All-Western Com. Team			
	Dustyn Brim	Kitsap		
D	Nick Cardenas	Ogden		
D	Mark Lee	Kitsap		
	Daniel Scott	Seattle		
	Ely Allen	Seattle		
M	Tomislav Colic	So California		
M	Michael Farfan	Los Angeles		
M	Armando Ochoa	Hollywood		
F	Rory Agu	Tacoma		
F		Los Angeles		
F	Ryan Youngblood	Portland		

2008 PDL All-League Team

G	Miguel Gallardo	Austin	
D	Darius Barnes	Cary	
D	Mike Holody	Michigan	
D	Norberto Papandrea	Austin	
M	Will Beague	Ottawa	
M	Fabricio Codeceira	Fresno	
M	Adam Gazda	Reading	
M	Nate Jafta	Michigan	
	Carlos Araujo	Central Florida	
F	Felix Garcia	Laredo	
F	Junior Garcia	Yakima	

UB All-Central Cont.	ieam
Steve Clark	Michigan
Terry Alvino	Kalamazoo
	Michigan
David Mueller	St Louis
Robert Younger	Chicago
Nate Jafta	Michigan
Michael Nanchoff	Cleveland
Joseph Salem	Des Moines
Tommy Heinemann	St Louis
Brandon Swartzendr	uber Thunder Bay
Kenny Uzoigwe	Michigan
	Steve Clark Terry Alvino Mike Holody David Mueller Robert Younger Nate Jafta Michael Nanchoff Joseph Salem Tommy Heinemann Brandon Swartzendr

20	2008 All-Eastern Cont. Team						
G	Tomer Chencinski	Newark					
D	Kalungi Henry	Fredericksburg					
D	Graham Munro	Cape Cod					
D	Joseph Ruesgen	Newark					
M	Will Beague	Ottawa					
M	Adam Gazda	Reading					
M	Michael Konicoff	Westchester					
M	Jeff Matteo	Brooklyn					
F	Jerrod Laventure	Newark					
F	James Taranto	Reading					
F	Michael Todd	Long Island					

20	2008 All-Southern Conf. Team					
G	Miguel Gallardo	Austin				
D	Darius Barnes	Cary				
	Travis Bender	Central Florida				
D	Dwyane Demmin	Mississippi				
D	Norberto Papandrea	a Austin				
M	Leandro Barros	Baton Rouge				
M	Juan Ibarra	Laredo				
M	Ryan Roushandel	Atlanta				
F	Carlos Araujo	Central Florida				
F	Zak Boggs	Bradenton				
F	Felix Garcia	Laredo				

2008 All-Western Conf. Team G Frank Logan Ventura County D Doug Carr San Francisco

D	Juan Viveros	Yakima
D	Mark Lee	Tacoma
M	Junior Burgos	San Francisco
M	Taylor Canel	San Fernando Valley
M	Fabricio Codeceira	Fresno
M	Gagandeep Dosanih	Vancouver
F	Pablo Campos	Fresno
F	Randy Edwini-Bonsu	J Vancouver
F	Junior Garcia	Yakima

2007 PDL All-League Team

G	Evan Newton	Hampton Roads
D	Dwyane Demmin	Mississippi
D	David Horst	Hampton Roads
D	Josh Howard	Kansas City
M	Sean Franklin	San Fernando V
М	Bruno Guarda	DFW
М	Nate Jafta	Michigan
M	Ciaran O'Brien	Tacoma
F	Pablo Campos	Fresno
F	Kenny Uzoigwe	Michigan
F	Andrew Wheeler	Hampton Roads

2007 All-Central Conf. Team						
G	Stephen Paterson	Thunder Bay				
D	Mike Holody	Michigan				
D	Josh Howard	Kansas City				
D	Josh White	Kansas City				
М	Tomas Boltnar	Des Moines				
М	Keith Gorzcyca	Kansas City				
М	Nate Jafta	Michigan				
М	Jake Stacy	West Michigan				
F	Tommy Heinemann	St Louis				
F	Saidi Isaac	Indiana				
F	Kenny Uzoigwe	Michigan				

2007 All-Eastern Conf. Team

G	Evan Newton	Hampton Roads
D	John Gilkerson	Hampton Roads
D	David Horst	Hampton Roads
D	Graham Munro	Cape Cod
М	Adrian Bumbut	Fredericksburg
М	Matia Damiani	Brooklyn
М	KK Lima	Hampton Roads
М	Matt Narode	Albany
F	Dwight Barnett	Cape Cod
F	Andrew Hoxie	Virginia
F	Andrew Wheeler	Hampton Roads

2007 All-Southern Conf. Team						
G Diego Restrepo	Bradenton					
D Dwyane Demmin	Mississippi					
D Jon Leathers	Atlanta					
D Anthony Santiago	Central Florida					
M Bruno Guarda	DFW					
M Juan Ibarra	Laredo					
M Ryan Roushandel	Atlanta					
M Shea Salinas	Carolina					
F Zak Boggs	Bradenton					
F Tony Judice	Baton Rouge					
F Tony Taylor	Central Florida					

2007 All-Western Conf. Team

G	Kevin Guppy	San Fernando V
D	Brad Peetoom	Abbotsford
D	Luke Sassano	San Jose
	Hugh Van Wagenen	
M	Fabricio Codeceira	Fresno
M	Sean Franklin	San Fernando V
M	Ciaran O'Brien	Tacoma
	Brock Trejo	BYU
	Pablo Campos	Fresno
	Mark Draycott	Ventura County
F	Stefan Ostergren	Cascade

2006 PDL All-League Team

G	Eric Reed	Southern California
D	Osei Telesford	Carolina
D	David Horst	Virginia Beach
D	Mike Mitchinson	Cape Cod
M	Hunter West	Bradenton
M	Nate Jafta	Michigan
M	Tomas Boltnar	Des Moines
M	Brock Trejo	BYU
F	John Cunliffe	Boulder
	Frederick Moojen	Augusta
F	Randi Patterson	Carolina



2006 All-Central Conf. Team

G D Evan Bush Chicago Deno Merrick St. Louis D Danilo Oliveira Des Moines Serghino Sandy Indiana Nate Jafta Michigan Tomas Boltnar Des Moines М Josh Tudela Kalamazoo М Sinisa Ubiparipovic Chicago

John Cunliffe Boulder Jake Stacy West Michigan F Kenny Uzoigwe Michigan

2006 All-Eastern Conf. Team

Cape Cod G Brian Levey D David Horst Virginia Beach D Mike Mitchinson Cape Cod D Graham Munro Cape Cod Matt Lacey Richmond Virginia Beach Jared Kent М Frederick Schramm Westchester Geoffrey Cameron Byron Carmichael Rhode Island Ocean City David Bulow Cape Cod Kevin Omokhua Ottawa

2006 All-Southern Conf. Team Ryan Shaughnessy Laredo Osei Telesford Carolina Anthony Santiago D Central Florida Raleigh El Paso D D Darius Barnes Hugo Samano Hunter West Bradenton М Wells Thompson Carolina John Drummond Atlanta Frederick Moojen Augusta Randi Patterson Carolina Ben Hunter Carolina

2006 All-Western Conf. Team

Eric Reed Southern California Anthony Griffiths Cascade James Giebelhaus Abbotsford Ken Ojuka RVII **Brock Treio** BYU Fresno Fabricio Codeceira М Lyle Martin Bakersfield Southern California M .IT Searles Chris Sardon Yakima Cameron Wilson Abbotsford Anthony Hamilton Orange County

2005 PDL All-Leage Team

G Nathan Pena Orange County Kevin Taylor Michigan John Thompson Ocean City n Josh Westermann Cascade Tomas Boltnar Des Moines Daniel Bustos West Michigan NA. Fabricio Codeceira Fresno М Justin Moose Carolina Daniel Frias El Paso F Freddy Moojen Cocoa Cristian Neagu F Richmond

2005 All-Central Conf. Team

G D Toledo / Chicago Eric Pogue Liam Girard Boulder Michigan D Kevin Taylor Chicago Des Moines D Jed Zayner Tomas Boltnar Daniel Bustos West Michigan Stephan David Indiana Michigan М Ryan McMahen Chicago Kvle Brown David Leung Chicago Kyle Perkins Kansas City

2005 All-Eastern Conf. Team

Ryan Carr Ocean City n David Horst Reading Kareem Smith Cape Cod Stephen Shirley Richmond John Thompson Ocean City

Tony Donatelli Ocean City М Justin Moose Carolina Bo Simic Vermont М Ruben Mingo Ocean City Cristian Neagu Richmond Dominic Oduro Richmond

2005 All-Southern Conf. Team

G Ryan Shaughnessy Laredo Daniell Robertson Central Florida John Rodrigues Nashville Brad Whitsett D Memphis Sonny Guadarrama Austin El Paso Miguel Larrosa М Dax McCarty Aiax Orlando Marcelino Uriarte Austin New Orleans Pablo Araya F Daniel Frias FI Paso Freddy Mooien Cocoa

2005 All-Western Conf. Team

Nathan Pena Orange County Jose Delgadillo Fresno n Jordan Harvey Orange County Cascade California Josh Westermann Manuel Brasil Frabricio Codeceira Fresno Dana McGregor BJ Pugmire Cascade BYU Andriy Budnyy Cascade Brett Hite Spokane Orange County Kei Kamara

2004 PDL All-League Team

G Brad Guzan Chicago Ď Kevin Taylor Michigan John Thompson South Jersey Jeremy Tolleson Cascade Mubarike Chisoni Indiana Neil Holloway South Jersey М Tom Poltl Orange County Central Florida Eric Vasquez М David Bulow Cape Cod Ruben Mingo South Jersey Julio Frias El Paso

2004 All-Central Conf. Team

Brad Guzan Chicago D Mthembe Ndlovu Indiana Erik Nelson Michigan n Kevin Taylor Michigan Lubo Bogdanov Sioux Falls Mubarike Chisoni М Jeff Rowland Indiana М Josh Simpson Boulder Dan Broxup Fort Wayne Hamid Mehreioskouei Ćhicago

Toledo

Kenny Uzoigwe 2004 All-Eastern Conf. Team

John (Stash) Graham Reading Tim Merritt Carolina G Carolina John Thompson South Jersey South Jersey D Chris Williams South Jersey Neil Holloway Justin Moosé Carolina Jose Umana Williamsburg N Gregory Victor М Albany Zico Antunes Rhode Island David Bulow Cape Cod Ruben Mingo South Jersey

2004 All-Southern Conf. Team

Central Florida Rvan McIntosh n Christian Cuevas Aiax Orlando Greg Devito Cocoa Central Florida Robert Gibbons Ian Bishop New Orleans М Robin Chan Cocoa Diego Silvy Memphis М Eric Vasquez Central Florida Lourenzo Andrade El Paso Julio Frias Orville Mullinas Central Florida

2004 All-Western Conf. Team

Southern California Fric Reid Ď Tony Lockhead Orange County D Brad Petersen BYU Jeremy Tolleson Fabricio Codeceira Cascade Fresno М John Palladino Spokane Orange County Abbotsford M Tom PoltI М Mike Riehl Andriy Budnyy Cascade

Fresno

Snokane

Thunder Bay

Thunder Bay

Nashville

Memphis

Cocoa

Chicago

Edgardo Contreras 2003 PDL All-League Team

F

F

D

n

M

М

М

Brett Hite

G John O'Hara Richmond Denny Clanton Jose Delgadillo Chicago Fresno Ross Mcl vnn Memnhis Tomas Boltnar Des Moines Greg Chevalier Albany Central Florida Eric Vasquez Bo Vuckovic Vermont Rhode Island Zico Antunes Jason Hotchkin Southern California

Doco Wesseh 2003 All-Central Conf. Team

Matt Pickens Denny Clanton Chicago D Columbus Danny Crew D M Erik Nelson Mid Michigan Des Moines Tomas Boltnai М Mid Michigan Knox Cameron М Tighe Dombrowki Ned Grabavoy Chicago M Chicago Jake Bleyenberg Kansas City Ken Uzoigwe Toledo

Doco Wesseh

2003 All-Eastern Conf. Team G D John OHara Richmond Christian Neagu Richmond Gary Sullivan Brooklyn Valdemar Texeira Rhode Island М Graham Albert Williamsburg Albany Greg Chevalier Raleigh M Clyde Simms М Bo Vuckovic Vermont F Zico Antunes Rhode Island F David Bulow Cape Cod F Joseph Ngwenya Cape Cod

2003 All-Southern Conf. Team

Danny Collins

G Daryl Sattler

Ď

F

Thomas McCallum Nashville Ross McLynn D M Memphis Stephen Murray Nashville Stephen Pate New Orleans М Marcelino Uriarte Austin Central Florida M Eric Vasquez Matt Clark Texas F Mubarike Chisoni Cocoa

2003 All-Western Conf. Team

Dayton O'Brien

Shaun Kalnasy G D Spokane Jose Luis Delgadillo Fresno Leonard Griffin Orange County Jacob Ward Southern California D Enrique Camarena Cascade Paul Johnson Spokane М Thomas Poltl Orange County Orange County M Matt Taylor Edgardo Contreras F Fresno

Jason Hotchkin Southern California Jason Kuska SpokaneM



2011 Scoring Leaders

Rank 1 2 3 4 5 6	Points 38 36 34 32 28 27 27 27	GP 16 13 16 14 16 14 15 16	Chandler Hoffman Jake Keegan Adam Mena Brandon Swartzendruber Moses Aduny	Team Fresno Orange County Westchester Indiana Thunder Bay Mississippi Long Island Laredo
9	26	16	Tyler Reinhart	Fresno
10	25	16		West Virginia
	25	16	Dominick Sarle	Long Island
12	24	14	David Palmer	Mississippi
	24	14		West Virginia
14	23	10	Fernando Monge	Orange County
	23	13	Daniel Barrera	Ventura County
	22	15	Achille Campion	Baton Rouge
17	22	11	Hakan Ilhan	Carolina
	22	13	Thomas Catalano	Michigan
	22	14		London
	22	14	Brent Richards	Portland

2011 Goal Scoring Leaders

Rank	Goals	GP	Player Name	Team
1	16	16	Jake Keegan	Westchester
2	14	14	Adam Mena	Indiana
3	13	13	Chandler Hoffman	Orange County
	13	16	Esteban Bayona	Laredo
	13	16	Brandon Swartzendruber	Thunder Bay
6	12	15	Keith Deteli	Long Island
	12	16	Milton Blanco	Fresno
	12	16	Tyler Reinhart	Fresno
9	11	14	Moses Aduny	Mississippi
	11	14	Carl Haworth	London

2011 Assist Leaders

Rank	Assists	GP	Player Name	Team
1	14	16	Milton Blando	Fresno
2	10	13	Chandler Hoffman	Orange
2	9	13	Daniel Barrera	Ventura
	9	16	Dion Peters	West V
5	8	10	Abdoulaye Coulibaly	Jersey
	8	14	Ashlev Burbeary	Victoria
	8	14	Jonathan Mendoza	Central
	8	14	David Palmer	Mississ
	8	14	Josh Sosa	Des Mo
10	7	12	Gustavo Olivera-Araujo	Thunde
	7	15	Christian Barreiro	Readin

2011 GAA Leaders												
Rank	GAAs	GP	Player Name									
1	0.503	12	Stephen Paterson									
2	0.535	14	Bryan Meredith									
3	0.555	9	Zach Torp									
4	0.580	16	Mitch Hilderbrandt									
5	0.621	12	Matt Williams									
6	0.755	16	Ryan Meara									
7	0.814	14	Gilbert Vega									
8	0.875	16	Brian Holt									
9	0.876	11	Scott Goodwin									
10	0.947	10	Miguel Rosales									

^{*}Minimum 1200 minutes played

ieam
Fresno
Orange County
Ventura Count
West Virginia
Jersey
Victoria
Central Florida
Mississippi
Des Moines
Thunder Bay
Day

Team Thunder Bay Kitsap Mississippi Michigan MPS Portland Jersey Fresno Reading Real Colorado

2011 PDL STANDINGS

CENTRAL CONFERENCE Great Lakes Division Michigan Bucks Chicago Fire Premier Forest City London Indiana Invaders Akron Summit Assault Hamilton FC Rage Toronto Lynx Cincinnatt Kings River City Rovers	GP 16 16 16 16 16 16	W 12 11 9 6 5 5 5 2 2	L 2 3 5 7 8 8 9 7 8	T 2 2 2 3 3 3 2 7 6	GF 38 28 32 25 23 15 23 16	GA 9 10 23 26 28 27 25 33 37	Pts 38 35 29 21 18 18 17 13
Heartland Division Thunder Bay Chill Des Moines Menale Real Colorado Foxes Kansas City Brass St. Louis Lions (-4) WSA Winnipeg Springfield Demize	GP 16 16 16 16 16 16 16	W 12 12 11 4 4 3 1	L 2 4 2 8 7 12 23	T 2 0 3 4 5 1 3	GF 31 41 49 28 25 15	9 20 23 36 24 44 45	Pts 38 36 36 16 13 10 6
EASTERN COMFERENCE Mid Atlantic Division Long Island Rough Riders Reading United AC Jersey Express Westchester Flames Vestchester Flames Central Jersey Spartans Bermuda Hogges Ocean City Nor'easters New Jersey Rangers Brooklyn Knights	GP 16 16 16 16 16 16 16	W 12 12 11 6 4 4 2 5	L 1 2 6 8 9 6 10 13	T 3 2 3 4 4 3 8 1 2	GF 42 41 45 25 24 17 20 15	GA 13 14 12 33 31 31 25 32 53	Pts 39 38 36 22 16 15 14 12 5
Northeast Division MPS Portland Phoenix New Hampshire Phantoms Western Mass Pioneers Ottawa Fury Vermont Voltage	GP 16 16 16 16	W 8 7 6 4 3	L 3 6 5 7 7	T 5 3 5 5 6	GF 24 25 18 22 12	GA 11 20 20 31 21	Pts 29 24 23 17 15
South Atlantic Division Carolina Dynamo Northern Virginia Royals Real Maryland Monarchs West Virginia Chaos Virginia Beach Piranhas Fredericksburg Hotspur	GP 16 16 16 16 16	W 11 10 8 7 3 2	L 4 5 6 5 10	T 1 1 2 4 3 3	GF 37 20 29 32 13	GA 14 13 20 23 32 39	Pts 34 31 26 25 12 9
SOUTHERN CONFERENCE Southeast Division Mississippi Brilla Central Florida Kraze IMG Bradenton Academics FC Jax Destroyers Nashville Metros Fort Lauderdale Schulz Academy	GP 16 16 16 16 16	W 12 11 8 3 3	L 2 3 6 9 10	T 2 2 2 4 3 3	GF 39 34 34 22 15	GA 14 23 27 37 31 30	Pts 38 35 26 13 12 9

Mid South Division
Laredo Heat
Chivas El Paso Patriots
Baton Rouge Capitals
New Orleans Jesters

RGV Grandes
WESTERN CONFERENCE Southwest Division Fresno Fuego

Ventura County Fusion
Orange County Blue Star
Southern California Seahorses
BYU Cougars
LA Blues 23
Orden County Ogden Outlaws Los Angeles Legends

Northwest Division Kitsap Pumas (-4) Victoria Highlanders Vancouver Whitecaps Residency Portland Timbers U23s Abbotsford Mariners

North Sound SeaWolves Washington Crossfire Tacoma Tide *received point deductions

2011 PDL PLAYOFF5

CENTRAL CONFERENCE First Round

Chicago Fire Premier 3, Forest City London

Semifinals

Thunder Bay Chill 1, Chicago Fire Premier Michigan Bucks 3, Des Moines Menace 2 OT

Final

Thunder Bay Chill 2, Michigan Bucks 1

EASTERN CONFERENCE

First Round

New Hampshire Phantoms 1, MPS Portland Phoenix Jersey Express 1, Reading United AC 0 Carolina Dynamo 1, Northern Virginia

Royals 0 Semifinals

Long Island Rough Riders 3, New Hampshire Phantoms 1 Jersey Express 2, Carolina Dynamo 1

16 16 16 16 16 16	10 9 8 4 4 2 1	0 5 5 8 10 10 13	6 2 3 4 2 4 2	38 45 22 15 17 18 16	10 31 24 21 37 36 40	36 29 27 16 14 10 5
GP 16 16 16 16 16 16	W 12 9 8 6 6 4 3 1	L 1 4 5 6 7 8 8 10	T 3 3 4 3 4 5 5	GF 42 29 24 34 22 20 22 21	9 16 21 25 34 39 49	Pts 35 30 27 22 21 16 14 8

Pts

0 2 5 W L Ţ

Long Island Rough Riders 3, Jersey

Final

Final

Express 2

SOUTHERN CONFERENCE

Semifinals Mississippi Brilla 3, Chivas El Paso Patriots 0 Laredo Heat 1, Central Florida Kraze 0

Laredo Heat 2 Mississinni Brilla 2 Laredo Heat won on penalties 7-6

WESTERN CONFERENCE Semifinals

Fresno Fuego 3, Victoria Highlanders 1 Kitsap Pumas 1, Ventura County Fusion 0 Final

Kitsap Pumas 1, Fresno Fuego 0 PDL SEMIFINALS Laredo Heat 4, Long Island Rough

Riders 1 Kitsap Pumas 3, Thunder Bay Chill 1 PDI CHAMPIONSHIP

Kitsap Pumas 1, Laredo Heat 0

Central Conference							
Great Lakes Division	Pts	GP	W	L	Т	GF	GA 17 12
Kalamazoo Outrage Chicago Fire Forest City London	36 35	16 16	11 10	2 1 3 5 7 9	3 5 5 3 4 2 2 3 1	32 33	17
Forest City London	29	16	8	3	5	27	16
Michigan Bucks	27	16	8 5 5	5	3	26 24 23	22
Indiana Invaders Cleveland Internationals	19 17	16 16	5	9	2	24	25 26
Fort Wayne Fever Cincinnati Kings	17 15	16	5	9	2	15 17	26 31
Cincinnati Kings	15 7	16 16	5 4 2	9 13	3	17 18	31 40
Toronto Lynx Heartland Division	′	10	2	13	1	10	40
Des Moines Menace Thunder Bay Chill	37 29	16	11	1	4	35 27	13 16
Thunder Bay Chill	29 27	16 16	8	1 3 5 4	4 5 3 6 2	27	16 19
Real Colorado Foxes St. Louis Lions	24	16	8	5	6	28 29	19 25
Rochester Thunder Kansas City Brass Springfield Demize	17	16	5	9	2	21	25 25 37
Kansas City Brass	15 7	16 16	4	9	3	28 10	37 43
Springileid Demize	,	10	2	13	'	10	43
Eastern Conference Mid Atlantic Division							
Reading Rage	41	16	13	1	2	58	17
Carolina Dvnamo	32	16	10	4	2	38	19
Cary Clarets Hampton Roads Piranhas	32 30 27	16	10 9	4	3	38 28	19 16
Hampton Roads Piranhas	27 18	16 16	8 5 3 2	5 8	2 3 3 4	23 23	21
West Virginia Chaos Fredericksburg Gunners	12	16	3	10	3	14	35
Fredericksburg Gunners Northern Virginia Royals	10	16	2	10	4	18	37 35 35
Virginia Legacy Northeast Division	9	16	1	9	6	14	36
Ottawa Fury	40	16	12	0	4	48	8
Ottawa Fury Long Island Rough Riders	38 30	16	12	2	2	32 31	10 15
Ocean City Barons Brooklyn Knights	30 24	16	9	4	2 3 2 3 5	31	15
Newark Ironhound Express	20	16 16	6	6	3	25	20
Newark Ironbound Express Rhode Island Stingrays Westchester Flames	15	16	4	8 9	3	38 23 16	41 41
Westchester Flames	14	16	3	8	5	16	36
New Hampshire Phantoms New Jersey Rangers	13 8	16 16	3 3 2	9 12	4	20 14	32 44
Southern Conference Mid South Division							
Laredo Heat	29	16	7	1	8	29	18
West Texas United Sockers Austin Aztex U23s	27 26	16 16	8 7	5 4	8 3 5 2 5	25 32	19 27
El Paso Patriots	26	16	8	6	2	27	22
Rio Grande Valley Bravos DFW Tornados	26 23	16	8 6 5	6 5 7	5	27 32 29	22 28
DFW Tornados	19	16 16	5	7 13	4	29 10	33 37
Houston Leones Southeast Division	3	10	U	13	3	10	31
Mississippi Brilla	33	16	9	1	6	30	12
Bradenton Academics	32 26 23	16	9 5 6	2 0 5 8 9 7	5 11 5 4 3 7	32 24 23	14
New Orleans Jesters Panama City Pirates	23	16 16	6	5	5	23	13 21
Baton Rouge Capitals	16	16	4	8	4	25	26
Central Florida Kraze Nashville Metros	15	16 16	4	9	3	18 16	26 31 36
Atlanta Blackhawks	16 15 13 12	16	2	10	3	16	31
	-		Ŭ		•		٠.
Western Conference Northwest Division							
Kitsan Pumas	39	16	12	1	3	40	13
Portland Timbers U23	35 33	16 16	11	3	2	43 29	20 18
Portland Timbers U23 Seattle Wolves Cascade Surge	24	16	10 7	6	3 2 3 3	29	26
Victoria Highlanders	22	16	6	6	4	37 26	25 22
Vancouver Whitecaps Residency Tacoma Tide	21 19	16	6 6 5	6 7 7	3	26 34	22 40
Abbotsford Mariners	14	16 16	4	10	2	28	36
Yakima Reds	11	16	3	11	4 3 4 2 2 0	22 12	49 51
Spokane Spiders	9	16	3	13	0	12	51
Southwest Division Hollywood United Hitmen	33	16	10	3	3	38	17
Hollywood United Hitmen Los Angeles Legends Ventura County Fusion BYU Cougars Fresco Europa	33 31	16	9	3	3 4 7 4	38 34	17 15
Ventura County Fusion	28	16	7	2	7	26	21
	28 25 22	16 16	6	6	4	26 21 30	21 22 28
Southern California Seahorses Lancaster Rattlers	20	16	4	4	8	25 33	22 38
Lancaster Rattlers	19	16	7 7 6 4 5 5	7	4	33	38
Orden Outlaws	19 13	16 16	4	3 2 5 6 4 7 11	4 4 1	20 24	25 39
Orange County Blue Star Ogden Outlaws Bakersfield Brigade	9	16	2	11	3	14	39 38

2010 PDL PLAYOFFS

Divisional Playoffs (host second, * multi-game host)

Great Lakes (July 23 & 25) Forest City 0 :: 1 Chicago Chicago 2 :: 1 Kalamazoo

Heartland (July 24 & 25) Real Colorado 1 :: 0 Thunder Bay Real Colorado 1 :: 2 Des Moines*

Mid Atlantic (July 21 & 25) Cary 3 :: 1 Carolina Cary 2 :: 1 Reading

Northeast (July 22 & 25) Ocean City 2 :: 0 Long Island Ocean City 2 :: 0T :: 1 Ottawa

Mid South (July 22 & 25) Austin 1 :: 2 West Texas West Texas 0 :: OT :: 1 Laredo

Southeast (July 24 & 25) New Orleans 0 :: 1 Bradenton Bradenton 3 :: OT :: 2 Mississippi* Northwest (July 23 & 25) Seattle 3 :: 2 Portland Seattle 0 :: OT :: 2 Kitsap

Southwest (July 23 & 25) Ventura County 2 :: 1 Los Angeles Ventura County 3 :: OT :: 1 Hollywood

Quarterfinals/Semifinals

July 31 & August 1

Cary 1 :: 0 Des Moines* Ocean City 0 :: 3 Chicago Cary 1 :: OT :: 2 Chicago

Ventura County 2 :: 1 Kitsap Laredo* 1 :: 3 Bradenton Ventura County 6 :: 1 Bradenton

PDL Championship August 8





Central Conference							
Great Lakes Division	Pts	GP	W	L	Т	GF	GA
Kalamazoo Outrage Chicago Fire Forest City London	36 35 29	16 16	11 10	2	3 5 5 3 4 2 2 3 1	32 33	17 12
Forest City London	29	16	8	3	5	27	16
Michigan Bucks	27	16	8	3 5 7 9	3	26	22
Indiana Invaders Cleveland Internationals	19 17	16 16	8 5 5	7	4	24 23	25 26
Fort Wayne Fever	17	16	5	9	2	15	26
Fort Wayne Fever Cincinnati Kings	17 15	16	5 4 2	9	3	15 17	26 31
Toronto Lynx Heartland Division	7	16	2	13	1	18	40
Des Moines Menace	37	16	11	1	4	35	13
Des Moines Menace Thunder Bay Chill	37 29	16	8	3	4 5 3 6 2	35 27	13 16
Real Colorado Foxes	27 24	16 16	8	5	3	28 29	19
St. Louis Lions Rochester Thunder	17	16	5	9	2	21	25 25
Rochester Thunder Kansas City Brass Springfield Demize	15	16	4	9	3	28	37
Springfield Demize	7	16	2	13	1	10	43
Eastern Conference Mid Atlantic Division							
Reading Rage	41	16	13	1	2	58	17
Carolina Dynamo	32	16	10		2	38	19
Carv Clarets	32 30 27	16	9	4	2 3 3 3 4	38 28	19 16
Hampton Roads Piranhas	27	16	8 5 3 2	5	3	23 23	21 37 35 35
West Virginia Chaos Fredericksburg Gunners	18 12	16 16	3	8 10	3	14	37
Fredericksburg Gunners Northern Virginia Royals	12 10	16	2	10	4	18	35
Virginia Legacy Northeast Division	9	16	1	9	6	14	36
Ottawa Fury	40	16	12	0	4	48	8
Ottawa Fury Long Island Rough Riders	38	16	12	2	2	32	10 15
Ocean City Barons Brooklyn Knights	38 30 24	16	9	4	3	32 31	15
Brooklyn Knights	20	16 16	6	6 8	3		20
Newark Ironbound Express Rhode Island Stingrays Westchester Flames	15	16	4	9	2 3 2 3 5	38 23 16	41 41 36
Westchester Flames	14	16	3	8	5	16	36
New Hampshire Phantoms New Jersey Rangers	13 8	16 16	3 3 2	9 12	4	20 14	32 44
Southern Conference Mid South Division							
Laredo Heat	29	16	7	1	8	29	18
West Texas United Sockers Austin Aztex U23s	27 26	16 16	8 7	5 4	8 3 5 2 5	25 32	19 27
El Paso Patriots	26	16	8	6	2	27	22
Rio Grande Valley Bravos DFW Tornados	26 23	16	8 6 5	5 7	5	27 32 29	28
DFW Tornados	19	16	5	7 13	4	29 10	22 28 33 37
Houston Leones Southeast Division	3	16	0	13	3	10	37
Mississippi Brilla	33	16	9	1	6	30	12
Bradenton Academics	32 26 23	16	9 5 6	2 0 5	5 11 5	32 24 23	14
New Orleans Jesters Panama City Pirates	26	16 16	6	5	5	24	13 21
Baton Rouge Capitals	16	16	4	8	4	25 18	26
Central Florida Kraze	16 15 13	16	4	8 9 7	4 3 7	18	31
Nashville Metros Atlanta Blackhawks	13 12	16 16	2	10	3	16 16	26 31 36 31
	12	10	3	10	J	10	01
Western Conference Northwest Division							
Kitsan Pumas	39	16	12	1	3	40	13
Portland Timbers U23	35	16 16	11	3	2	43 29	20
Portland Timbers U23 Seattle Wolves Cascade Surge	35 33 24	16	10 7	3 6	3 2 3 3	29	18 26
Victoria Highlanders	22	16	6	6	4	37 26 34	25
Vancouver Whitecaps Residency Tacoma Tide	21 19	16	6 6 5	6 7 7	3	26	25 22
Abbotsford Mariners	19	16 16	5	10	4	28	40 36
Yakima Reds	11	16	3	11	4 3 4 2 2 0	28 22 12	49
Spokane Spiders	9	16	3	13	0	12	51
Southwest Division	33	16	10	3	3	38	17
Hollywood United Hitmen Los Angeles Legends Ventura County Fusion BYU Cougars Fresco Europa	33 31 28 25 22	16	9	3	3 4 7 4	38 34	15
Ventura County Fusion	28	16	7	2	7	26	21
BYU Cougars	25	16 16	7	5	4	21 30	21 22 28
	20	16	4	4	8	25	22
Southern California Seahorses Lancaster Rattlers	19	16	7 7 6 4 5 5	3 2 5 6 4 7	4	25 33	22 38
Orange County Blue Star Ogden Outlaws Bakersfield Brigade	19 13	16 16	5	7 11	4	20 24	25
Bakersfield Brigade	13 9	16 16	4	11	3	14	39 38
	•		-	• • •	•		-

2009 PDL PLAYOFFS

Divisional Playoffs (host second, * multi-game host)

Great Lakes (July 23 & 25) Forest City 0 :: 1 Chicago Chicago 2 :: 1 Kalamazoo

Heartland (July 24 & 25) Real Colorado 1 :: 0 Thunder Bay Real Colorado 1 :: 2 Des Moines*

Mid Atlantic (July 21 & 25) Cary 3 :: 1 Carolina Cary 2 :: 1 Reading

Northeast (July 22 & 25) Ocean City 2 :: 0 Long Island Ocean City 2 :: 0T :: 1 Ottawa

Mid South (July 22 & 25) Austin 1 :: 2 West Texas West Texas 0 :: OT :: 1 Laredo

Southeast (July 24 & 25) New Orleans 0 :: 1 Bradenton Bradenton 3 :: OT :: 2 Mississippi* Northwest (July 23 & 25) Seattle 3 :: 2 Portland Seattle 0 :: OT :: 2 Kitsap

Southwest (July 23 & 25) Ventura County 2 :: 1 Los Angeles Ventura County 3 :: OT :: 1 Hollywood

Quarterfinals/Semifinals

July 31 & August 1

Cary 1 :: 0 Des Moines* Ocean City 0 :: 3 Chicago Cary 1 :: OT :: 2 Chicago

Ventura County 2 :: 1 Kitsap Laredo* 1 :: 3 Bradenton Ventura County 6 :: 1 Bradenton

PDL Championship August 8



2008 PDL STANDIN	VG5	i					
Central Conference							
Great Lakes Division	Pts	GP	W	Ļ	Ţ	GF	GA
Michigan Bucks Cleveland Internationals	41 33 26	16 16	13 10	1 3	3	40 41	13 19
Toronto Lynx Cincinnati Kings	26 12	16 16	8	6 10	2 3 2 3 7	28 14	21
Cincinnati Kings West Virginia Chaos	10	16	1	8	7	17	32 32
Heartland Division	40	16	13	2	1	42	17
Thunder Bay Chill Colorado Rapids U-23	40 27	16	8	5	3	34	25
Des Moines Menace St. Louis Lions	26 25	16 16	7 7 6	4	3 5 4	29 29 23	18 27
Kansas City Brass	19	16		5	1	23	30
Springfield Demize Midwest Division	0	16	0	16	0	8	48
Chicago Fire	30	16	8	2	6	26	12
Kalamazoo Outrage Indiana Invaders	30 26 22	16 16	8	6	6 2 4	26 27 20	24 21
Fort Wayne Fever	11 10	16 16	2	9	5	16 18	33 40
West Michigan Edge Eastern Conference	10	10	2	10	4	10	40
Mid Atlantic Division				_	_		
Reading Rage Fredericksburg Gunners	35 24	16 16	11 8	3 8	2	32 27	12 23
	21	16	6	8 7 8	3	22	23 23 31
Virginia Legacy Northern Virginia Royals Richmond Kickers Future	16 14	16 16	4		4 5	16 20	31 34 27
Richmond Kickers Future	12	16	2	8	5 6	20 17	27
New England Division Cape Cod Crusaders	31	16	9	3	4	33	16
Cape Cod Crusaders Ottawa Fury Vermont Voltage	31 30 25	16 16	9 9 8	3 4 7	3	33 38 28	16 22 30
New Hampshire Phantoms Rhode Island Stingrays	13	16	3	9	4	14	28
Rhode Island Stingrays Northeast Division	11	16	2	9	5	21	38
Brooklyn Knights Newark Ironbound Express	34	16	10	2	4	33	17
	34 30 28	16 16	8	2	6 4	33 33 36	17 26
Westchester Flames Ocean City Barons	23 23	16	7	7	2	30 29	30 25
Ocean City Barons New Jersey Rangers	23 8	16 16	7 6 2	2 4 7 5 12	2 5 2	29 12	25 42
Southern Conference	Ŭ		-		-		
Mid South Division	24	40	10	_	1	25	44
Austin Aztex U23s Laredo Heat	31 28	16 16	8	5 4 5	4	25 33 22	11 15 20
El Paso Patriots Mississippi Brilla	27 24	16 16	8 7 7 6	5 6	4 3 1 3 2	22 26	20
Baton Rouge Capitals DFW Tornados	22	16	7	8	1	20 17	23 23 20
DFW Tornados New Orleans Shell Shockers	21 18	16 16	6	7 8	3	17 18	20 28
Houston Leones	11	16	5 3	11	2	17	38
Southeast Division Central Florida Kraze	35	16	11	3	2	38	18
Bradenton Academics	35 34 29	16	10	2	2 4 2 1 3 2	38 37	18 13 29
Cary RailHawks U23's Atlanta Silverbacks U23's	28	16 16	9	6	1	40 38	29
Atlanta Silverbacks U23's Panama City Pirates Carolina Dynamo	24	16	9 7 7	6	3	38 35 35	29 20
Nashville Metros	9	16 16	3	3 2 5 6 6 7 13 15	0	12	31 42 62
Nashville Metros Palm Beach Pumas* (-4)	-1	16	1	15	0	9	62
Western Conference Northwest Division							
Tacoma Tide	34	16	11	4	1	46	23
Vancouver Whitecaps Residency Yakima Reds	34 34 28 24	16 16	11	4 6	1	34 31 21	14 25
BYU Cougars	24	16	9	6	1 3 2 3 5 2	21	25 20
Ogden Outlaws Abbotsford Mariners	20 18	16 16	6 5	8	3	18 26	21 32
Cascade Surge	14	16	5 3 3	8	5	17	21 32 35 43
Spokane Spiders Southwest Division	11	16	3	11	2	20	43
San Fernando Valley Quakes	30	16	8	2	6	32	25
Fresno Fuego Ventura County Fusion San Francisco Seals	29 27	16 16	8	55566588	2 3 3 4 7 3 5	38 24	27 14 17
San Francisco Seals	27	16 16	8	5	3	21	17
San Jose Frogs Los Angeles Legends Bakersfield Brigade	24 22	16	6	6	4	26 32 16	20 25 21
Bakersfield Brigade	19 18	16 16	4	5	7	16	21
Orange County Blue Star Southern California Seahorses	14	16	9 8 8 7 6 4 5 3 2	8	5	24 15	31 27
Lancaster Rattlers	10	16	2	10	4	18	39

* received point deductions for use of inelligible/illegal players

2008 PDL PLAYOFFS

Central Conference Divisional Rd - July 22-23

Toronto 1 :: 2 Cleveland Colorado 1 :: 3 Thunder Bay Kalamazoo 2 :: 0 Chicago Kalamazoo 2 :: 0 Chicago Semifinals - July 26 (Michigan) Cleveland 0 :: 2 Thunder Bay Kalamazoo 3 :: OT :: 1 Michigan Final - July 27

Kalamazoo 0 :: 4 Thunder Bay

Western Conference

Semifinals - July 26 (Fresno) Vancouver 3 :: OT :: 1 SFV Fresno 0 :: 3 Tacoma Final - July 27 Vancouver 4 :: 1 Tacoma

Eastern Conference

Semifinals - July 25 (Reading)
Newark 2 :: OT :: 4 Reading
Cape Cod (3) 0 :: PK :: 0 (5) Brooklyn Final - July 27

Brooklyn 0 :: 1 Reading

Southern Conference Semifinals - July 25 (C Florida) Laredo 2 :: 1 Central Florida Bradenton 1 :: 2 Austin

Final - July 26 Laredo 3 :: 1 Austin

PDL Semifinals

August 2 (Thunder Bay) Vancouver 1 :: 2 Thunder Bay August 2 (Laredo) Reading 0 :: 2 Laredo

PDL Championship

August 9 (Laredo)

Thunder Bay (4) 1 :: PK :: 1 (1) Laredo



EGG7 I DE STANDI		•					
Central Conference Great Lakes Division Michigan Bucks Chicago Fire Premier West Michigan Edge Toronto Lynx Indiana Invaders Cleveland Internationals Fort Wayne Fever Heartland Division	Pts 36 28 23 22 17 16 13	GP 16 16 16 16 16 16	W 11 8 6 6 5 4	L 2 4 5 6 9 10	T 3 4 5 4 2 1 1	GF 48 23 21 25 19 22 21	GA 15 17 24 21 31 35 38
Thunder Bay Chill St. Louis Lions Kansas City Brass Des Moines Menace Colorado Rapids U-23 Springfield Demize (-1) Sioux Falls SpitFire	33 30 29 25 25 12 11	16 16 16 16 16 16	10 10 8 8 7 4 3	3 6 3 7 5 11	3 0 5 1 4 1 2	35 39 26 41 37 16 15	17 24 28 24 22 44 41
Eastern Conference Mid Atlantic Division Hampton Roads Piranhas Ocean City Barons Virginia Legacy Reading Rage Fredericksburg Gunners Richmond Kickers Future Delaware Dynasty Northern Virginia Royals West Virginia Chaos (-1) Northeast Division	Pts 44 31 29 25 23 19 11 11 10	GP 16 16 16 16 16 16 16	W 14 9 7 7 5 3 3	L 0 3 5 7 7 11 11	T 2 4 2 4 2 2 2 2	GF 42 33 28 30 31 23 20 15 20	GA 6 20 20 29 22 25 35 48 37
Cape Cod Crusaders Brooklyn Knights Westchester Flames Long Island Rough Riders Albany Admirals Vermont Voltage Ottawa Fury Rhode Island Stingrays	33 30 26 24 23 15 14	16 16 16 16 16 16	9 7 7 7 4 3 4	1 4 4 6 7 9 8 11	6 3 5 3 2 3 5 1	35 31 34 26 20 20 17 19	15 24 17 22 27 43 21 33
Southern Conference Mid South Division Laredo Heat El Paso Patriots DFW Tornados Mississipi Brila New Orleans Shell Shockers Baton Rouge Capitals Austin Lightning South Atlantic Division	Pts 34 26 24 23 20 19	GP 16 16 16 16 16 16	W 10 8 7 6 5 5 3	L 2 6 6 5 6 7 12	T 4 2 3 5 5 4 1	GF 29 19 22 30 28 20 13	GA 12 17 24 21 22 32 31
Southeast Division Carolina Dynamo Central Florida Kraze Atlanta Silverbacks U23's Bradenton Academics Cary RailHawks U23's Palm Beach Pumas (-2) Nashville Metros Cocoa Expos Western Conference	35 34 34 28 24 11 9 2	16 16 16 16 15 16	11 11 10 8 7 4 2 0	3 4 2 4 6 10 11 13	2 1 4 4 3 1 3 2	41 47 32 39 22 20 12	14 21 14 19 17 36 32 63
Northwest Division BYU Cougars Tacoma Tide Abbotsford Rangers Ogden Outlaws Spokane Spiders Yakima Reds Cascade Surge Southwest Division	Pts 41 32 22 21 18 12 11	GP 16 16 16 16 16 16	W 13 10 6 6 6 3 3	L 1 4 6 7 10 10	T 2 2 4 3 0 3 2	GF 37 36 38 23 25 21 17	GA 14 23 23 22 49 35 38
Fresno Fuego San Fernando Valley Quakes San Jose Frogs Ventura County Fusion Los Angeles Storm San Francisco Seals Southern California Seahorses Bakersfield Brigade Orange County Blue Star Lancaster Rattlers	32 32 31 30 23 20 20 18 13 7	16 16 16 16 16 16 16 16	10 9 10 9 6 6 5 6 3 2	4 5 4 5 8 6 10 9 13	2 5 1 3 5 2 5 0 4 1	41 33 24 27 23 18 26 22 18 23	28 16 16 19 25 23 24 29 27 48

2007 PDL PLAYOFF5

Central Conference

Semifinals - July 27 (Michigan) Chicago 3 :: 1 Thunder Bay St Louis 1 :: 4 Michigan Final - July 28 Chicago 0 :: 3 Michigan

Western Conference

Semifinals - July 27 (Fresno) San Fernando Valley 0 :: 2 BYU Tacoma 1 :: OT :: 4 Fresno Final - July 28

Fresno 3 :: 0 BYU

Eastern Conference

Eastern Conterence
Semifinals - July 27 (Ocean City)
Brooklyn (6) 1 :: PK :: 1 (5) Hampton Roads
Ocean City 0 :: 5 Cape Cod
Final - July 28
Brooklyn 1 :: 0 Cape Cod

Southern Conference Semifinals - July 27 (Laredo)

El Paso 0 :: 1 Carolina Central Florida 0 :: 3 Laredo Final - July 28 Laredo 2 :: 1 Carolina

PDL Semifinals

August 6

Brooklyn (4) 1 :: PK :: 1 (5) Michigan

Fresno 0 :: 1 Laredo

PDL Championship

August 11

Michigan (3) 0 :: PK :: 0 (4) Laredo



Control Confessor							
Central Conference Great Lakes Division	Pts	GP	w	L	т	GF	GA
Chicago Fire Premier	42	16	14	2	0	41	15
Michigan Bucks Indiana Invaders	30 28	16 16	9	4	3	38 31	21 26
Kalamazoo Kingdom	22	16	6	6	4	23	26
West Michigan Edge	21	16	6	7	3	23	29
Fort Wayne Fever Cleveland Internationals	8 6	16 16	1	10 12	5	18 14	33 45
Heartland Division							
Boulder Rapids Reserve	42 32	16	14 10	2	0	42 41	14 25
Des Moines Menace Kansas City Brass	28	16 16		4	4	23	25 17
St. Louis Lions	27	16	8	3	6	25	18
Sioux Falls SpitFire	15 12	16 16	4	9	3	21 20	30
Colorado Springs Blizzard Thunder Bay Chill	9	16	3	11	3	21	36 36
Eastern Conference							
Mid Atlantic Division	Pts	GP	W	Ļ	Ţ	GF	GA
Virginia Beach Submariners	31 28	16 16	10 8	5 4	1 4	36 31	19 20
Virginia Legacy West Virginia Chaos Northern Virginia Royals	21	16	6	7	3	26	33
rioraliciti virginia rioyalo	18	16	6	10	0	21	41
Richmond Kickers Future New England Division	15	16	4	9	3	23	31
Cape Cod Crusaders	44	16	14	0	2	39	10
Ottawa Fury	24 20	16	7	6	3	25	24 29
Rhode Island Stingrays Albany Admirals	15	16 16	6	8	3	33 12	29
Vermont Voltage	13	16	3	9	4	16	36
Northeast Division	31	16	10	5	1	37	27
Westchester Flames Ocean City Barons	24	16	6	4	6	31	20
Reading Rage	20	16	6	8	2	31 21	32 36
Delaware Dynasty Brooklyn Knights	17 14	16 16	5	9 10	2	26 21	36 29
Southern Conference	1-4	10	7	10	-	21	25
Mid South Division	Pts	GP	w	L	т	GF	GA
Mid South Division Laredo Heat	42	16	14	2	0	38	19
Mid South Division Laredo Heat DFW Tornados	42 25	16 16	14 8	2 7	0	38 25	19 21
Mid South Division Laredo Heat DFW Tornados El Paso Patriots New Orleans Shell Shockers	42 25 23 13	16 16 16 16	14 8 7 4	2 7 7 11	0 1 2 1	38 25 28 22	19 21 18 33
Mid South Division Laredo Heat DFW Tornados El Paso Patriots New Orleans Shell Shockers Austin Lightning	42 25 23	16 16 16	14 8 7	2 7 7	0 1 2	38 25 28	19 21 18
Mid South Division Laredo Heat DFW Tornados El Paso Patriots New Orleans Shell Shockers Austin Lightning South Atlantic Division	42 25 23 13	16 16 16 16	14 8 7 4	2 7 7 11 11	0 1 2 1 2	38 25 28 22 19	19 21 18 33 45
Mid South Division Laredo Heat DFW Tornados El Paso Patriots New Orleans Shell Shockers Austin Lightning South Atlantic Division Carolina Dynamo Augusta Fireball	42 25 23 13 11 44 31	16 16 16 16 16	14 8 7 4 3 14 9	2 7 7 11 11 0 3	0 1 2 1 2 2 4	38 25 28 22 19 41 31	19 21 18 33 45 12 18
Mid South Division Laredo Heat DFW Tornados El Paso Patriots New Orleans Shell Shockers Austin Lightning South Atlantic Division Carolina Dynamo Augusta Fireball Atlanta Silverbacks U23's	42 25 23 13 11 44 31	16 16 16 16 16 16 16	14 8 7 4 3 14 9 6	2 7 7 11 11 0 3 6	0 1 2 1 2 2 4 4	38 25 28 22 19 41 31	19 21 18 33 45 12 18
Mid South Division Laredo Heat DFW Tornados El Paso Patriois New Orleans Shell Shockers Austin Lightning South Atlantic Division Carolina Dynamo Augusta Fireball Atlanta Silverbacks U23's Raleigh Elite Nashville Metros	42 25 23 13 11	16 16 16 16 16	14 8 7 4 3 14 9	2 7 7 11 11 0 3	0 1 2 1 2 2 4	38 25 28 22 19	19 21 18 33 45
Mid South Division Laredo Heat DFW Tornados El Paso Patriois New Orleans Shell Shockers Austin Lighthing South Adantic Division Carolina Dynamo Augusta Fireball Atlantia Silverbacks U23's Raleigh Elite Nashville Metros Southeast Division	42 25 23 13 11 44 31 22 17 14	16 16 16 16 16 16 16 16 16	14 8 7 4 3 14 9 6 4 3	2 7 7 11 11 0 3 6 7 8	0 1 2 1 2 4 4 5 5	38 25 28 22 19 41 31 27 29 24	19 21 18 33 45 12 18 27 32 35
Mid South Division Laredo Heat DFW Tornados El Paso Patriois New Orleans Shell Shockers Austin Lightning South Atlantic Division Carolina Dynamo Augusta Fireball Atlanta Silverbacks U23's Raleigh Elite Nashville Metros Southeast Division Bradenton Academics	42 25 23 13 11 44 31 22 17 14	16 16 16 16 16 16 16 16 16	14 8 7 4 3 14 9 6 4 3	2 7 7 11 11 0 3 6 7 8	0 1 2 1 2 4 4 5 5	38 25 28 22 19 41 31 27 29 24	19 21 18 33 45 12 18 27 32 35 28
Mid South Division Laredo Heat DFW Tornados El Paso Patriois New Orleans Shell Shockers Austin Lightning South Atlantic Division Carolina Dynamo Augusta Fireball Atlanta Silverbacks U23's Raleigh Elite Nashville Metros Southeast Division Bradenton Academics Central Florida Kraze Palm Beach Pumas	42 25 23 13 11 44 31 22 17 14 34 23 20	16 16 16 16 16 16 16 16 16 16	14 8 7 4 3 14 9 6 4 3 11 7 6	2 7 7 11 11 0 3 6 7 8 4 7 8	0 1 2 1 2 2 4 4 5 5 1 2 2	38 25 28 22 19 41 31 27 29 24 44 24 26	19 21 18 33 45 12 18 27 32 35 28 28
Mid South Division Laredo Heat DFW Tornados El Paso Patriots New Orleans Shell Shockers Austin Lightning South Atlantic Division Carolina Dynamo Augusta Eireball Atlanta Silverbacks U23's Raleigh Elite Nashville Metros Southeast Division Bradenton Academics Central Florida Kraze Palm Beach Pumas Cocco Expos	42 25 23 13 11 44 31 22 17 14 34 23 20 20	16 16 16 16 16 16 16 16 16 16 16 16	14 8 7 4 3 14 9 6 4 3 11 7 6	2771111 03678 4786	0 1 2 1 2 2 4 4 5 5 1 2 2	38 25 28 22 19 41 31 27 29 24 44 24 26	19 21 18 33 45 12 18 27 32 35 28 28 37 35
Mid South Division Laredo Heat DFW Tornados El Paso Patriots New Orleans Shell Shockers Austin Lightning South Atlantic Division Carolina Dynamo Augusta Fireball Atlanta Silverbacks U23's Raleigh Elite Nashville Metros Southeast Division Bradenton Academics Central Florida Kraze Pallm Beach Pumas Cocoa Expos Ajax Orlando Prospects	42 25 23 13 11 44 31 22 17 14 34 23 20	16 16 16 16 16 16 16 16 16 16	14 8 7 4 3 14 9 6 4 3 11 7	2 7 7 11 11 0 3 6 7 8 4 7 8	0 1 2 1 2 4 4 5 5	38 25 28 22 19 41 31 27 29 24 44 24	19 21 18 33 45 12 18 27 32 35 28 28
Mid South Division Laredo Heat DFW Tornados El Paso Patriots New Orleans Shell Shockers Austin Lightning South Atlantic Division Carolina Dynamo Augusta Fireball Atlanta Silverbacks U23's Raleigh Elite Nashville Metros Southeast Division Bradenton Academics Central Florida Kraze Palm Beach Pumas Cocoa Expos Ajax Orlando Prospects Western Conference	42 25 23 13 11 44 31 22 17 14 34 23 20 20 8	16 16 16 16 16 16 16 16 16 16 16 16	14 8 7 4 3 14 9 6 4 3 11 7 6	2771111 03678 4786	0 1 2 1 2 2 4 4 5 5 1 2 2	38 25 28 22 19 41 31 27 29 24 44 24 26	19 21 18 33 45 12 18 27 32 35 28 28 37 35 38
Mid South Division Laredo Heat DFW Tornados El Paso Patriots New Orleans Shell Shockers Austin Lightning South Atlantic Division Carolina Dynamo Augusta Fireball Atlanta Silverbacks U23's Raleigh Elite Nashville Metros Southeast Division Bradenton Academics Central Florida Kraze Palm Beach Pumas Cocca Expos Ajax Orlando Prospects Western Conference Northwest Division Rothors Orlando Prospects Western Conference Northwest Division Abbotsford Rangers	42 25 23 13 11 44 31 22 17 14 34 23 20 8 Pts 30	16 16 16 16 16 16 16 16 16 16 16 16 16 1	14 8 7 4 3 14 9 6 4 3 11 7 6 5 2 W 9	2771111 03678 478612 L4	0 1 2 1 2 2 4 4 5 5 1 2 2 5 2 T 3	38 25 28 22 19 41 31 27 29 24 44 26 39 22 GF	19 21 18 33 45 12 18 27 32 35 28 28 37 35 38 GA
Mid South Division Laredo Heat DFW Tornados El Paso Patriots New Orleans Shell Shockers Austin Lightning South Atlantic Division Carolina Dynamo Augusta Fireball Atlanta Silverbacks U23's Raleigh Elite Nashville Metros Southeast Division Bradenton Academics Central Florida Kraze Palm Beach Pumas Cocoa Expos Ajax Orlando Prospects Western Conference Northwest Division Abbotsford Rangers BYU Cougars	42 25 23 13 11 44 31 22 17 14 34 23 20 20 8 Pts 30 28	16 16 16 16 16 16 16 16 16 16 16 16 16 1	14 8 7 4 3 14 9 6 4 3 11 7 6 5 2 W 9	2771111 03678 478612 L4	0 1 2 1 2 2 4 4 5 5 5 1 2 2 5 2 T 3 1	38 25 28 22 19 41 31 27 29 24 44 26 39 22 GF 31 22	19 21 18 33 45 12 18 27 32 35 28 37 35 38 GA
Mid South Division Laredo Heat DFW Tornados El Paso Patriots New Orleans Shell Shockers Austin Lightning South Atlantic Division Carolina Dynamo Augusta Fireball Atlanta Silverbacks U23's Raleigh Elite Nashville Metros Southeast Division Bradenton Academics Central Florida Kraze Palm Beach Pumas Cocoa Expos Ajax Orlando Prospects Western Conference Northwest Division Robbotsford Rangers BYU Cougars BYU Cougars Pyklim Reds	42 25 23 13 11 44 31 22 17 14 34 23 20 8 Pts 30 28 23	16 16 16 16 16 16 16 16 16 16 16 16 16 1	14 8 7 4 3 14 9 6 4 3 11 7 6 5 2 W 9 9 7	2 7 7 11 11 0 3 6 7 8 4 7 8 6 12 L 4 6 7	0 1 2 1 2 2 4 4 5 5 1 2 2 5 2 T 3 1 2	38 25 28 22 19 41 31 27 29 24 44 26 39 22 GF 31 22 28	19 21 18 33 45 12 18 27 32 35 28 28 37 35 38 GA 17 15 24
Mid South Division Laredo Heat DFW Tornados El Paso Patriots New Orleans Shell Shockers Austin Lightning South Atlantic Division Carolina Dynamo Augusta Fireball Atlanta Silverbacks U23's Raleigh Elite Nashville Metros Southeast Division Bradenton Academics Central Florida Kraze Palm Beach Pumas Cocoa Expos Ajax Orlando Prospects Western Conference Northwest Division Robbotsford Rangers BYU Cougars Yakima Reds Ogden Outlaws Tacoma FC	42 25 23 13 11 44 31 22 17 14 34 23 20 20 8 Pts 30 28 23 17 16	16 16 16 16 16 16 16 16 16 16 16 16 16 1	14 8 7 4 3 14 9 6 6 4 3 11 7 6 5 2 W 9 9 7 5 4	2771111 03678 478612 L 46798	0 1 2 1 2 2 4 4 5 5 1 2 2 5 2 T 3 1 2 2 4	38 25 28 22 19 41 31 27 29 24 42 42 26 39 22 8 GF 31 22 22 28 21 21 21 21 21 21 21 21 21 21 21 21 21	19 21 18 33 45 12 18 27 32 35 28 37 35 38 GA 17 15 24 25 26
Mid South Division Laredo Heat DFW Tornados El Paso Patriots New Orleans Shell Shockers Austin Lightning South Atlantic Division Carolina Dynamo Augusta Fireball Atlanta Silverbacks U23's Raleigh Elite Nashville Metros Southeast Division Bradenton Academics Central Florida Kraze Palm Beach Pumas Cocoa Expos Ajax Orlando Prospects Western Conference Northwest Division Abbotsford Rangers BYU Cougars Yakima Reds Ogden Outlaws Tacoma FC Cascade Surge	42 25 23 13 11 44 31 22 17 14 34 23 20 8 Pts 30 28 23 17	16 16 16 16 16 16 16 16 16 16 16 16 16 1	14 8 7 4 3 14 9 6 4 3 11 7 6 5 2 W 9 9 7 5	2771111 03678 478612 L 4679	0 1 2 1 2 2 4 4 5 5 1 2 2 5 2 T 3 1 2 2	38 25 28 22 19 41 31 27 29 24 44 24 26 39 22 GF 31 228 21	19 21 18 33 45 12 18 27 32 35 28 28 37 35 38 GA 17 15 24 25
Mid South Division Laredo Heat DFW Tornados El Paso Patriots New Orleans Shell Shockers Austin Lightning South Atlantic Division Carolina Dynamo Augusta Fireball Atlanta Silverbacks U23's Raleigh Elite Nashville Metros Southeast Division Bradenton Academics Central Florida Kraze Palm Beach Pumas Cocoa Expos Ajax Orlando Prospects Western Conference Northwest Division Abbotsford Rangers BYU Cougars Yakima Reds Ogden Outlaws Tacoma FC Cascade Surge Southwest Division Southers California Seahorses	42 255 23 31 31 11 44 4 31 22 177 14 32 30 20 8 Pts 30 28 33 17 16 11	16 16 16 16 16 16 16 16 16 16 16 16 16 1	14 8 7 4 3 14 9 6 4 3 11 7 6 5 2 W 9 9 7 5 4 3 13	277111 03678 478612 L 4679811 3	01212 24455 12252 T 312242 0	38 25 28 22 19 41 31 27 29 24 44 24 26 39 22 GF 31 22 28 21 21 41	19 21 18 33 45 12 18 27 32 35 28 37 35 38 GA 49 9
Mid South Division Laredo Heat DFW Tornados El Paso Patriots New Orleans Shell Shockers Austin Lightning South Atlantic Division Carolina Dynamo Augusta Fireball Atlanta Silverbacks U23's Raleigh Elite Nashville Metros Southeast Division Bradenton Academics Central Florida Kraze Palm Beach Pumas Cocoa Expos Ajax Orlando Prospects Western Conference Northwest Division Abbotsford Rangers BYU Cougars Yakima Reds Ogden Outlaws Tacoma FC Cascade Surge Southwest Division Southers California Seahorses	42 25 23 13 11 44 31 22 17 14 34 23 20 20 8 Pts 30 28 23 17 16 11 39 32	16161616161616161616161616161616161616	14 8 7 4 3 14 9 6 4 3 11 7 6 5 2 W 9 9 7 5 4 3 13 10	2777111 03678 478612 L 4679811 34	01212 24455 12252 T 312242 02	38 25 28 22 19 41 31 27 29 24 44 26 39 22 GF 31 22 28 21 21 21 41 41 41 41 41 41 41 41 41 41 41 41 41	19 21 18 33 45 12 18 27 32 35 28 28 37 35 38 GA 41 25 44 9 23
Mid South Division Laredo Heat DFW Tornados El Paso Patriots New Orleans Shell Shockers Austin Lightning South Atlantic Division Carolina Dynamo Augusta Fireball Atlanta Silverbacks U23's Raleigh Elite Nashville Metros Southeast Division Bradenton Academics Central Florida Kraze Palm Beach Pumas Cocoa Expos Ajax Orlando Prospects Western Conference Northwest Division Abbotsford Rangers BYU Cougars Yakima Reds Ogden Outlaws Tacoma FC Cascade Surge Southwest Division Southern California Seahorses Orange County Blue Star San Fernando Valley Quakes	42 25 23 13 11 44 31 22 17 14 34 23 20 20 8 Pts 30 28 23 17 16 11 39 32	16161616161616161616161616161616161616	148743 149643 117652 W 9997543 13010	2777111 03678 478612 L 4679811 34	01212 24455 12252 T 312242 021	38 25 28 22 19 41 31 27 29 24 44 26 39 22 GF 31 22 28 21 21 21 41 41 41 41 41 41 41 41 41 41 41 41 41	19 21 18 33 45 12 18 27 32 35 28 28 37 37 35 28 44 27 26 44 9 23 28 28 28 28 28 28 28 28 28 28 28 28 28
Mid South Division Laredo Heat DFW Tornados El Paso Patriots New Orleans Shell Shockers Austin Lightning South Atlantic Division Carolina Dynamo Augusta Fireball Atlanta Silverbacks U23's Raleigh Elite Nashville Metros Southeast Division Bradenton Academics Central Florida Kraze Palm Beach Pumas Cocoa Expos Ajax Orlando Prospects Western Conference Northwest Division Abbotsford Rangers BYU Cougars Yakima Reds Ogden Outlaws Tacoma FC Cascade Surge Southwest Division Southern California Seahorses Orange County Blue Star San Fernando Valley Quakes San Francisco Seals Fresno Fuego	42 25 31 31 11 44 31 22 27 17 14 34 23 20 20 8 Pts 30 23 31 31 31 31 31 31 31 31 31 31 31 31 31	16161616161616161616161616161616161616	14 8 7 4 3 14 9 6 4 3 11 7 6 5 2 W 9 9 7 5 4 3 13 10 10 7 7	2777111 03678 478612 L 4679811 34557	01212 24455 12252 T 312242 02142	38 25 28 22 19 41 311 27 29 24 42 26 39 22 GFF 31 22 28 21 11 4 34 2 35 32 46	19 21 18 33 45 12 18 27 32 35 28 28 37 35 38 GA 42 25 644 923 28 22 23 23 23 23 24 24 25 26 26 27 28 28 28 28 28 28 28 28 28 28 28 28 28
Mid South Division Laredo Heat DFW Tornados El Paso Patriots New Orleans Shell Shockers Austin Lighthing South Atlantic Division Carolina Dynamo Augusta Fireball Atlanta Silverbacks U23's Raleigh Eilte Nashville Metros Southeast Division Gradenton Academics Palm Beach Pumas Cocoa Expos Ajax Orlando Prospects Western Conference Northwest Division Abbotisford Rangers Byaking Southeast Division Abbotisford Rangers Byaking Southwest Division Southern California Sealorses Ogaden Outtaws Tacoma FC Cascade Surge Southwest Division Southern California Sealorses Orange County Blue Star San Francisco Seals Fresno Fuego Bakersfield Brigade	42 255 23 13 11 444 311 222 17 14 323 200 8 Pts 30 28 23 17 166 11 39 32 25 23 32 22	16161616161616161616161616161616161616	148743 149643 117652 W 997543 13010777	2777111 03678 478612 L 4679811 34557	01212 24455 12252 T 312242 021421	38 25 28 22 19 41 311 27 29 24 42 26 39 22 GFF 31 22 28 21 11 4 34 2 35 32 46	19 21 18 33 45 12 18 27 32 35 28 28 28 37 15 24 44 9 23 28 22 24 25 26 44 9 23 24 24 25 26 26 26 26 27 27 28 28 28 28 28 28 28 28 28 28 28 28 28
Mid South Division Laredo Heat DFW Tornados El Paso Patriots New Orleans Shell Shockers Austin Lightning South Atlantic Division Carolina Dynamo Augusta Fireball Atlanta Silverbacks U23's Raleigh Elite Nashville Metros Southeast Division Bradenton Academics Central Florida Kraze Palm Beach Pumas Cocoa Expos Ajax Orlando Prospects Western Conference Northwest Division Abbotsford Rangers BYU Cougars Yakima Reds Ogden Outlaws Tacoma FC Cascade Surge Southwest Division Southern California Seahorses Orange County Blue Star San Fernando Valley Quakes San Francisco Seals Fresno Fuego Bakersfield Brigade Los Angeles Storm	42 25 31 31 11 44 31 22 17 7 14 32 30 20 8 Pts 30 32 31 17 16 11 39 32 31 25 23 22 22	16161616161616161616161616161616161616	148743 149643 117652 W 997543 130107776	2777111 03678 478612 L 4679811 3455786	01212 24455 12252 T 312242 0214214	38 25 28 22 19 41 31 27 29 24 42 42 26 39 22 8 6 7 31 31 31 31 32 32 43 43 43 43 43 43 43 43 43 43 43 43 43	19 21 18 33 45 12 12 27 32 35 28 28 37 35 38 49 24 25 24 24 25 26 24 24 29 21 21 21 21 21 21 21 21 21 21 21 21 21
Mid South Division Laredo Heat DFW Tornados El Paso Patriots New Orleans Shell Shockers Austin Lighthing South Atlantic Division Carolina Dynamo Augusta Fireball Atlanta Silverbacks U23's Raleigh Eilte Nashville Metros Southeast Division Gradenton Academics Palm Beach Pumas Cocoa Expos Ajax Orlando Prospects Western Conference Northwest Division Abbotisford Rangers Byaking Southeast Division Abbotisford Rangers Byaking Southwest Division Southern California Sealorses Ogaden Outtaws Tacoma FC Cascade Surge Southwest Division Southern California Sealorses Orange County Blue Star San Francisco Seals Fresno Fuego Bakersfield Brigade	42 255 23 13 11 444 311 222 17 14 323 200 8 Pts 30 28 23 17 166 11 39 32 25 23 32 22	16161616161616161616161616161616161616	148743 149643 117652 W 997543 13010777	2777111 03678 478612 L 4679811 34557	01212 24455 12252 T 312242 021421	38 25 28 22 19 41 311 27 29 24 42 26 39 22 GFF 31 22 28 21 11 4 34 2 35 32 46	19 21 18 33 45 12 18 27 32 35 28 28 28 37 15 24 44 9 23 28 22 24 25 26 44 9 23 24 24 25 26 26 26 26 27 27 28 28 28 28 28 28 28 28 28 28 28 28 28

2006 PDL PLAYOFFS

Central Conference

Semifinals - July 28 (Des Moines) Michigan 4 :: 0 Boulder

Chicago (5) 3 :: PK :: 3 (3) Des Moines

Final - July 29 Michigan 4 :: 1 Chicago

Western Conference

Semifinals - July 28 (BYU) Abbotsford 2 :: 3 Orange County

So. California 1 :: 2 BYU

Final - July 29

BYU (2) 2 :: PK :: 2 (4) Orange County

Eastern Conference

Semifinals - July 28 (Virginia Beach) Williamsburg 0 :: 3 Cape Cod Westchester 3 :: 1 Virginia Beach

Final - July 29

Westchester 2 :: 1 Cape Cod

Southern Conference

Semifinals - July 28 (Carolina) Augusta 2 :: 3 Laredo

Bradenton 1 :: 0 Carolina Final - July 29

Bradenton 1 :: 2 Laredo

PDL Semifinals

August 6

Orange County 0 :: 2 Michigan Westchester 2 :: 3 Laredo

Westchester 2 .: 3 Laredo

PDL Championship

August 12 Michigan 2 :: 1 Laredo MIC: Uzoigwe 4 MIC: Shipalane 8

LAR: Macias 17





Central Conference							
Great Lakes Division Chicago Fire Premier	Pts 43	GP 16	W	L 1	T	GF 47	GA 11
Michigan Bucks	34	16	11	4	i	44	17
Indiana Invaders	33	16	11	5	0	34	21
Fort Wayne Fever Kalamazoo Kingdom	21 20	16 16	7 6	9	0	32 23	46 28
West Michigan Edge	19	16	6	9	1	30	35
Cleveland Internationals	18	16	5	8	3	28	35 31
Toledo Slayers	8	16	2	12	2	15	53
Heartland Division Boulder Rapids Reserve	40	16	13	2	1	53	18
Des Moines Menace	37	16	12	3	1	45	16
Kansas City Brass	24	16	8	8	0	43	38 37
Thunder Bay Chill Springfield Storm	19 16	16 16	6 5	9 10	1	29 24	40
Colorado Springs Blizzard	13	16	4	11	i	20	46
Sioux Falls SpitFire	10	16	3	12	1	25	46
Eastern Conference					_		
Mid Atlantic Division Richmond Kickers Future	Pts 38	GP 16	W 12	L 2	T 2	GF 43	GA 23
Carolina Dynamo	28	16	9	6	1	41	27
Raleigh CÁSL Elite	27	15	8	4	3	40	29
Augusta Fireball United	18	13	6	7	0	24	25
West Virginia Chaos Williamsburg Legacy	16 15	16 16	5	10 9	1	22 23	45 32
Northeast Division	10	10	-	0	Ü	20	02
Cape Cod Crusaders	40	16	13	2	1	50	22
Ocean City Barons Ottawa Fury	37 27	16 16	12 9	3 7	1	47 42	21 29
Albany Admirals	25	16	8	7	1	31	29
Vermont Voltage	21	16	7	9	0	28	38
Reading Rage	20	16	6	8	2	27	24
Rhode Island Stingrays Brooklyn Knights (-1)	19 13	16 16	6	9	1	35 25	44 54
Westchester Flames	9	16	3	13	ō	23	47
Southern Conference							
Mid South Division	Pts	GP	W	Ľ	T	GF	GA
El Paso Patriots Laredo Heat	35 27	16 16	11 9	3 7	2	54 32	23 26
Austin Lightning	23	16	7	7	2	33	36
DFW Tornados	22	16	7	8	1	27	31
Nashville Metros New Orleans Shell Shockers	21 19	16 16	7 6	9	0	32 21	43 31
Memphis Express	16	16	5	10	i	27	41
Southeast Division							
Cocoa Expos Central Florida Kraze	35 26	16 16	11 8	3	2	40 27	26 19
Bradenton Academics	24	16	8	8	ő	38	25
Palm Beach Pumas	12	16	4	12	0	23	44
Ajax Orlando Prospects	12	16	4	12	0	24	51
Western Conference	-				_		
Northwest Division Cascade Surge	Pts 38	GP 16	W 12	L 2	T 2	GF 47	GA 23
Spokane Shadow	30	16	10	6	ō	38	33
Yakima Reds	15	16	4	9	3	19	25
Abbotsford Rangers Southwest Division	9	16	3	13	0	21	44
Orange County Blue Star	45	16	15	1	0	46	8
Southern California Seahorses	34	16	11	4	1	30	19
Fresno Fuego	31	16	10	5	1	36	27
BYU Cougars Bakersfield Brigade	25 20	16 16	8	7 8	1	32 26	27 28
Nevada Wonders	15	16	5	11	0	19	37
California Gold	14	16	4	10	2	20	39
San Diego Gauchos (-3)	2	16	1	13	2	17	41

^{*} received one-point deduction for use of inelligible player

2005 PDL PLAYOFFS

Central Conference

Semifinals - July 29 (Des Moines) Michigan 4 :: OT :: 1 Boulder Des Moines 3 :: 0 Chicago

Final - July 30 Michigan 1 :: 4 Des Moines

Western Conference Semifinals - July 30 (So. California) Fresno 1 :: 2 Orange County So. California 1 :: 2 Cascade

Final - July 31 Cascade 0 :: 3 Orange County

Eastern Conference Semifinals - July 30 (Ocean City) Raleigh 2 :: 1 Cape Cod Ocean City 4 :: 5 Richmond

Final - July 31 Raleigh 1 :: 2 Richmond

Southern Conference

Semifinals - July 30 (El Paso) Laredo 2 :: 1 Cocoa Central Florida 1 :: 2 El Paso Final - July 31 Laredo 0 :: 2 El Paso

PDL Semifinals August 6

Orange County 1 :: 2 Des Moines Richmond 3 :: 4 El Paso

PDL Championship

August 13 Des Moines 0 :: PK :: 0 El Paso Des Moines win penalties 6-5

2004 PDL STANDINGS

Central Conference							
Great Lakes Division	Pts	GP	w	L	т	GF	GA
Michigan Bucks	35	16	11	3	2	47	16
Fort Wayne Fever Indiana Invaders	34 33	16 16	11 11	4 5	1	47 51	32 34
Kalamazoo Kingdom	26	16	8	6	2	30	25
Toledo Slayers	18	16	6	10	ō	33	36
West Michigan Edge	12	15	4	11	0	26	50
Cleveland Internationals	7	16	2	13	1	19	53
Heartland Division	Pts 52	GP 18	W 17	L 0	T	GF 73	GA 7
Chicago Fire Reserves Boulder Rapids Reserve	40	18	13	4	i	51	28
Des Moines Menace	36	18	12	6	Ó	51	29
Thunder Bay Chill	33	18	11	7 11	0	28	28
St. Louis Strikers Kansas City Brass	21 19	18 18	7 6	11	0	34 36	63 60
Colorado Springs Blizzard	17	18	5	11	2	36	48
Sioux Falls SpitFire	16	18	5	12	1	45	57
Indiana Blast Wisconsin Rebels	16 7	18 18	5 2	12 15	1	38 26	56 71
Eastern Conference	'	10	_	10	'	20	′ '
Mid Atlantic Division	Pts	GP	w	L	т	GF	GA
Carolina Dynamo	34	18	11	6	1	58	37
Williamsburg Legacy	33	18	11	7	0	35	27
Richmond Kickers Future Raleigh CASL Elite	31 23	18 18	9	5 9	4	48 26	31 44
Chesapeake Dragons	13	18	4	13	1	35	55
West Virginia Chaos	13	18	4	13	1	25	46
Northeast Division South Jersey Barons	Pts 46	GP 18	W 14	L 0	T 4	GF 50	GA 15
Cape Cod Crusaders	39	18	13		Ω	45	23
Albany Blackwatch Highlanders	39	18	12	5	3	38	15
Rhode Island Stingrays	30 26	18 18	10 8	8	0	55 32	34 25
Reading Rage Brooklyn Knights	25	18	8	9	1	34	39
New Jersey Stallions	13	18	4	13	1	19	43
Vermont Voltage	7 5	18 18	2	15 16	1	11 18	58 68
Jersey Falcons *	5	10	2	10	U	10	00
Southern Conference Mid South Division	Pts	GP	w	L	т	GF	GA
El Paso Patriots	45	18	15	3	0	64	23
DFW Tornados *	41	18	14	4	0	52	19
Memphis Express Nashville Metros	36 23	18 18	12 7	6 9	0	37 31	23 32
New Orleans Shell Shockers *	15	18	5	12	1	26	54
Lafayette Swamp Cats	13	18	4	13	1	19	52
Austin Lightning Laredo Heat	9 7	18 8	2	13 5	3	21 12	46 15
Southeast Division	Pts	ĞР	ŵ	Ľ	ή	ĠF	GA
Central Florida Kraze	43	18	14	3	1	46	19
Cocoa Expos	35 34	18 18	11 11	5	2	39 47	26 26
Ajax Orlando Prospects Bradenton Academics	24	18	8	10	Ó	35	34
Palm Beach Pumas	6	18	2	16	Ö	18	67
Western Conference							
Northwest Division	Pts	GP	w	Ļ	Ţ	GF	GΑ
Cascade Surge Spokane Shadow	34 34	16 16	11 11	4	1	40 36	23 31
Abbotsford Rangers	13	16	4	11	i	22	36
Yakima Reds	11	16	3	11	2 T	27	37
Southwest Division	Pts	GP	W	Ļ		GF 39	GA 21
Orange County Blue Star Fresno Fuego	39 35	18 18	12 11	3 5	3	39 46	27
Southern California Seahorses	27	18	8	5	3	41	34
BYU Cougars	25	18	8	9	1	36	35
Nevada Wonders	19	18	6	11	1	29	44

2004 PDL PLAYOFFS

Central Conference

Semifinals (Fort Wayne) Chicago 3 :: 1 Fort Wayne Michigan 2 :: 3 Boulder Final Chicago 0 :: OT :: 1 Boulder

Eastern Conference Semifinals (Carolina)

Carolina 3 :: 2 Cape Cod South Jersey 2 :: OT :: 1 Williamsburg

Final Carolina 3 :: 2 South Jersey

Southern Conference Semifinals (Central Florida) Central Florida 4 :: 2 DFW El Paso 4 :: 5 Cocoa

Final

Cocoa 1 :: 3 Central Florida

Western Conference

Semifinals (Fresno) Cascade 1 :: 2 Fresno Orange County 3 :: OT :: 2 Spokane Final

Fresno 2 :: 1 Orange County

PDL Semifiants

Fresno 0 :: 3 Boulder Carolina 1 :: 1 Central Florida (Central Florida wins 2-1 in PKs)

2004 PDL Championship

Saturday, August 7, 2004 Boulder 0 :: 1 Central Florida



Central Conference							
Great Lakes Division	Pts	GP	w	L	т	GF	GA
Mid Michigan Bucks	43	18	14	3	1	40	16
Indiana Invaders	35	18	11	5	2	31	19
Fort Wayne Fever	32	18	10	6	2	29	22
Kalamazoo Kingdom	29 21	18 18	9	7 9	2	32 29	30 39
West Michigan Edge Toledo Slayers	9	18	2	13	3	22	45
Columbus Shooting Stars	8	18	2	14	2	28	43
Heartland Division							
Chicago Fire Reserves	46	18	15	2	1	60	17
Des Moines Menace	37	18	12	5	1	48	23
Thunder Bay Chill Boulder Rapids Reserve	31 31	18 18	10 10	7	1	34 32	31 29
Kansas City Brass	21	18	7	11	ó	35	48
St. Louis Strikers	21	18	7	11	ŏ	39	53
Sioux Falls SpitFire	18	18	6	12	0	42	48
Wisconsin Rebels	1	18	0	17	1	11	71
Eastern Conference							
Mid Atlantic Division				_			
Richmond Kickers Future	43 32	18 18	14 10	3 6	1	41 35	12 22
Williamsburg Legacy Raleigh CASL Elite	26	18		8	2	22	23
Chesapeake Dragons	22	18	8 7	10	ī	19	32
West Virginia Chaos	10	18	3	14	1	18	54
Greenville Lions [^]	8	18	3	13	2	23	41
Northeast Division	00	40	40	_	_	0.7	0.4
Vermont Voltage Cape Cod Crusaders	39 38	18 18	12 12	3	3	37 64	21 30
Brooklyn Knights	36	18	11	4	3	46	26
South Jersey Barons	34	18	11	6	1	45	28
Rhode Island Stingrays	34	18	10	4	4	62	31
Albany Blackwatch Highlanders	19	18	6	11	1	36	43
Jersey Shore Boca Jersey Falcons	12 10	12 18	4	8 14	0	23 31	44 85
Worcester Kings^^	-3	18	1	17	ó	21	62
Southern Conference	•				·		
Mid South Division							
New Orleans Shell Shockers	48	18	16	2	0	53	18
Memphis Express	35	18	11	5 7	2	48	25
Nashville Metros	33	18	11		0	41	21
Texas Spurs	31 28	18 18	10 9	7 8	1	44 31	28 42
Austin Lightning Houston Toros	11	18	3	13	2	21	60
Louisiana Outlaws	10	18	3	14	ī	23	46
Southeast Division							
Cocoa Expos	27	14	8	3	3	36	27
Central Florida Kraze	23 21	14 14	7	5 5	2	38	26 24
Bradenton Academics Palm Beach Pumas*	6	14	6	11	1	32 23	55
	٠	17	-	• • •		20	00
Western Conference Northwest Division							
	44	18	14	2	2	38	14
Spokane Shadow Cascade Surge	35	18	11	5	2	32	27
Yakima Reds	28	18	9	8	1	30	26
Abbotsford Rangers	12	15	4	11	0	21	33
Calgary Storm Prospects [^] Southwest Division	4	15	2	12	1	14	31
Fresno Fuego	42	18	14	4	0	50	23
Orange County Blue Star	42	18	14	4	ŏ	52	29
Southern California Seahorses	32	18	10	6	2	34	29
BYU Cougars	7	18	2	15	1	21	52
Nevada Wonders	5	18	1	15	2	13	51
Note: * denotes point deducted for use of	ıneligib	ile play	er; ^	deno	tes fo	rreited	match(

h(es) and

three point deduction.

2003 PDL PLAYOFFS

Central Conference @ Mid Michigan Conference Semifinals Indiana 0 :: 8 Chicago Des Moines 0 :: 1 Mid Michigan Conference Final Chicago 2 :: 0 Mid Michigan

Eastern Conference @ Vermont Conference Semifinals Cape Cod 4 :: 0 Richmond Williamsburg 2 :: 5 Vermont

Conference Final Cape Cod 4 :: 2 Vermont Southern Conference

@ New Orleans Conference Semifinals Memphis 5 :: 2 Cocoa Central Florida 1 :: 4 New Orleans

Conference Final Memphis 2 :: 0 New Orleans Western Conference

@ Spokane Conference Semifinals Cascade 0 :: 1 Orange County Fresno 1 :: 0 Spokane Conference Final Fresno 0 :: 2 Orange County

PDL Semifinals Orange County 1 :: 3 Chicago Memphis 0 :: 4 Cape Cod

PDL Championship Saturday, August 9, 2003 Cape Cod 2 :: 0 Chicago

2002 PDL STANDINGS

Central Conference Great Lakes Division	Pts	GP	w	L	т	GF	GA	GD	ВР
Chicago Fire Reserves Mid Michigan Bucks	64 55	18 18	14 11	3	1 2	43 48	15 36	28 12	7
West Michigan Edge	53	18	11	6	1	49	28	21	8
Kalamazoo Kingdom Indiana Invaders	43 40	18 18	9 8	8 7	1 3	37 32	32 25	5 7	5
Dayton Gemini Heartland Division	18	18	3	12	3	26	48	-22	3
Des Moines Menace	74	18	15	0	3	68	19	49	11
Boulder Rapids Reserve Sioux Falls SpitFire	54 45	18 18	11 9	3 6	4	49 34	23 33	26 1	6
Chicago Eagles Select Kansas City Brass	30 27	18 18	6 5	11 12	1	37 39	38 56	-1 -17	5 6
Thunder Bay Chill	26	18	5	12	1	35	58	-23	5
Denver Cougars Wisconsin Rebels	24 4	18 18	4	9 17	5	25 11	45 76	-20 -65	3
Eastern Conference									
Mid Atlantic Division Williamsburg Legacy	65	18	14	4	0	44	26	18	9
Raleigh CASL Elite	51	18	11	7	0	42	35	7	9
Richmond Kickers Future Chesapeake Dragons	40 24	18 18	9 5	9 13	0	40 27	37 44	3 -17	4
Greenville Lions Premier Northeast Division	20	18	4	14	0	22	57	-35	4
Vermont Voltage	66	18	14	2	2	48	18	30	8
Cape Cod Crusaders Rhode Island Stingrays	58 40	18 18	12 8	4 9	1	39 38	17 38	22 0	8 7
Worcester Kings Brooklyn Knights	28 27	18 18	6	12 12	0	29 23	51 36	-22 -13	4
Jersey Falcons	23	18	5	12	1	25	42	-17	2
Southern Conference Mid South Division									
Memphis Express	60	18	12	4	2	45	19	26	10
Texas Spurs Austin Lightning	56 40	18 18	12 8	6	0	48 36	30 42	18 -6	8 6
Nashville Metros Lousiana Outlaws	36 28	18 18	7	9	2	37 39	34 48	3 -9	6
Houston Toros	19	18	4	13	1	27	60	-33	2
Southeast Division Tampa Bay Hawks	64	18	14	4	0	51	27	24	8
Bradenton Academics Central Florida Kraze	48 43	18 18	10	7	1	43 34	31	12	7
Palm Beach Pumas	33	18	7	11	Ó	32	33 42	-10	5
Cocoa Expos	24	18	4	13	1	35	61	-26	7
Western Conference Northwest Division									
Spokane Shadow Seattle Sounders Select^*	53 41	18 14	11 9	6	1	39 33	23 22	16 11	8 4
Cascade Surge	40	18	9	9	0	31	32	-1	4
Yakima Reds Calgary Storm Prospects	26 25	18 18	5 5	11 10	2	30 21	33 44	-3 -23	4
Southwest Division Chico Rooks	61	18	13	4	1	40	22	18	8
So. California Seahorses	50	18	11	7	0	43	28	15	6
Orange County Blue Star Los Angeles Heroes	35 30	18 18	7 6	9 10	2	29 24	26 38	3 -14	5 4
Central Coast Roadrunners	23	18	5	13	ō	19	37	-18	3

Note: Four points for regulation or overtime win, one point for a tie, one bonus point for scoring three or more goals in a game. A Provisional Schedule - not eligible for playoffs, *-One point deduction for using an ineligible player

2002 PDL PLAYOFFS

Central Conference @ Des Moines Conference Semifinals Mid Michigan 3, Des Moines 1 Boulder 3, Chicago FR 1 Conference Final Boulder 0 (7), Mid Michigan 0 (6) (PK) Eastern Conference

@ Vermont Conference Semifinals Cape Cod 2, Williamsburg 0 Raleigh 1, Vermont 0 Conference Final Raleigh 0, Cape Cod 1

Southern Conference @ Memphis Conference Semifinals Bradenton 1, Memphis 0 (OT) Texas 2, Tampa Bay 4 Conference Final Bradenton 3, Tampa Bay 2

Western Conference @ Spokane Conference Semifinals

Southern California 2, Spokane 0 Cascade 1. Chico 0. Conference Final Cascade 2, Southern California 3

PDL Semifinals Southern California 1 @ Boulder 5 Cape Cod 3 @ Bradenton 2

PDL Championship Saturday, August 10, 2002 Boulder 1 @ Cape Cod 2 (OT)



Central Conference Great Lakes Division* Chicago Fire Reserves West Michigan Edge* Indiana Invaders Mid Michigan Bucks Kalamazoo Kingdom Dayton Gemini Heartland Division	GP 20 20 19 20 20 19	W 15 13 9 10 9 5	L 4 7 9 10 14	T 1 0 1 1 1 0	GF 49 50 37 43 47 24	GA 18 42 41 46 39 48	BP 11 10 9 7 7 3	Pts 72 61 46 48 44 23
Sioux Falls SpitFire Des Moines Menace Chicago Eagles Select Thunder Bay Chill Twin Cities Phoenix Mid-South Division	20 20 20 20 20	17 11 8 6 3	2 7 10 13 17	1 2 2 1 0	54 38 34 26 34	23 23 34 48 61	9 6 4 3 3	76 52 38 28 15
Texas Spurs Lafayette Lightning Louisiana Outlaws West Dallas Kings Eastern Conference	20 20 20 20	16 13 7 6	3 5 12 14	1 2 1 0	68 50 40 33	22 49 56 49	12 11 7 4	76 65 36 28
Northeast Division Westchester Flames Brooklyn Knights Vermont Voltage New York Freedoms North Jersey Imperials Cape Cod Crusaders Chesapeake Dragons Jersey Falcons Southeast Division*	20 20 20 20 20 20 20 20 20	13 13 10 10 10 9 5 1	4 6 7 8 7 8 13	3 1 3 2 3 3 2 0	48 50 51 42 42 39 32 19	25 27 25 35 40 36 48 89	10 8 8 8 7 5 4 2	65 61 51 50 50 44 26 6
Cocoa Expos Miami Strike Force Bradenton Academics Central Florida Kraze Tampa Bay Hawks Palm Beach Pumas	20 19 20 20 20	14 13 9 9 6	5 7 9 11 13 12	1 0 1 0 1	55 46 40 38 39 30	37 38 34 36 42 58	9 8 6 4 6 4	66 60 43 40 31 29
Western Conference Northwest Division Calgary Storm Seattle Sounders Select Spokane Shadow Cascade Surge Yakima Reds Okanagan Predators Rocky Mountain Division*	20 20 20 20 20 20 20	18 15 12 7 5 2	2 5 8 13 14 17	0 0 0 0 1 1	47 47 42 27 22 18	9 25 31 42 49 47	8 6 3 1	80 68 54 31 22 10
Denver Cougars Boulder Nova Wichita Jets Colorado Springs Ascent Kansas City Brass	20 19 19 19 17	15 11 7 4 2	4 8 12 14 15	1 0 0 1	62 46 29 32 27	29 35 52 63 53	11 10 5 6 4	72 54 33 23 12
Southwest Division Orange County Blue Star Southern California Seahorses Central Coast Roadrunners San Fernando Valley Heroes San Gabriel Valley Highlanders	20 20 20 20 20 20	14 13 12 7 1	6 8 11 17	0 1 0 2 2	51 56 47 38 12	34 29 34 43 83	10 9 8 5 1	66 62 56 35 7

Note: Four points for regulation or overtime win, one point for a tie, one bonus point for scoring three or more goals in a game. * Received a one-point deduction due to the use of an ineligible player

player
^ - Denotes standings based on point percentage (points divided by points possible) for unequal games

2001 PDL PLAYOFF5

Central Conference Conference Semifinals Chicago FR 1, Texas 0 Sioux Falls 3, Lafayette 1 Conference Final Sioux Falls 1, Chicago 0

Eastern ConferenceConference Semifinals

Westchester 2, Miami 1 Cocoa 3, Brooklyn 2 Conference Final Westchester 3, Cocoa 1

Western Conference Conference Semifinals Seattle 3, Denver 1 Calgary 2, Orange County 1 Conference Final Calgary 3, Seattle 0 PDL Championship @ Des Moines, Iowa

PDL Semifinals
Calgary 2, Des Moines 1
Westchester 5, Sioux Falls 1
PDL Third Place
Sioux Falls 1, Des Moines 0

PDL Championship Saturday, August 4, 2001 Westchester 3, Calgary 1

2000 PDL STANDINGS

Eastern Conference Northeast Division	GP	w	L	т	GF	GA	ВР	Pts
Westchester Flames	18	15	3	0	GF	21	10	70
Vermont Voltage	18	11	6	1	37	22	8	53
New York Freedoms	18	10	7	i	45	24	8	49
Brooklyn Knights	18	9	8	1	30	32	4	41
North Jersey Imperials	18	7	11	ò	38	49	6	34
New Brunswick Brigade	18	2	15	1	22	55	1	10
Southeast Division		_		•				
Tampa Bay Hawks	18	12	5	1	52	35	9	58
Bradenton Academics	18	11	6	1	43	27	8	53
Cocoa Expos	18	11	6	1	38	27	6	51
Central Florida Kraze	18	10	6	2	46	34	8	50
Palm Beach Pumas	18	8	8	2	39	43	7	41
South Florida Future	18	8	10	0	30	43	3	35
Broward County Wolfpack	18	4	12	2	36	56	7	25
Miami Breakers	18	3	14	1	27	46	5	18
Central Conference								
Great Lakes Division	GP	w	Ļ	Ţ	GF	GA	BP	Pts
Mid Michigan Bucks	18	14	3	1	64	21	14	71
Dayton Gems	18	9	8	1	37	35	7	44
West Michigan Edge Kalamazoo Kingdom	18 18	9	9	0	32 37	38 37	7 7	43 43
Indiana Invaders	18	8	10	0	35	43	5	37
Lexington Bluegrass Bandits	18	5	13	0	26	47	5	25
Heartland Division	10	J	13	U	20	41	3	23
Chicago Sockers	18	13	5	0	45	17	10	62
Rockford Raptors	18	9	7	2	38	35	8	46
Des Moines Menace	18	10	8	0	36	28	5	45
Wisconsin Rebels	18	9	8	1	34	25	6	43
Twin Cities Tornado	18	7	9	2	26	33	2	32
Thunder Bay Chill	18	4	13	1	20	49	2	19
Western Conference								
Northwest Division	GP	w	L	Т	GF	GΑ	BP	Pts
Yakima Reds	18	12	5	1	59	29	11	60
Spokane Shadow	18	11	4	3	43	36	7	54
Seattle Sounders Select	18	11	6	1	33	28	6	51
Abbotsford 86ers Select	18	8	9	1	49	44	9	42
Cascade Surge	18	5	11	2	34 28	38 71	6 4	28 16
Willamette Valley Firebirds Rocky Mountain Division	18	3	15	0	20	/ 1	4	10
Colorado Comets	18	12	5	1	51	29	7	56
Wichita Jets	18	8	8	2	46	60	7	41
Boulder Nova	18	8	9	1	38	32	7	40
Kansas City Brass	18	5	11	2	41	56	6	28
Colorado Springs Ascent	18	5	11	2	27	46	3	25
Southwest Division								
San Fernando V. Heroes	18	11	7	0	57	48	12	56
Central Coast Roadrunners	18	11	7	0	51	39	9	53
Nevada Zephyrs	18	7	11	0	32	43	4	32
San Gabriel V. Highlanders	18	4	14	0	35	66	4	19
Provisional Teams	GP	W	L	Т	GF	GΑ	BP	Pts
Louisiana Outlaws	12	5	5	2	25	25	5	27
Alabama Saints	7	1	4	2	6	14	1	7
Central Jersey Riptide	10	1	9	0	10	31	1	5
* - San Gabriel Valley received a one	-point	dedu	ıction	for	use of	an ine	IIaible	plaver

- San Cabilet valley received a one-point deduction for use of an ineligible play

2000 PDL PLAYOFFS

Central Conference @ Arlington Heights, Illinois Conference Semifinals

Friday, August 4, 2000 Rockford 0 vs. Dayton 1 West Michigan 0 vs. Chicago 6

Conference Final Saturday, August 5, 2000 Dayton 0 vs. Chicago 2 Eastern Conference @ Bradenton, Florida

Conference Semifinals Saturday, August 5, 2000 Vermont 2 (2) vs. Tampa Bay 2 (4) (PK)

Bradenton 0 vs. Westchester 1

Conference Final
Sunday, August 6, 2000
Tampa Bay 0 vs. Westchester 1

Western Conference

@ Spokane, Washington

Conference Semifinals

Saturday, August 5, 2000 San Fernando V 1 vs. Colorado 4 Spokane 0 vs. Yakima 2

Conference Final Sunday, August 6, 2000 Colorado 0 vs. Yakima 1 PDL National Championship @ Saginaw, Michigan

PDL Semifinals Friday, August 11, 2000 Yakima 2 vs. Mid Michigan 5 Chicago 5 vs. Westchester 0

PDL Third Place Saturday, August 12, 2000 Yakima 2 vs. Westchester 5

PDL National Championship Saturday, August 12, 2000 Chicago 1 vs. Mid Michigan 0



1999 PDL STANDINGS

Western Conference Northwest Division Willamette Valley Firebirds	GP 16	W 14	L 2	sw 0	SL 0	GF 54	GA 20	BP 10	Pts 66	Hm 8-0	Aw 6-2
Spokane Shadow Abbotsford 86ers	16 16	10 8	6 8	0	0 1	36 36	21 32	8 7	48 40	7-1 5-3	3-5 3-5
Seattle Sounders Select Yakima Reds	16 16	8 6	8 10	2	0 1	19 31	32 43	1 6	29 29	5-3 3-5	3-5 3-5
Cascade Surge	16	2	14	Ó	1	19	47	3	12	2-6	0-8
Southwest Division San Fernando V Heroes Central Coast Roadrunners Nevada Zephyrs San Gabriel V Highlanders* Silicon Valley Ambassadors Tucson Amigos	16 16 16 16 16	13 8 7 6 5 3	3 8 9 10 11 13	4 1 0 0 0 0	0 1 0 0 2 2	53 32 26 33 23 23	21 24 31 51 44 41	8 7 4 6 2 1	52 38 32 27 24 15	8-0 5-3 6-2 5-4 4-4 3-5	5-3 3-5 1-7 1-6 1-7 0-8
Central Conference Heartland Division											
Twin Cities Tornado Sioux City Breeze Colorado Comets ^ Des Moines Menace	16 16 15 16	14 13 8 7	2 3 7 9	0 0 0	0 0 1	55 52 48 33	18 25 33 36	9 9 9 5	65 61 42 34	7-1 9-0 5-3 5-4	7-1 4-3 3-4 2-5
Kansas City Brass Team St. Louis [^]	16 6	6 5	10 1	2	0	23 28	38 8	4	24 24	3-4 3-0	3-6 2-1
Wichita Blues^ Colorado Springs Stampede^	11	3	8 12	0	2	13 21	43 52	2 2	16 10	3-2 2-6	0-6 1-6
Great Lakes Division		-						_			
Mid Michigan Bucks Chicago Sockers	16 16	14 12	2	1	0	62 41	14 14	11 7	65 54	7-1 6-2	7-1 6-2
Wisconsin Rebels Indiana Invaders	16 16	11 7	5 9	1	0	45 34	37 44	9 7	51 35	5-3 3-5	6-2 4-4
Kalamazoo Kingdom	16	6	10 14	1	1 2	28 23	45	5	28	4-4	2-6
Rockford Raptors West Michigan Explosion	16 16	2	14	0	0	17	61 49	2	13 5	2-7 2-6	0-7 0-8
Eastern Conference Southeast Division											
Jackson Chargers	16	14	2	0	0	67	12	11	67	8-1	6-1
Cocoa Expos	16	12	4	2	0	58 47	24 23	10	54	8-2	4-2
Central Florida Kraze Miami Breakers	16 16	10 9	6 7	1	1 0	29	32	8 6	49 40	5-3 5-3	5-3 4-4
Bradenton Academics	16	8	8	0	1	28	32	5	38	3-5	5-3
Clarksville Gunners	16	6	10	1	1	28	37	3	26	5-4	1-6
Miami Tango Lexington Bluegrass Bandits	16	5 3	11 3	1 0	0	25 17	61 14	5 4	23 16	3-5 2-1	2-6 1-2
Orlando Nighthawks	16	1	15	0	1	13	63	ō	5	1-6	0-9
Northeast Division			_								
New York Freedoms Central Jersey Riptide*	16 16	11 8	5 8	1 0	1	40 40	27 28	9	52 36	5-3 5-4	6-2 3-4
Brooklyn Knights	16	7	9	2	Ó	29	42	5	29	4-4	3-5
Westchester Flames	16	7	9	1	0	19	32	3	29	3-4	4-5
Vermont Voltage	16	4	12	0	1	26	42	4	21	4-4	0-8
NY Capital District Shockers A Colorado and Colorado Springe		2	14 me not	0 reeched	0 Juled: La	18 evinator	65	1 uie and	9 Wichita	2-6	0-8

[^] Colorado and Colorado Springs - postponed game not rescheduled; Lexington, St. Louis and Wichita were provisional; *Central Jersey received a six-point deduction due to two forfeits; San Gabriel Valley received a three-point deduction due to a forfeit

1999 PDL PLAYOFF5

Central Conference Championship @ Saginaw, Michigan Friday August 6, 1999 Sioux City 2 @ Mid Michigan 1 Chicago 2 @ TwinCities 0 Saturday August 7, 1999 Chicago 3 @ Sioux City 1

Eastern Conference Championship

Eastern Conference Cha @ Jackson, Mississippi Friday August 6, 1999 Brooklyn 1 @ Jackson 9 New York 3 @ Cocoa 1 Saturday August 7, 1999 New York 1 @ Jackson 0

Western Conference Championship @ Glendora, California Williamette V 1 @ C. Coast 0
Abbotsford 2 @ San Fernando 1
Sunday August 8, 1999
Abbotsford 1 @ Williamette Valley 5

PDL National Championship
@ Spokane, Washington
Saturday August 14, 1999
New York 0, Chicago 1
Willamette Valley 1, Spokane 2
Sunday August 15, 1999
Third Place Game

New York 5, Willamette Valley 2 PDL Championship Chicago 3, Spokane 1







Northwest Division Spokane Shadow Yakima Reds Seattle BigFoot Casade Surge Okanagan Challenge Seattle Hilbernian Vancouver 86ers Selects Abbotsford Action	GP 16 16 16 16 8 8	W 13 9 11 9 2 2 1 1	L 3 7 5 7 6 6 7 7	GF 62 40 28 28 6 5 11	GA 15 28 32 28 23 16 19 28	975 39 27 27 23 6 6 3 1	SW 0 0 3 2 0 0 1	SL 0 0 0 2 1 1 2 0
Southwest Division Silicon Valley Ambassadors San Gabriel V Highlanders Southern California Chivas Central Coast Roadrunners No. Arizona Prospectors	16 16 16 16	15 11 7 5 2	1 5 9 11 14	44 41 30 31 23	20 27 26 39 66	43 31 21 15 4	1 1 0 0	0 0 1 0
CENTRAL DIVISION Colorado Comets Des Moines Menace Twin Cities Tornado Kansas City Brass Sioux City Breeze Colorado Springs Stampede	16 16 16 16 16	13 11 9 7 7 5	3 5 7 9 9	40 51 33 42 28 20	16 27 32 29 31 46	39 29 27 21 17	0 2 0 0 2 1	1 1 1 1 1 0
Great Lakes Division Detroit Dynamite Mid Michigan Bucks Kalamazoo Kingdom Indiana Invaders Fox River Rebels Lansing Locomotive Grand Rapids Explosion	16 16 16 16 16 16	14 11 7 7 6 3	2 5 9 10 13 16	45 38 30 26 30 36 6	24 19 34 33 37 42 56	38 33 21 19 18 6 0	2 0 0 1 0 0	0 1 1 0 0 1
Southeast Division Jackson Chargers Cocoa Expos Bradenton Academics Alabama Saints Miami Tango Central Florida Lionhearts South Florida Future	16 16 16 16 16 16	16 9 7 7 6 5	0 7 7 9 9 10	104 41 50 40 41 40 28	17 36 42 48 39 55 79	48 27 25 21 19 16 13	0 0 1 0 1 1	0 0 0 3 0 0

1998 PDL PLAYOFFS

Southeast Division

Semifinals Jackson 7, Miami 0 Cocoa 4, Bradenton 3

Jackson 8, Cocoa 2

Central Division Semifinals

Kansas City 1, Colorado 0 Des Moines 2, Twin Cities 1 (OT)

Des Moines 3, Kansas City 2 (OT)

Great Lakes Division Semifinals

Mid Michigan 3, Indiana 0 Detroit 3, Fox River 2

Final

Mid Michigan 2, Detroit 0 **Southwest Division**

Semifinals

Central Coast 2, Silicon Valley 1 (OT) San Gabriel 2, Southern California 0

Final

San Gabriel 4, Central Coast 2

Northwest Division

Semi-finals

Okanagan 2, Spokane 1

Yakima 1, Seattle 0 Final

Yakima 4, Okanagan 1

Round-of-Six Jackson 3, Mid Michigan 2

Des Moines 3, Cocoa 1 San Gabriel 4, Yakima 2

Semifinals

San Gabriel 3, Des Moines 1

Jackson 2, Kalamazoo 0 Third Place

Des Moines 4. Kalamazoo 1

San Gabriel 3 Jackson 2

1997 PDL STANDINGS

Northwest Division	GP	w	L	GF	GA	PTS	sw	SI
Spokane Shadow	16	14	2	37	16	42	0	0
Yakima Reds	16	7	9	31	31	21	0	- 1
Cascade Surge	16	8	8	28	23	20	2	1
Bellingham Orcas	16	6	10	26	40	18	0	1
Puget Sound BigFoot	16	5	11	27	39	13	1	0
Southwest Division								
San Gabriel V Highlanders	16	12	4	43	20	36	1	0
Central Coast Roadrunners	16	11	5	34	17	31	1	2
Tucson Amigos	16	6	10	19	43	16	1	0
Southern California Chivas	16	6	10	21	36	14	2	0
North Central Division								
Mid Michigan Bucks	16	12	4	41	24	36	0	1
Detroit Dynamite	16	10	6	41	20	28	1	2
Kalamazoo Kingdom	16	10	6	32	25	26	2	1
Grand Rapids Explosion	16	8	8	35	27	22	1	1
Michigan Madness	16	1	15	11	66	1	1	0
Central Division								
Lincoln Brigade	16	12	4	34	23	32	2	0
Omaha Flames	16	9	7	39	28	27	0	1
Sioux City Breeze	16	8	8	26	38	24	0	0
Des Moines Menace	16	7	9	29	27	19	1	0
Colorado Springs Stampede	16	6	10	23	33	18	0	1
Twin Cities Tornado	16	5	11	20	39	11	2	1
Mid-South Division								
Cincinnati Riverhawks	16	10	6	48	31	30	0	0
Jackson Chargers	16	10	6	50	25	28	1	0
Lexington Bluegrass Bandits	16	10	6	43	20	26	2	3
Alabama Saints	16	5	11	31	34	15	0	1
Chattanooga Express	16	5	11	16	52	13	1	1
Southeast Division								
Cocoa Expos	16	12	4	46	23	34	1	2
South Florida Future	16	11	5	42	22	31	1	0
West Florida Fury	16	10	6	32	23	26	2	1
Miami Breakers	16	8	8	41	24	24	0	1
SW Florida Manatees	16	0	16	9	74	0	0	0

1997 PDL PLAYOFFS

Southeast Division

Semifinals Cocoa 5, Miami 2

West Florida 4. South Florida 0

Cocoa 3, West Florida 1

Mid-South Division

Semifinals Cincinnati 7, Alabama 4

Jackson 1, Lexington 0 (OT)

Final

Jackson 3. Cincinnati 0 Central Division

Semifinals
Des Moines 4, Lincoln 0

Omaha 5, Sioux City 3

Final

Des Moines 6, Omaha 0

North Central Division

Semifinals Kalamazoo 1, Detroit 0 (OT)

Mid Michigan 4, Grand Rapids 3

Mid Michigan 1, Kalamazoo 0 (SO)

Southwest Division

Final San Gabriel Valley 2, Tucson 1

Northwest Division

Semifinals Spokane 5, Bellingham 4 (SO) Yakima 1, Cascade 0

Final

Spokane 2, Yakima 0

Conference Finals

Cocoa 2, Jackson 1 Mid Michigan 3, Des Moines 0 an Gabriel Valley 1, Spokane 0

Semifinals

Central Coast 2, Mid Michigan 2 Cocoa 1, San Gabriel Valley 0 (SO)

Third Place

San Gabriel Valley 3, Mid Michigan 2

Final

Central Coast 2, Cocoa 1



Western Conference						
Northwest Division	GP	w	L	GF	GA	PTS
Spokane Shadow	14	12	2	34	17	34
San Francisco Bay Seals	14	10	4	35	15	30
Colorado Springs Stampede	14	9	5	20	12	25
Puget Sound Hammers	14	8	6	31	23	24
Willamette Valley Firebirds	14	5	9	21	31	15
Bellingham Orcas	14	3	11	17	50	9
Southern Division						
Central Coast Roadrunners	14	12	2	38	16	34
San Diego Top Guns	14	9	5	28	22	25
Arizona Phoenix	14	7	7	32	31	21
Tucson Amigos	14	7	7	24	29	21
Fontana Falcons	14	5	9	31	32	15
Southern California Gunners	14	3	11	19	28	9
Central Conference						
Northern Division						
Lexington Bluegrass Bandits	14	10	4	32	18	28
Michigan Madness	14	9	5	22	26	25
Mid Michigan Bucks	14	8	6	24	18	22
Detroit Dynamite	14	8	6	34	19	22
Kalamazoo Kingdom	14	5	9	18	22	15
Grand Rapids Explosion	7	0	7	6	21	0
Southern Division						
Austin Lone Stars	14	10	4	41	17	30
Sioux City Breeze	14	10	4	27	23	26
Omaha Flames	14	8	6	39	22	24
Des Moines Menace	14	7	7	22	21	21
Oklahoma City Heat	14	7	7	22	26	21
Wichita Blue	14	5	9	18	34	15
Eastern Conference						
Northern Division						
Roanoke RiverDawgs	14	10	4	49	26	30
Jackson Chargers	14	8	6	34	24	22
Nashville Metros	14	7	7	34	26	17 12
Birmingham Grasshoppers	14	4	10	20	33	12
Southern Division						
Cocoa Expos	14	10	4	45	22	28
Orlando Lions	14 14	9 7	5 7	25 31	28 33	25 19
Florida Strikers						
West Florida Fury	14 14	5 4	9 10	29 29	36 37	15 12
Miami Tango South Florida Future	14	0	10	17	63	0
South Florida Future	14	U	14	17	03	U

First Round

Michigan 0

Bay 0

Final

Nashville 1, Florida 0

Jackson 1, Cocoa 0

Cocoa 4. Omaha 1

San Francisco Bay 4. Mid

Central Coast 2, Jackson 1 (OT)

Central Coast 1, San Francisco

Jackson 3, Nashville 2 (OT Premier Six San Francisco Bay 3, Omaha 2 Central Coast 3, Mid Michigan 0

1996 PDL PLAYOFFS

Western Conference **Northern Division**

Semifinals Spokane 2, Puget Sound 1 San Francisco Bay 2, Colorado Springs 1

Final San Francisco Bay 2, Spokane 1

Southern Division Semifinals

Central Coast 7, Tucson 0 San Diego 3, Arizona 1

Central Coast 3, San Diego 2

Central Conference Northern Division Semifinals

Mid Michigan 3, Michigan 0 (OT) Lexington 5, Kalamazoo 4 (SO)

Final
Mid Michigan 1, Lexington 0 (SO)
Southern Division

Semifinals
Austin 1, Des Moines 0 (OT Omaha 3, Sioux City 1 Final

Omaha 3, Austin 2 (OT)

Eastern Conference Play-In

Nashville 2, Roanoke 1 (OT) Florida 4, West Florida 3 (SO)

Eastern Division	GP	W	L	GF	GA	BNS	PTS	SW	SL
Cocoa Expos	18	16	2	62	20	44	138	1	0
Richmond Kickers	18	15	3	47	21	40	128	1	0
Nashville Metros	18	12	6	47	34	41	113	0	0
Jackson Chargers	18	13	5	43	26	36	110	2	0
Birmingham Grasshoppers	18	10	8	45	46	39	97	1	0
Washington Mustangs	18	7	11	30	42	29	73	0	1
Roanoke River Dawgs	18	5	13	40	51	31	59	1	0
Orlando Lions	18	4	14	31	63	25	45	0	1
Columbia Heat	18	4	14	30	47	23	45	0	1
South Florida Future	16	3	13	15	44	14	34	0	1
Central Division									
Sioux City Breeze	18	11	7	55	37	35	101	0	0
Austin Lone Stars	18	10	8	57	30	38	98	0	0
Des Moines Menace	18	10	8	53	37	35	97	0	1
Oklahoma City Slickers	18	7	11	28	51	25	67	1	1
Wichita Blue Angels	18	6	12	32	63	29	65	1	1
Ann Arbor Elites	18	5	13	24	56	23	51	1	1
Grand Rapids Explosion	18	3	15	30	71	27	45	0	0
Arkansas A's	18	2	16	17	67	17	29	0	0
Western Division									
San Francisco All-Blacks	18	17	1	46	24	42	142	1	0
Colorado Springs Stampede	18	11	7	49	28	36	102	0	0
Tucson Amigos	18	12	6	38	26	32	102	1	0
North Bay Breakers	18	10	8	40	40	36	90	0	0
Puget Sound Hammers	18	10	8	35	28	32	70	1	0
Arizona Cotton	18	7	11	35	50	28	70	0	0
Montclair Falcons	18	6	12	29	42	22	58	1	1
Inland Empire Panteras	18	5	13	24	56	23	53	1	1
Shasta Scorchers	18	1	17	21	73	20	26	0	0

1995 PDL PLAYOFFS

1995 PDL STANDINGS

Central Division

Semifinals Sioux City 7, Oklahoma City 0 Des Moines 3, Austin 2 (OT)

Final

Des Moines 1, Sioux City 0

Eastern Division Semifinals

Cocoa 3, Jackson 1

Birmingham 3, Nashville 2

Cocoa 3, Birmingham 1

Western Division Semifinals

Colorado Springs 2, North Bay 0 San Francisco 6, Tucson 2

Final
San Francisco 1, Colorado Springs 0

Championship

Semifinals Cocoa 3, Des Moines 1

Richmond 1, San Francisco 0 (SO)

Third Place

San Francisco 4, Des Moines 1

Final

Richmond 3, Cocoa 1



1994 USISL STANDINGS

1994 USISL STA	ADI	V65)			
Pacific Division	GP	w	L	GF	GA	PTS
San Francisco All Blacks	18	15	3	59	20	134
North Bay Breakers CCV Hydra	18 18	14 13	4 5	55 62	29 31	125 122
Chico Rooks	18	12	6	43	30	108
San Francisco Bay Diablos	18	10	8	42	48	92
Silicon Valley Firebirds Reno Rattlers	18 18	9 7	9 11	42 38	28 45	85 71
Hawaii Tsunami	18	3	15	24	77	40
Santa Cruz Surf	18	2	16	21	61	32
Shasta Scorchers Southwest Division	18	2	16	20	63	31
Los Angeles Cobras	18	16	2	70	32	132
El Paso Patriots	18	13	5	57	28	120
Valley Golden Eagles	18 18	12 10	6 8	48 40	40 34	110 94
Montclair Falcons Arizona Cotton	18	7	11	49	33	79
Tucson Amigos	18	7	11	44	43	75
New Mexico Chiles	18 18	7 3	11 15	32 31	48 84	66 48
Las Vegas Quicksilvers San Diego Top Guns	9	4	5	16	19	37
South Central Division						
Tulsa Roughnecks D/FW Toros	18 18	16 12	2 6	52 51	18 40	132 112
San Antonio Pumas	18	11	7	53	30	107
Austin Lone Stars	18	11	7	62	51	106
Texas Lightning	18 18	11 9	7 9	60 39	31 48	103 86
Dallas Rockets Oklahoma City Slickers	18	4	14	28	57	46
Wichita Blue Angels	17	Ó	17	16	119	16
Midwest Division	18	18	0	61	14	170
Minnesota Thunder Milwaukee Rampage	18	16	0	81	18	161
Columbus Xoggz	18	11	7	39	37	112
St. Louis Knights Detroit Wheels	18 18	11 9	7 9	46 35	37 38	108 98
Rockford Raptors	18	10	8	36	34	98
Des Moines Menace	18	5	13	37	46	63
Cincinnati Cheetahs	18	5	13	38	40	59
Sioux City Breeze Midsouth Division	18	1	17	15	64	23
Louisville Thoroughbreads	18	13	5	53	35	114
New Orleans Gamblers	18	12	6 5	38	23	107
Birmingham Grasshoppers Lexington Bluegrass Bandits	18 18	13 10	8	36 32	19 25	104 87
Nashville Metros	18	7	11	43	43	78
Chattanooga Express	18 18	5 4	13 14	16 22	45 62	54 45
Arkansas A's Memphis Jaguars	11	2	9	19	34	29
Northeast Division						
Long Island Rough Riders	18	13	5	35	19	117
North Jersey Imperials Cape Cod Crusaders	18 18	12 10	6 8	39 39	23 25	110 98
Jersey Dragons	18	11	7	28	25	98
Delaware Wizards	18	9	9	28	25	89
New York Fever Boston Storm	18 18	7 5	11 13	29 24	32 47	82 65
Connecticut Wolves	18	6	12	14	32	59
Philadelphia Freedom	18	6	12	21	36	58
Atlantic Division Greensboro Dynamo	18	16	2	60	22	143
Charleston Battery	18	14	4	36	15	111
Charlotte Eagles	18	10	8	44	32	95
Raleigh Flyers Hampton Roads Hurricanes	18 18	9 10	9 8	33	33 27	90 84
Columbia Heat	18	9	9	32 32	39	82
Washington Mustangs	18	11	7	33	29	80
Baltimore Bays Richmond Kickers	18 18	6 4	12 14	26 21	39 43	59 44
Southeast Division	10	7	1-4	21	45	
Cocoa Expos	17	16	1	69	13	128
Atlanta Magic Florida Stars	17 17	11 11	6 6	44 65	36 36	104 97
Orlando Lions	17	7	10	50	46	81
Boca Raton Sabres	18	6	12	37	48	73
Ft. Lauderdale Kicks South Florida Flamingos	17 17	5 3	12 14	25 19	53 80	53 37
South Florida FlamingOS	17	3	14	19	OU	31

1994 USISL PLAYOFFS

Pacific Division	1
Semifinals	
Chico 1, San Fr	
North Bay 3, CC Final	JV 2
	n Bay (0-1, 2-1, 1-0)
Southwest Divi	
Semifinals	
Los Angeles 7, I	
Valley 5, El Pas	0 2
Final	f. Valley (0-6, 3-0, 2-0)
South Central I	• • • • • • • • • • • • • • • • • • • •
Preliminary	DIVISION
Austin 3, Texas	2 (OT)
Semifinals	
Austin 4, Tulsa	1
D/FW 4, San An Final	itoriio 3
D/FW def. Austi	n (4-2, 2-0)
Midwest Division	
Semifinals	
Minnesota 3, St.	
Milwaukee 1, Co	olumbus 0
Final Minnesota def 1	Milwaukee (3-2, 3-1)
Midsouth Divis	
Semifinals	1011
Lexington 4, Lou	uisville 1
Birmingham 1, N	New Orleans 0
Final	Levington (2.0, 2.1)
-	. Lexington (2-0, 2-1)
Northeast Divis Preliminary	sion
Jersey 2, Delaw	rare 0
Semifinals	
Long Island 2, J	ersey 1
North Jersey 1, Final	Cape Cod 0 (CK)
	North Jersey (3-2, 1-0)
Atlantic Divisio	
Semifinals	
Charleston 4, Ha	
Charlotte 2, Rale	eigh 0
Charleston def	Charlotte (3-2, 3-1)
Southeast Divis	
Semifinals	31011
Cocoa 7, Orland	do 1
Atlanta 1, Florid	a 0
Final	nta (0-1, 2-0, 5-1)
Sizzlin' Nine	ita (0-1, 2-0, 5-1)
Group A:	Greensboro 6, Birmingham 1
Jup /	D/FW 4, Birmingham 1
	Greensboro 8, D/FW 2
Group B:	Charleston 4, Cocoa 2
	Charleston 5, Chico 0 Cocoa 6, Chico 0
Group C:	
•	Minnesota 4, Long Island 2 Los Angeles 3, Minnesota 2 (SO
0	Long Island 8, Los Angeles 2
Semifinals	ong Island 1 (OT)

Greensboro 2, Long Island 1 (OT) Minnesota 5, Charleston 0 Final Greensboro 2, Minnesota 1 (SO)

1993 USISL STANDINGS

Pacific Division San Jose Hawks	GP 16	W 14	L 2	GF 42	GA 11	PTS 119
Palo Alto Firebirds	16	12	4	50	8	107
San Francisco All Blacks	16	13	3	39	17	106
Chico Rooks	16	11	5	47	29	98
North Bay Breakers	16	8	8	37	25	79
Santa Cruz Surf	16	7	9	27	42	66
San Francisco Bay Diablos	16	3	13	20	51	38
East Bay Red Riders	16	2	14	7	52	13
Southwest Division			_			
East L.A. Cobras	16	11	5	40	18	101
Standard Falcons El Paso Patriots	16 16	10 10	6	30 34	33 16	89 87
New Mexico Chiles	16	9	6 7	34 25	15	73
Tucson Amigos	16	8	8	23	30	72
Valley Golden Eagles	16	3	13	20	42	37
Arizona Cotton	16	3	13	12	43	29
South Central Division						
Tulsa Roughnecks	16	12	4	33	18	99
Oklahoma City Slickers	16	11	5	34	32	97
Dallas Rockets	16	11	5	34	17	94
San Antonio Pumas	16	8	8	39	35	83
Austin Soccadillos	16	8	8	30	33	69
D/FW Toros	16	5 5	11	22 22	42 40	52 49
Tyler Lightning	16	5	11	22	40	49
Atlantic Division	40		_			114
Greensboro Dynamo Delaware Wizards	16 16	14 10	2 6	41 34	14 22	88
Raleigh Flyers	16	10	6	31	24	84
Richmond Kickers	16	8	8	30	30	78
Charleston Battery	16	8	8	27	23	72
Connecticut Wolves	16	7	9	29	33	68
Baltimore Bays	16	5	11	28	38	59
Charlotte Eagles	16	5	11	26	35	52
Columbia Spirit	16	3	13	12	43	32
Southeast Division						
Orlando Lions	16	14	2	46	10	124
Atlanta Lasers	16 16	10 10	6	44 42	34 43	93 92
Coral Springs Kicks Memphis Express	16	9	7	42 49	30	92 87
Boca Raton Sabres	16	8	8	37	31	80
Nashville Metros	16	6	10	29	37	60
Chattanooga Railroaders	16	3	13	33	45	52
Southern Challenge Cup						
New Orleans Gamblers	9	6	3	20	17	48
Birmingham Grasshoppers	9	5	4	18	9	45
Jacksonville Fury	9	4	5	15	27	35
Montgomery Capitals	9	2	7	13	38	25

1993 USISL PLAYOFFS

Pacific Div. Semifinals San Jose 6, Chico 0 San Francisco All Blacks 3, Palo Alto 2 (OT) Final

San Jose 3, San Francisco All Blacks 0 Southwest Div.

Semifinals Los Angeles 7, Standard 3 Valley 5, El Paso 2 Final

Final
Los Angeles defeated Valley
(0-6, 3-0, 2-0)
South Central Div.

Semifinals Tulsa 2, San Antonio 0 Dallas 4, Oklahoma City 0 Final Dallas defeated Tulsa (4-3

Atlantic Div. Preliminary Richmond 2, Charleston 0 Semifinals

(OT), 0-3, 1-0)

Greensboro 4, Richmond 1 Delaware 4, Raleigh 2 Final

Greensboro defeated Delaware (5-0, 2-1)

Southeast Div. Semifinals Atlanta 3, Memphis 2 Boca Raton 4, Coral Springs 1 Final Atlanta defeated Boca Raton (1-0, 3-2)

Sizzlin' Six San Jose 4, East LA 1 Orlando 3, Dallas 1 Greensboro 9, Atlanta 0 Greensboro 4, East LA 0 Orlando 5, Atlanta 1 San Jose 3, Dallas 1 Final

Greensboro 2, Orlando 1

1992 USISL STANDINGS

Southwest Division	GP	W	L	GF	GA	BPT	PTS	PKW	PKL
El Paso Patriots	14	12	2	32	15	29	96	0	0
New Mexico Chiles	14	7	7	29	22	24	95	1	2
Tucson Amigos	14	5	9	23	36	20	52	0	1
Arizona Cotton	14	5	9	22	28	20	48	1	0
Southeast Division									
Orlando Lions	14	10	4	37	17	30	94	0	2
Boca Raton Sabres	14	10	4	27	17	26	86	0	0
Atlanta Magic	14	10	4	35	20	29	85	2	0
Memphis Express	14	8	6	34	22	27	77	0	1
Nashville Metros	14	6	8	25	23	21	55	1	0
Chattanooga Railroaders	14	3	11	22	40	19	37	1	1
Gwinnest County Steamers	14	2	12	12	36	11	25	0	1
South Central Conference									
Dallas Rockets	14	13	1	29	13	27	105	1	1
Oklahoma City Warriors	14	7	7	22	24	21	63	0	0
Dallas Americans	14	6	8	21	22	20	56	0	0
San Antonio Generals	14	6	8	27	32	20	54	0	0
Austin Soccadillos	14	5	9	19	27	17	49	0	1
Arkansas Diamonds	14	2	12	13	47	11	21	1	0
Pacific Conference									
Palo Alto Firebirds	14	12	2	32	15	26	94	2	0
North Bay Breakers	14	10	4	32	13	26	86	0	0
San Francisco All Blacks	14	7	7	25	26	23	65	0	0
East Bay Red Riders	14	7	7	25	24	21	63	0	0

1992 USISL PLAYOFFS

First Round

Oklahoma City def. Dallas (0-2, 3-0) Tucson def. New Mexico (2-0, 3-1) Atlanta def. Memphis (5-1, 1-0)

Second Round

Dallas def. Oklahoma City (0-2, 3-1, 2-0) Tucson def. El Paso (1-2 SO, 2-1) Atlanta def. Boca Raton (0-2, 3-0) Palo Alto def. North Bay (0-1, 4-2, 2-0)

Sizzlin' Six

El Paso 3, Atlanta 1 Palo Alto 2, Orlando 0 Tucson 3, Dallas 1 Dallas 3, Atlanta 2 Tucson 2, Orlando 0 Palo Alto 2, El Paso 0

Final

Palo Alto 1, Tucson 0



1991 SISL STANDINGS

Southwest Division New Mexico Chiles El Paso Patriots Colorado Comets Tucson Amigos Phoenix Hearts Lubbock Lazers	GP 16 16 16 16 16	W 11 11 10 7 7	L 5 6 9 9	GF 38 34 35 20 27 7	GA 18 20 23 23 26 74	BP 30 27 30 17 21 7	Pts 96 95 88 61 59 13	PKW 0 1 1 1 2 0	PKL 0 2 0 2 0 0
Tex-Oma Division Richardson Rockets Fort Worth Kickers Tulsa Renegades San Antonio Generals Oklahoma City Warriors Austin Sockadillos	16 16 16 16 16	10 11 8 8 7 5	6 5 8 8 9	40 30 39 32 29 37	27 18 28 29 40 42	33 26 28 28 25 31	97 92 76 72 67 63	0 1 1 2 0	2 1 1 0 0 2
Southeast Division Memphis Rogues Atlanta Quicksilver Arkansas Diamonds Nashville Metros Atlanta Express	16 16 16 16	12 9 8 7 4	4 7 8 9 12	31 41 30 30 20	36 31 30 35 40	30 35 26 23 19	98 89 76 63 47	2 0 0 1	0 0 1 0 2



1991 SISL PLAYOFFS

Quarterfinals

Memphis def. Atlanta Quicksilver (1-2, 2-0,1-0) Richardson def. Tulsa (3-0, 3-0) New Mexico 1, Colorado 0 (OT) Fort Worth def. El Paso (3-0, 2-3, 2-1)

Semifinals

New Mexico def. El Paso (0-1 (PK), 4-1, 3-0) Richardson 2, Fort Worth 1

Final

Richardson 3, New Mexico 0

1990 SISL STANDINGS

Western Conference	GP	w	L	GF	GA	PTS
Lubbock Lazers	14	11	3	52	28	101
Colorado Comets	14	12	2	38	17	100
Phoenix Hearts	14	8	6	39	29	76
Tucson Amigos	14	7	7	29	20	68
Albuquerque Gunners	14	3	11	17	51	35
Permian Basin Shooting Stars	14	2	12	20	43	31
Eastern Conference						
Tulsa Renegades	14	12	2	45	17	106
Austin Sockadillos	14	8	6	45	27	85
San Antonio Generals	14	10	4	38	25	85
Richardson Rockets	14	7	7	38	22	70
North Texas United	14	7	7	36	30	68
Arkansas Diamonds	14	6	8	26	34	60
Waco Kickers	14	1	13	9	54	15
Oklahoma City	6	1	5	7	25	13

1990 SISL PLAYOFFS

Quarterfinals

Colorado def. Lubbock (5-1, 5-2) Richardson def. Tulsa (1-2, 1-0, 3-1) Austin def. San Antonio (0-1, 4-1, 3-2) Tucson def. Phoenix (2-1, 2-1)

Semifinals

Richardson def. Austin (2-1, 5-1) Colorado def. Tucson (2-0, 1-0)

Final

Colorado declared champion on basis of having best overall record







2011 W-League Honors MVP: Scoring Champion: **Goal Scoring Champion:** Assist Champion: GAA Champion: Rookie of the Year: Defender of the Year: Goalkeeper of the Year: Coach of the Year: Executive of the Year:

Organization of the Year:

2010 W-League Honors Scoring Champion: Goal Scoring Champion: Assist Leader: GAA Champion: Rookie of the Year: Goalkeeper of the Year: Defender of the Year: Coach of the Year: Executive of the Year: Organization of the Year:

2009 W-League Honors Scoring Champion: Goal Scoring Champion: Assist Leader: GAA Champion: U19 Player of the Year: Goalkeeper of the Year:

Defender of the Year: Coach of the Year: Executive of the Year: Organization of the Year: 2008 W-League Honors

MVP: Scoring Champion: Goal Scoring Champion: Assist Leader: GAA Champion: U19 Player of the Year: Goalkeeper of the Year: Defender of the Year: Coach of the Year:

Executive of the Year:

Organization of the Year:

2007 W-League Honors MVP: Scoring Champion: **Goal Scoring Champion:** Assist Leader: GAA Champion:

U19 Player of the Year: Goalkeeper of the Year: Defender of the Year: Coach of the Year: Executive of the Year: Organization of the Year:

2006 W-League Honors MVP: Scoring Champion: **Goal Scoring Champion:** Assist Leader: Goalkeeper of the Year: U19 Player of the Year: Defender of the Year:

Organization of the Year: 2005 W-League Honors Scoring Champion: Goal Scoring Champion:

Coach of the Year:

Executive of the Year:

Melissa Dobbyn Rhian Wilkinson Kim Warner

Mallory Outerbridge Mallory Outerbridge Mallory Outerbridge Teresa Rynier Jasmine Phillips Sydney Leroux Amanda Fancher Cynthia Jacobo Dominic Oliveri

Kelly Parker

Kelly Parker

Kelly Parker

Sue Weber

Hubert Busby, Jr.

Lyndelle Phillips

Ottawa Ottawa Vancover Ottawa Santa Clarita Ottawa Tim Schweitzer Northern Virginia Majestics & D.C. United Women Ottawa Fury

Ottawa

Ottawa

Ottawa

Buffalo Buffalo Buffalo Veronica Boquete Buffalo Alyssa Whitehead Charlotte Rashidah Sherman New York Alyssa Whitehead Charlotte Long Island Vancouver New York

Vancouver

Hudson Valley

Jersey

Jersey

Jersey

Jersey

Atlanta

Toronto

Atlanta

Atlanta

Richmond

San Diego

Hampton Roads

Angelika Johansson Hudson Valley Laura Del Rio FC Indiana Laura Del Rio FC Indiana Monica Ocampo FC Indiana Shannon Lynn FC Indiana Chante Sandiford Washington Michelle Betos Atlanta Brittany Taylor Hudson Valley Fabien Cottin Quebec City John Pugh Ottawa

Sarah Steinmann Atlanta Sarah Steinmann Atlanta Sarah Steinmann Atlanta Laura Del Rio FC Indiana Valerie Henderson Pali Fortuna Velaj Connecticut Tampa Bay Mallori Lofton-Malachi Long Island Sue Weber Tony Anglin Atlanta Anton Maksimov FC Indiana Pali

Lara Dickenmann Lara Dickenmann Lara Dickenmann Lara Dickenmann Melanie Wilson Adrienne Ruhe Lischke Melanie Wilson Jaclyn Raveia Flio Bello Marcie Laumann

Kristi Swaving Michigan Kelly Shimmin Western Mass Kelly Shimmin Western Mass Keri Sarver Cleveland Justine Bernier Toronto Katie Schoenfer Western Mass Leslie Gaston Atlanta John Natale Western Mass Ethan Allen Charlotte Western Mass

> Detroit Ottawa Toronto

Assist Leader:

Goalkeeper of the Year: U19 Player of the Year: Defender of the Year: Coach of the Year: Executive of the Year: Organization of the Year:

2004 W-League Honors MVP: Scoring Champion: Goal Scoring Champion: Assist Leader: Goalkeeper of the Year: Rookie of the Year U19 Player of the Year: Defender of the Year: Coach of the Year: Executive of the Year: Organization of the Year:

2003 W-League Honors MVP: Scoring Champion: Goal Scoring Champion:

Assist Leader: Goalkeeper of the Year: Rookie of the Year:

Defender of the Year: Coach of the Year Executive of the Year: Organization of the Year:

2002 W-League Honors MVP: Scoring Champion: Goal Scoring Champion: Assist Leader Goalkeeper of the Year: Rookie of the Year: Defender of the Year: Coach of the Year: Executive of the Year: Organization of the Year:

2001 W-1 Honors MVP: Scoring Champion: Goal Scoring Champion: Assist Leader: GAA Champion: Goalkeeper of the Year: Rookie of the Year: Defender of the Year: Coach of the Year: Executive of the Year: Organization of the Year:

2001 W-2 Honors MVP: Scoring Champion: Goal Scoring Champion: Assist Leader: GAA Champion: Goalkeeper of the Year: Rookie of the Year Defender of the Year: Coach of the Year: Executive of the Year: Organization of the Year:

2000 W-1 Honors MVP: Scoring Champion: Goal Scoring Champion:

Assist Leader:

Kacey White Rhian Wilkinson Karina LeBlanc Melissa Dobbyn Cat Reddick Lee Horton Lisa Rosson-Medina

Kelly Parker Marinette Pichon Marinette Pichon Michelle French Leisha Alcia

Caitlin Munoz Nicole Krzysik Sasha Andrews Rene Tadal Laura Fedrigo

Phebe Trotman Jeanette Akerlund Kelly Parker Jeanette Akerlund Carrie Kveton Rhian Wilkinson Meredith Flaherty Stacey Stocco Fanta Cooper Mike Nesci John Pugh

Maribel Dominguez Maribel Dominguez Jessica Reifer Maribel Dominguez Kathy Hoverman Elizabeth Baidu Deanna Kreidel Emma Hayes Rick Kelsey

Tina Blaskovic Tina Blaskovic Tina Blaskovic Robyn Brady Michelle Gademans Angela Harrison Kelly Golebiowski Josha Krueger Peter Bradley Marcie Laumann

Missy Gregg Missy Gregg Missy Gregg Margaret Saurin Stephanie Weisenfeld Riki-Ann Serrins Katie Barnes Jen Davin Lee Horton Dennis Strickland

Kerry Connors

Charmaine Hooper

Charmaine Hooper

Margaret Tietjen

Angela Hucles

Nicole Roberts

Kim Yankowski

Memphis Memphis Chicago Northern Virginia Cincinnati Cincinnati Charlotte Kansas City Memphis

Memphis

Memphis .

Chicago Long Island Chicago Raleigh Raleigh

New Jersey Ottawa New Jersey Detroit New Jersey Charlotte Mile High New Jersey

Ottawa New Jersey W New Jersey W Seattle Ottawa Boston New Jersey LS Vancouver Rochester Detroit

Vancouver

Vancouver Ottawa Ottawa Ottawa Boston Ottawa Hampton Roads Boston Chicago Chicago Ottawa

Hampton Roads

Kansas City Kansas City New York Kansas City Hampton Roads No. Virginia Charlotte Long Island Arizona Charlotte

Toronto Toronto Toronto Toronto Vancouver **Boston** Hampton Roads **Boston Boston** Hampton Roads Boston

Boston Hampton Roads



Goalkeeper of the Year: Rookie of the Year: Defender of the Year: Coach of the Year: Executive of the Year: Organization of the Year: Daniele Dion Lisa Boggs Nel Fettig Phil Schools Kim Gamble Chicago Raleigh Raleigh Long Island Ottawa Long Island

Archie Moylan Courage Award

Marcie Lauman - Hampton Roads Piranhas

2000 W-2 Honors MVP-Scorer Champion: Goal Scoring Champion:

Assist Leader:

Noelle Meeke Noelle Meeke Noelle Meeke Rachel LeDuc Emma Mead Kara Bryan Amanda Matthews Daniele Dion Nkiru Okosieme Sue Woodson Hank Leung Tim & Marie Schweitzer

New York New York New York Springfield New Hampshire Indiana Springfield Chicago Charlotte Springfield Northern Virginia Northern Virginia

Charlotte

Defender of the Year: Coach of the Year: Executive of the Year: Organization of the Year: 1999 W-1 Honors

Scoring Champion:

Coach of the Year:

Assist Leader:

Goal Scoring Champion:

Goalkeeper of the Year:

Executive of the Year:

Organization of the Year:

MVP:

Goalkeeper of the Year:

Rookie of the Year:

Danielle Dion Kerry Gragg Kerry Gragg Kim Yankowski Danielle Dion Greg Muhr Maryanne Fitts

Chicago Atlanta Atlanta Raleigh Chicago Chicago NJ Lady Long Island

1999 W-2 Honors MVP. Scoring Champion: Goal Scoring Champion: Assist Leader Goalkeeper of the Year: Coach of the Year Executive of the Year: Organization of the Year: Joy Aschenbrener Jessica Reifer Jessica Reifer Noelle Meeke Julie Podhrasky Charlie Naimo David Bertram

Indiana New York New York New York North Texas C. Jersey Jacksonville Springfield

1998 W-1 Honors MVP-

Scoring Champion: Goal Scoring Champion: Assist Leader: Goalkeeper of the Year: Defender of the Year: Coach of the Year: Organization of the Year: Charmaine Hooper Charmaine Hooper Charmaine Hooper Kim Yankowski Kim Wyant Nel Fettin Bill Paladino

Chicago Chicago Chicago Raleigh Long Island Raleigh Raleigh Charlotte

1998 W-2 Honors MVP:

Scoring Champion: Goal Scoring Champion: Assist Leader: Goalkeeper of the Year: Defender of the Year: Coach of the Year: Organization of the Year: Jessica Reifer Nicki Kelly Kristen Kurzynowski Nickie Kelly Amy Pseja Ingrid Wagner Kim Shaw

New York New Jersey New Jersey New Jersey New Jersey Cleveland Cleveland Fort Collins

1997 W-League Honors MVP-

Scoring Champion: Goal Scoring Champion: Assist Leader Goalkeeper of the Year: Defender of the Year: Coach of the Year: Organization of the Year: Debbie Keller Jenny Crawford Jenny Crawford Pauline MacDonal Kim Wyant Dawn Crow Michael Sabatelle Rockford Atlanta Atlanta Atlanta Long Island Charlotte Atlanta Roston

1996 W-League Honors MVP:

Scoring Champion: Goal Scoring Champion: Assist Leader: Goalkeeper of the Year: Coach of the Year

Kristen Kurzyneowski Marci Miller Marci Miller Mikka Hansen Kim Wyant Carolyn Rice

Laurie Hill

Philadelphia Chicago Chicago Denver Long Island Maryland

1995 W-League Honors MVP-Scoring Champion:

Charmaine Hooper Goalkeeper of the Year: Kim Wyant Coach of the Year: Peter Collins Jr.

Southern Rockford Long Island Long Island





Vancouver Santa Clarita Vancouver

2011 W-League All-League	Team
G Cynthia Jacobo	Santa Clarita
D Sue Weber	Long Island
D Sasha Andrews	Pali -
D Amanda Fancher	Ottawa
D Christine Exeter	Toronto
M Tiffany Weimer	Vancouver
M Megan Tomlinson	Atlanta
M Jessica Shufelt	Ottawa
F Mallory Outerbridge	Ottawa
F Edite Fernandes	Santa Clarita
F Lindsey Horan	Colorado Rush

r Linusey Horan	Colorado Rusi
2011 W-League All-Easter G Ashley Baker D Sue Weber	n Conf. Team Atlanta Long Island
D Blakely Mattern D Ashley Swinehart D Marisa Abegg M Megan Tomlinson M Samantha Huecker M Brittany Persaud F Stephanie Goddard F Danielle Schulmann	Charlotte Charlotte D.C. United Atlanta Charlotte Dayton Virginia Beach North Jersey
F Tiffini Turpin	Atlanta

2011 W-League All-Central	
G Jasmine Phillips	Ottawa
D Amanda Fancher	Ottawa
D Christine Exeter	Toronto
D Courtney Maitland	Laval
D Myriam Bouchard	Quebec
M Jéssica Shufelt	Ottawa
M Erica Henderson	Rochester
M Samantha Valiant	Hamilton
F Mallor Outerbridge	Ottawa
F Veronique Laverdiere	Quebec
F Christabel Oduro	Hamilton

2011 W-League All-Weste G Cynthia Jacobo D Christie Shaner	Santa Clarita Pali
D Kelsey Hood	Vancouver
D Kensall VanDine	Santa Clarita
D Sasha Andrews	Pali
M Tiffany Weimer	Vancouver
M Rebekah Patrick	Colorado Force
M Sophie Reiser	Seattle
F Edite Fernandes	Santa Clarita
F Lindsey Horan F Sydney Leroux	Colorado Rush Vancouver

2010 W-League All-League 1 G Alyssa Whitehead D Sue Weber D Christie Shaner D Gabriella Toulouse D Sarah Wagenfuhr M Kelly Parker M Megan Tomlinson M Gabriela Demoner F Rashidah Sherman F Melissa Tancredi F Omolyn Davis	Charlotte Long Island Pali Washington Colorado Rusl Buffalo Atlanta Hudson Valley New York Vancouver Washington

	Omolyn Davis	Washington
G D D D D M M M F F F	10 W-League All-Eastern of Alyssa Whitehead Sue Weber Gabriella Toulouse Leigh Victory Jasmine Johnson Megan Tomlinson Gabriela Demoner Alicia Tirelli Rashidah Sherman Katie Ryan Omolyn Davis	Charlotte Long Island Washington North Jersey Tampa Bay Atlanta Hudson Valley Hudson Valley New York NJ Rangers Washington

2010 W-League All-Central Conf. Team						
G Justine Bernier	Toronto					
D Marie-Eve Nault	Ottawa					
D Aivi Luik	Ottawa					
D Pascale Pinard	Laval					
D Kim Brandao	Buffalo					
M Kelly Parker	Buffalo					
M Kara Kabellis	Chicago					
M Brooke Barbuto	Rochester					
F Jodie Taylor	Ottawa					
F Amber Hearn	Ottawa					
F Veronica Boquete	Buffalo					

. Voromou Boquoto	Banaio
2010 W-League All-Weste	ern Conf. Team
G Katie Hultin	Seattle
D Christie Shaner	Pali
D Sarah Wagenfuhr	Colorado Rush
D Martina Franko	Vancouver
D Robyn Gayle	Vancouver

M Justi Baumgardt-Yama M Sophie Schmidt M Cathrine Paaske-Sorei F Melissa Tancredi F Cherelle Khassal F Jodi-Ann Robinson	Vancouver
M Rosa Tantillo M Nikki Washington F Laura Del Rio F Amber Hearn	Atlanta Hudson Valley Ottawa Hudson Valley Chicago Seattle Buffalo Pali FC Indiana Ottawa
F Angelika Johansson 2009 All-Central Confere	

M M F	Gemma Davidson Michelle French Rosa Tantillo Nikki Washington Laura Del Rio Amber Hearn Angelika Johansson	Chicago Seattle Buffalo Pali FC Indiana Ottawa Hudson Valley	
20	09 All-Central Conferen	ce Team	
	Shannon Lynn	FC Indiana	
	Jenny Jeffers	Chicago	
D.	Ria Percival	Ottawa	
D	Ria Percival Clare Rustad	Toronto	
М	Gemma Davidson	Chicago	
	Jennifer Hance	Ottawa	
М	Fatima Leyva	FC Indiana	
М	Rosa Tantillo	Buffalo	
F	Laura Del Rio Amber Hearn	FC Indiana	
F	Amber Hearn	Ottawa	
F	Carolina Smith	Minnesota	
	2000 All F		

F Carolina Smith	Minnesota		
2009 All-Eastern Conference Team			
G Michelle Betos	Atlanta		
D Casey Brown	Boston		
D Ashleigh Gunning	Hudson Valley		
D Philisha Lewis	Tampa Bay		
D Brittany Taylor	Hudson Válley		
M Lindsay Ozimek	Charlotte		
M Christine Rife	Atlanta		
M Megan Tomlinson	Atlanta		
F Angelika Johansson	Hudson Valley		
F Jen Parsons	Washington		
F Brittany Tegeler	Washington		
2009 All-Western Conference Team			

G	Katie Hultin	Seattle
D	Jenea Gibbons	Los Angele
D	Kelli Smith	Seattle
D	Leah Tapscott	Pali
M	Michelle French	Seattle
M	Tobin Heath	Pali
M	Nikki Marshall	Colorado
M	Carmelina Moscato	Vancouver
M	Nikki Washington	Pali
	Iris Mora	Pali
F	Jodi Ann Robinson	Vancouver

•	oodi / tiiii i tobiiiooii	va.100avo.
20	08 W-League All-Leagu	e Team
G	Mallori Lofton-Malachi	Tampa Bay
D	Marie-Eve Nault	FC Indiana
D	Cindy Walsh	Laval
D	Sue Weber	Long Island
M	Chelsea Cline	Minnesota
M	Michelle French	Seattle
M	Lori Lindsey	Washington
M	Jill Oakes	Pali
F	Shay Powell	Ottawa
F	Sarah Steinmann	Atlanta
	Christie Welsh	Washington

F	Christie Welsh	Washingtor
GDDDMMMMFF	Julianne Sitch	nce Team Chicago Ottawa FC Indiana Laval Chicago Minnesota Toronto FC Indiana Toronto FC Indiana Ottawa
GDDDMMMM	108 All-Eastern Confere Mallori Lofton-Malachi Fanta Cooper Therese Luckner Sue Weber Stacey Bishop Lori Lindsey Tina Murphy Lyndsey Patterson Sarah Steinmann Fortuna Velaj Christie Welsh	nce Team Tampa Bay Jersey Boston Long Islanc Tampa Bay Washingtor Charlotte Atlanta Atlanta Connecticu Washingtor

Shay Powell	Ottawa
008 All-Eastern Confere Mallori Lofton-Mallachi Fanta Cooper Therese Luckner Sue Weber Stacey Bishop Lori Lindsey Tina Murphy Lyndsey Patterson Sarah Steinmann Fortuna Velaj Christie Welsh	Tampa Bay Jersey Boston Long Island Tampa Bay Washington Charlotte Atlanta Atlanta Connecticut Washington

2008 All-Western Conference Team G Valerie Henderson D Kendall Fletcher Pali Pali

	Amy Lepelidet	Pall
	Afton Sauer	Real Colorado
D	Katrin Schmidt	Vancouver
	Michelle French	Seattle
	Katie Hooker	Real Colorado
M	Jill Oakes	Pali
	Danesha Adams	Pali
	Katie Erikkson	Fort Collins
F	Tiffeny Milbrett	Vancouver

000714/1

20	07 W-League All-Leagu	e Team
	Melanie Wilson	Atlanta
D	Francesca DeCristoforo	Long Island
	Lisa Gomez	San Diego
	Jaclyn Raveia	Richmond
M	Formiga	Jersey
	Lori Lindsay	Washington
М	Tina Murphy	Charlotte
M	Kelly Parker Lara Dickenmann	Ottawa
F	Lara Dickenmann	Jersey
F	Tiffeny Milbrett	Vancouver
F	Jen Parsons	Richmond

2007 All-Central Confer	ence Team
G Melanie Wilson	Atlanta
D Rhonda Jones	Cocoa
D Krystle Kallman	Minnesota
D Jaclyn Raveia	Richmond
M Amanda Cinalli	Cleveland
M Lauren Hill	Michigan
M Tara Minnax	Atlanta
M Tina Murphy	Charlotte
F Christine Latham	Atlanta
F Darcel Mollon	Charlotte
F Jen Parsons	Richmond

2007 All-Eastern Conference Team

G	Robin Jones	New Jersey
D	Francesca DeCristoforo	Long island
D	Nikki Krzysik	Jersey
	Lexi Marton	Toronto
M	Ashley Banks	Northern Virginia
M	Formiga	Jersey
M	Lori Lindsay	Washington
M	Kelly Parker	Ottawa
F	Ali Ándrzejeski	Washington
F	Lara Dickénmann	Jersey
F	Adrienne Ruhe Lischke	Toronto

2007 All-Western Conference Team		
G Sophia Perez	San Diego	
D Lisa Gomez	San Diego	
D Jill Oakes	Vancouver	
D Afton Sauer	Real Colorado	
M Katie Antongiovanni	Mile High	
M Michelle French	Seattle	
M Kaitlin Miyake	San Diego	
M Sophie Schmidt	Vancouver	
F Tiffeny Milbrett	Vancouver	
F Lyndsey Patterson	Seattle	
F Julie Williford	Fort Collins	

	06 W-League All-Leagu	e Team
G	Justine Bernier	Toronto Lady
	Leslie Gaston	Atlanta
D	Holly Gault	Minnesota
	Beth McNamara	New Jersey
M	Michelle French	Seattle Sounders
M	Formiga	New Jersey
M	Diana Matheson	Ottawa Fury
M	Ashley Swinehart	Charlotte Lady
F	Kelly Shimmin	Western Mass
F	Christine Sinclair	Vancouver
F	Kristi Swaving	Michigan
	•	•

2006 All-Central Conference Team									
G Erin Switalski	Cocoa								
D Leslie Gaston	Atlanta								
D Holly Gault	Minnesota								
D Claire Sykes	Cocoa								
M Jen Buczkowski	Chicago								
M Tina Murphy	Charlotte								
M Ashley Swinehart	Charlotte								
M Sandra Anger	Richmond								
F Jennifer Parsons	Richmond								
F Kristi Swaving	Michigan								
F Darcel Mollon	Charlotte								

2006 All-Eastern Conference Team

1010110
New Jersey
Ottawa
Western Mass



Lara Dickenmann Diana Matheson Angela Hucles Kelly Shimmin Formiga Katie Schoepfer Lisa Stoia

F

New Jersey Ottawa Boston Western Mass New Jersey Western Mass Boston

Vancouver Vancouver

Toronto

2006 All-Western Conference Team Erin McLeod Katie Miyake Vancouver San Diego GD Raydan Phillips Katherine Reynolds Mile High Seattle Andrea Neil Vancouver Michelle French Seattle Malia Arrant Seattle Katie Antongiovanni Mile High

Christine Sinclair Tiffeny Milbrett Ymara Guante Mile High 2005 W-League All-League Team G Karina LeBlanc New Je D Angela Donato London New Jersey London Keeley Dowling Cat Reddick Charlotte New Jersey Katie Antongiovanni Kelly Parker Melissa Tancredi Mile High Ottawa M Atlanta Kacey White New Jersey Melissa Dobbyn Detroit

Kelly Wilson Charlotte 2005 All-Central Conference Team Kathryn Cumming Angela Donato Keeley Dowling GDD Detroit London Charlotte Heather Mitts Cassie Barbaresi Marci Miller Melissa Tancredi Claire Ward Melissa Dobbyn

DDD

M

М

Detroit Central Florida Charlotte Danielle Fotopoulos 2004 W-League All-League Team Leisha Alcia Ottawa Sasha Andrews Thori Bryan Fanta Cooper Vancouver Carolina Chicago New Jersey W Anne Makinen Lindsay Browne Michelle French Asheville Seattle Kelly Smith Kelly Parker Marinette Pichon New Jersey W

Central Florida Bradenton

Atlanta

Atlanta

Fort Wayne

Ottawa New Jersey W Ashley Swinehart Charlotte 2004 All-Central Conference Team G Cindy Bennett D Thori Bryan D Fanta Cooper Hampton Roads Carolina Chicago Jaclyn Raveia Lindsay Browne Kendall Fletcher Hampton Roads Asheville Splash D M M Carolina Lindsay Vanderspiegel Hampton Roads Jennifer Walz Tina Murphy M F Fort Wayne Charlotte Ashley Swinehart Amy Warner Charlotte

2004 All-Eastern Conference Team G Leisha Alcia Ottawa

Nicole Krzysik Anne Makinen

Jen Tietjen-Prozzo Kat Lindner ח M Kelly Smith Stacey Stocco Amy Walsh Caitlin Munoz M

D D M

М

M

Kelly Parker Marinette Pichon Ottawa New Jersey W

New Jersey LS New Jersey W

Western Mass

Western Mass

New Jersey W

Boston

Montreal

2004 All-Western Conference Team G Erin McLeod D Sasha Andrews Vancouver Vancouver Amy Apps Kaitlyn Miyake Katie Antongiovanni Vancouver Seattle Mile High Michelle French Seattle Monique Gjini Andrea Neil Edmonton Vancouver Amber Allen Vancouver Martina Franko Brenda Mueller Vancouver Seattle

Kim Warner

2011 Scoring Leaders
Rank Points GP Player Name Mallory Outerbridge Stephanie Goddard 37 Sydney Leroux Edite Fernandes Jessica Shufelt 24 23 20 11 12 11 5 67 18 Tiffany Weimer 17 17 17 9 10 10 Kaila Sciascia Mandi Back Brooke DeRosa 10 12 10 Rashidah Sherman Veronique Layerdiere 16 14 14 12 13 Lindsey Horan 10 Catherine Charron-Delage Tiffini Turpin Adreanne Gagne Sophie Reiser Megan Tomlinson 14 13 11 7 17 11 Lydia Hastings 13 Elizabeth Hansen

oring andare

2011 Goal Se Rank Goals Player Name Mallory Outerbridge Stephanie Goddard GF 12 ż 11 11 Sydney Leroux Jessica Shufelt 4 9 12 **Ekite Fernandes** 6 8 7 7 7 9 Kaila Sciascia Lindsey Horan Rashidah Sherman 2 10 Adreanne Gagne Sophie Reiser Veronique Layerdiere Tiffany Weimer

Team Ottawa Virginia Beach Vancouver Santa Clarita Ottawa Vancouver Long Isand Dayton Long Island New York Quebec City Colorado Rush Laval Atlanta Quebec City Seattle Atlanta

Ottawa

Victoria

Team Ottawa Virginia Beach Vancouver Ottawa Santa Clarita Long Island Colorado Rush New York Quebec City Seattle Quebec City Vancouvei

Fort Wayne

2011 Assist Leader Rank Assists GP Player Name Team Ottawa Long Island Santa Clarita 8 12 Teresa Rynier Brooke DeRosa Stacey Rodwell Mandi Back 3 10 6 5 5 5 10 Dayton Santa Clarita Edite Fernandes 12 Alyssa Lagonia Ottawa 12 13 8 Jessica Price Pali 5544 Carolina Pattersaon Vancouver Sade Ayinde 9 Long Island 89 Justi Baumgardt-Yamada Emily Kittelson Seattle Virginia Beach NJ Wildcats Anglea DeSumma Tiffany Weimer 4 10 Vancouver

2011	Goalkee	pina	Leaders	
	GAAs	'GP	Player Name	Team
1	0.526	11	Jasmine Phillips	Ottawa
2	0.590	9	Ashley Baker	Atlanta
3	0.644	9	Carolina Williams	NJ Wildcats
4	0.737	9	Jaclyn Dunnett	Vancouver
5	0.750	12	Anna Maria Picarelli	Pali
6	0.758	8	Alyssa Whitehead	Charlotte
7	0.857	14	Cynthia Jacobo	Santa Clarita
8	1.000	7	Didi Haracic	D.C. United
9	1.307	13	Krissy Tribbett	Colorado Rush
10	1.333	14	Elizabeth Ruiz	Seattle

*minimum 550 minutes played



2011 W-LEAGUE STANDINGS

CENTRAL CONFERENCE Great Lakes Division Ottawa Fury Laval Comets Quebec City Amiral Toronto Lady Lynx Hamilton FC Rage Rochester Ravens London Gryphons	GP 12 12 12 12 12 12 12	W 12 6 6 3 2	L 0 4 5 5 7 6 8	T 0 2 1 1 2 4 3	GF 43 21 23 23 16 12	GA 5 20 19 19 22 23 30	Pts 36 20 19 17 11 10 6
EASTERN CONFERENCE Atlantic Division "Atlanta Silverbacks (-1) Charlotte Lady Eagles Dayton Dutch Lions Virginia Beach Piranhas Fredericksburg Impact Northern Virginia Majestics	GP 10 10 10 10 10	W 9 6 5 2 0	L 1 2 3 5 7 9	T 0 2 2 0 1	GF 25 17 23 23 10 4	GA 5 6 16 21 29 25	Pts 26 20 17 15 7
Northeast Division Long Island Rough Riders *New Jersey Wildcats (-1) DC United Women North Jersey Valkyries New York Magic *New Jersey Rangers (-1)	GP 10 10 10 10 10	W 7 6 5 3 0	1 1 3 4 6 9	T 2 3 2 3 1 1	GF 30 15 15 15 14 4	GA 7 8 9 14 22 33	Pts 23 20 17 12 10 0
WESTERN CONFERENCE	GP	w	L	т	GF	GA	Pts
Santa Clarita Blue Heat Vancouver Whitecaps FC Pali Blues Colorado Rush Seattle Sounders Women LA Strikers Colorado Force	14 14 14 14 14 14 14	8 8 7 6 5 4 3	1 2 1 5 5 9	5 4 6 3 4 1 2	30 27 20 19 19 17 16	12 14 10 18 19 31 25	29 28 27 21 19 13

14 1 10 3 13 32

6

Victoria Highlanders *Deducted points

2011 W-LEAGUE PLAYOFFS

CENTRAL CONFERENCE

Semifinals

Ottawa Fury 4, Toronto Lady Lynx 0 Quebec City Amiral 3, Laval Comets 1

Ottawa Fury 6, Quebec City Amiral

EASTERN CONFERENCE

Semifinals

Charlotte Lady Eagles 2, Long Island Rough Riders 1 Atlanta Silverbacks 3, New Jersey Wildcats 2

Atlanta Silverbacks 1, Charlotte Lady Eagles 0

WESTERN CONFERENCE

Vancouver Whitecaps FC 4, Santa Clarita Blue Heat 3

W-LEAGUE SEMIFINALS

Atlanta Silverbacks 3, Vancouver Whitecaps 1 Ottawa Fury 3, Seattle Sounders Women 2

W-LEAGUE CHAMPIONSHIP

Atlanta Silverbacks 6, Ottawa Fury 1

2010 W-LEAGUE STANDINGS

Central Conference Great Lakes Division Ottawa Fury Toronto Lady Lynx Laval Comets Quebec City Amiral Rochester Ravens Hamilton FC Rage	Pts 27 24 21 20 7 3	GP 12 12 12 12 12 12	W 8 7 6 6 2 1	L 1 2 3 4 9	T 3 3 3 2 1 0	GF 25 15 17 16 8	GA 5 6 10 12 24 29
Midwest Division Buffalo Flash Chicago Red Eleven Kalamazoo Outrage Cleveland Internationals London Gryphons	Pts 32 26 13 10 5	GP 12 12 12 12 12	W 10 8 4 3 1	L 0 2 7 8 9	T 2 2 1 1 2	GF 48 32 18 16 7	GA 5 8 26 39 43
Eastern Conference Atlantic Division Atlanta Silverbacks Charlotte Lady Eagles Tampa Bay Hellenic Hampton Rds. Piranhas No. Virginia Majestics	Pts 22 17 16 8 6	GP 10 10 10 10	W 7 5 5 2 2 2	L 2 3 4 6 8	T 1 2 1 2 0	GF 22 15 12 7 6	GA 7 4 13 21 25
Northeast Division Hudson Valley Quickstrike Washington FC New Jersey Wildcats LI Rough Riders NJ Rangers New York Magic North Jersey Valkyries	Pts 33 31 22 21 12 9	GP 12 12 12 12 12 12 12	W 11 10 7 7 4 3 0	L 1 1 4 5 8 9 12	T 0 1 1 0 0 0	GF 26 29 22 23 16 23 5	9 7 16 14 30 30 30
Western Conference Vancouver Whitecaps Pail Blues Seattle Sounders Colorado Rush Santa Clarita Blue Heat "Colorado Force (-4)	Pts 22 12 12 12 12 7	GP 10 10 10 10 10	W 6 3 2 2 2 2	L 0 4 2 2 6 3	T 4 3 6 6 2 5	GF 20 16 12 10 6 11	GA 9 14 12 12 16 12

*Deducted points

2010 W-LEAGUE PLAYOFF5

Central Conference Conference Playoffs

Divisional Rd - July 21 Laval 0 :: 2 Toronto Semifinals - July 24
Toronto 0 :: 3 Buffalo
Chicago 0 :: 2 Ottawa

Final - July 25 Ottawa 0 :: 1 Buffalo

Eastern Conference

Semifinals - July 23 (Atlanta)
New Jersey 1 :: 5 Atlanta
Charlotte 3 :: 2 Washington
Final - July 24
Charlotte 0 :: 1 Atlanta

Western Conference

Final - July 24

Pali 1 :: 2 Vancouver

W-League Semifinals July 29 - Santa Clarita Atlanta 1 :: 3 Buffalo Vancouver 3 :: Husdon Valley 1

Third Place

July 31

Atlanta

W-League Championship

July 31 Vancouver 1 :: 3 Buffalo



2009 W-LEAGUE STANDINGS

Central Conference							
Great Lakes Division	Pts	GP	w	L	т	GF	GA
Ottawa Furv	35	14	11	1	2	40	9
Buffalo Flash	30	14	9	2	3	40	10
Quebec City Amiral	28	14	9	4	1	29	17
Laval Comets	22	14	7	6	1	22	16
Toronto Lady Lynx	22	14	6	4	4	25	17
London Gryphons	11	14	3	9	2	23	33
Hamilton Avalanche	11	14	3	9	2	14	35
Rochester Ravens	1	14	0	13	1	5	61
Midwest Division	Pts	GP	W	L	Т	GF	GA
FC Indiana Lionesses	32	12	10	0	2	63	2
Chicago Red Eleven	31	12	10	1	1	37	6
Minnesota Lightning	23	12 12	7	3	2	37	11 28
Cleveland Internationals Fort Wayne Fever	14 11	12	4	6 7	2	15 19	40
Kalamazoo Outrage	8	12	2	8	2	11	39
West Michigan Firewomen	1	12	0	11	1	5	61
Eastern Conference		12	U			3	01
Atlantic Division	Pts	GP	w	L	т	GF	GA
Atlanta Silverbacks	31	12	10	1	i	24	3
Tampa Bay Hellenic	27	12	8	i	3	24	7
Charlotte Lady Eagles	21	12	6	3	3	19	13
Hampton Roads Piranhas	18	12	6	6	0	24	18
Cary Lady Clarets	16	12	5	6	1	24	23
Northern Virginia Majestics	4	12	1	10	1	3	21
Richmond Kickers Destiny	4	12	1	10	1	8	41
Northeast Division	Pts	GP	w	L	Т	GF	GA
Hudson Valley Quickstrike Lady Blues	38	14	12	0	2	40	9
Washington Freedom	37	14	12	1	1	49	9
Boston Renegades	25	14	7	3	4	35	16
New Jersey Wildcats	22	14	7	6	1	17	21 26
Long Island Rough Riders Connecticut Passion (-3)	19 8	14 14	6 3	7 9	1 2	28 18	33
New York Magic	6	14	1	10	3	8	33 45
Western Mass Lady Pioneers (-3)		14	i	13	0	8	44
Western Conference	Pts	GP	w	L	Ť	GF	GA
Pali Blues	30	12	9	0	3	26	9
Colorado Force	18	12	4	2	6	16	13
Seattle Sounders	15	12	3	3	6	12	15
Real Colorado Cougars	15	12	4	5	3	16	15
Vancouver Whitecaps	14	12	3	4	5	15	19
Ventura County Fusion	10	12	2	6	4	13	22

^{*} Deducted points for use of ineligible/illegal player(s)

2009 W-LEAGUE PLAYOFFS

Central Conference

July 22 Divisional Round Buffalo 5 :: 0 Quebec City

Conference Semifinals (Lafayette, Ind.)

July 24 Indiana 3 :: 0 Buffalo Ottawa 4 :: 2 Chicago

Conference Final July 26 Ottawa 2 :: 1 Indiana

Eastern Conference

Conference Semifinals (Atlanta, Ga.) July 24

Washington 2 :: 1 Tampa Bay Charlotte 2 :: 1 Atlanta

Conference Final

July 25 Washington 2 :: Charlotte 1

Western Conference

Conference Final (Los Angeles)

July 25 Pali 5 :: 2 Colorado Force

W-League Championships Semifinals

July 31 (Newburgh, N.Y.)
Pali 4 :: 0 Hudson Valley
August 1 (Germantown, Md.)
Washington 0 (3) :: SO :: 0 (1) Ottawa

Final

August 7 (Germantown, Md.) Pali 2 :: 1 Washington

2008 W-LEAGUE STANDINGS

Central Conference	ъ.				-	٥-	•
Midwest Division	Pts 40	GP 14	W	L	T 1	GF 67	GA
FC Indiana Lionesses	33	14	13 11	0 3			3 9
Chicago Gaels Minnesota Lightning	29	14	9	3	0	39 32	19
Cleveland Internationals	26	14	8	4	2	31	23
Michigan Hawks	13	14	4	9	1	12	33
Kalamazoo Outrage	8	14	2	10	2	6	36
Fort Wayne Fever	7	13	2	10	1	16	39
West Michigan Firewomen	4	13	1	11	i	11	52
Northern Division	Pts	GP	w	i.	Ť	GF	GA
Ottawa Fury	39	14	13	1	Ö	51	7
Toronto Lady Lynx	34	14	11	2	1	40	14
Laval Comets	28	14	9	4	i	39	17
Rochester Rhinos	20	14	6	6	2	18	33
Hamilton Avalanche	18	14	5	6	3	19	21
Western Mass Lady Pioneers	11	14	3	9	2	18	34
London Gryphons	11	14	3	9	2	15	35
Vermont Lady Voltage	1	14	ō	13	1	5	44
Eastern Conference							
Atlantic Division	Pts	GP	w	L	Т	GF	GA
Atlanta Silverbacks	40	14	13	0	1	50	6
Charlotte Lady Eagles	34	14	11	2	1	44	13
Tampa Bay Hellenic	26	14	8	4	2	27	16
Hampton Roads Piranhas	22	14	7	6	1	28	19
Carolina RailHawks	22	14	7	6	1	22	19
Richmond Kickers Destiny	18	14	6	8	0	18	28
Carolina Dynamo	14	14	4	8	2	23	30
Bradenton Athletics	6	14	2	12	0	11	52
West Virginia Illusion	3	14	1	13	0	6	46
Northeast Division	Pts	GP	w	L	Т	GF	GA
Washington Freedom	35	14	11	1	2	32	7
Long Island Rough Riders	29	14	9	3	2	28	13
Boston Renegades	29	14	9	3	2	32	12
Jersey Sky Blue	26	14	8	4	2	14	10
Connecticut Passion	23	14	7	5	2	24	23
Northern Virginia Majestics	14 13	14 14	3	6 7	5 4	17 14	23 23
New York Magic	8	14	2	10	2	17	35
New Jersey Wildcats Fredericksburg Lady Gunners	1	14	0	13	1	5	37
Western Conference	,	14	U	13	'	5	31
western Conference	Pts	GP	w	L	т	GF	GA
Pali Blues	36	12	12	ō	Ö	39	4
Vancouver Whitecaps	24	12	7	2	3	21	18
Seattle Sounders	19	12	5	3	4	19	11
Real Colorado Cougars	18	12	5	4	3	15	19
Fort Collins Force	12	12	3	6	3	15	19
Lan America Lancada	_	40		_		44	

12

2008 W-LEAGUE PLAYOFF5

Central Conference

Los Angeles Legends

Ventura County Fusion

Conference Playoffs
Divisional Rd - July 23
Laval 2 :: 0 Toronto
Semifinals - July 25 (Indiana)
Laval 1 :: 5 FC Indiana
Chicago 2 :: 3 Ottawa
Final - July 27
Ottawa 3 :: OT :: 4 FC Indiana

Eastern Conference
Divisional Rd - July 23
Boston 0 :: 1 Long Island
Semifinals - July 25 (Atlanta)
Long Island 0 :: 1 Atlanta

Charlotte 5 :: OT :: 5 Washington Final - July 26 Washington 2 :: OT :: 1 Atlanta

Western Conference Final - July 26 Seattle 1 :: 0 Vancouver

W-League Semifinals July 31 - Virginia Beach Seattle 0 :: 1 FC Indiana

Washington 0 :: 2 Pali Third Place August 2

Seattle 0 :: 2 Washington
W-League Championship

August 2 FC Indiana 1 :: 2 Pali



2007 W-LEAGUE STANDINGS

Central Conference Atlantic Division Atlanta Silverbacks Richmond Kickers Destiny Charlotte Lady Eagles Cocoa Expos Hampton Roads Piranhas Bradenton Athletics Fredericksburg Lady Gunners Midwest Division Minnesota Lightning Michigan Hawks Cleveland Internationals Chicago Gaels London Gryphons Fort Wayne Fever West Michigan Firewomen Eastern Conference	Pts 28 28 26 18 7 4 4 Pts 31 25 24 22 12 5 4	GP 12 12 12 11 11 11 11 6P 12 12 12 12 12	W 9 9 8 5 2 1 1 W 10 8 8 7 4 1 1	L 2223 8 9 9 L 13 4 4 8 9 10	T 1 1 2 3 1 1 1 T 1 0 1 0 2 1	GF 25 25 31 20 9 6 GF 27 27 30 39 19 8 7	GA 10 10 10 8 22 33 GA 8 13 16 17 41 27 35
Eastern Conference Northeast Division Washington Freedom Jersey Sky Bilue Northern Virginia Algestics Boston Renegades New Jersey Wildcats Long Island Rough Riders New York Magic Western Mass Lady Pioneers	Pts 37 36 22 21 19 17 6 4	GP 14 14 14 14 14 14 14	W 12 12 7 7 5 5 1	L 1 2 6 7 5 7 10 12	T 1 0 1 0 4 2 3 1	GF 48 48 28 19 16 20 8	GA 10 6 26 31 13 24 32 54
Northern Division Ottawa Fury Toronto Lady Lynx Laval Comets Rochester Raging Rhinos Hamilton Avalanche Vermont Lady Voltage	Pts 34 23 22 15 6	GP 12 12 12 12 12 12	W 11 7 7 5 2 2	L 0 3 4 7 10	T 1 2 1 0 0	GF 47 29 35 21 11 9	9 16 10 28 42 47
Western Conference San Diego Sunwaves Seattle Sounders Vancouver Whitecaps Fort Collins Force Mile High Edge Real Colorado Cougars	Pts 25 22 21 13 11	GP 12 12 12 12 12 12	8 7 6 4 3 3	L 3 4 3 7 7	T 1 1 3 1 2 2	28 21 24 18 16 11	12 14 17 31 26 18

2007 W-LEAGUE PLAYOFFS

Central Conference

Conference Playoffs Semifinals - July 27 (Minnesota) Michigan 0 :: 4 Atlanta

Richmond 2 :: OT :: 4 Minnesota Final - July 28 Atlanta 5 :: 2 Minnesota

Eastern Conference Divisional Playoffs

Northern Division - July 25

Laval 1 :: 3 Toronto Northeast Division - July 25 Northern Virginia 1 :: 3 Jersey

Conference Playoffs

Semifinals - July 28 (Ottawa) Toronto 1 :: 6 Washington

Jersey 0 :: 4 Ottawa

Final - July 29

Washington 1 :: 0 Ottawa

Western Conference

Final - July 30 (San Diego) Seattle 2 :: 1 San Diego

W-League Semifinals August 3 - Rochester, NY Seattle 1 :: 4 Atlanta

Rochester 0 :: 3 Washington Third Place

August 5

Rochester 1 :: 2 Seattle

W-League Championship August 5 - Rochester, NY

Atlanta 1 :: 3 Washington

2006 W-LEAGUE STANDINGS

Central Conference							
Atlantic Division	Pts	GP	w	L	Т	GF	GA
Charlotte Lady Eagles	30	14	10	4	0	32	14
Richmond Kickers Destiny	28	14	9	4	1	31	13
Cocoa Expos	28	14	9	4	1	17	16
Central Florida Krush	23	14	7	5	2	25	21
Atlanta Silverbacks	19	14	6	7	1	23	17
Hampton Roads Piranhas	16	14	5	8	1	18	28
Bradenton Athletics	11	14	2	7	5	12	27
Carolina Dynamo Women	6	14	1	10	3	7	29
Midwest Division	Pts	GP	W	L	Т	GF	GΑ
Michigan Hawks	32	14	10	2	2	41	13
Minnesota Lightning	29	14	9	3	2	34	19
Cleveland Internationals	28	14	9	4	1	36	22
Chicago Gaels	24	14	7	4	3	29	19
Cincinnati Ladyhawks	18	14	5	6	3	33	33
London Gryphons	13 11	14	4	9	1	28	45
Fort Wayne Fever		14	3	9	2	16	37
West Michigan Firewomen	6	14	2	12	U	9	38
Eastern Conference					_		
Northeast Division	Pts	GP 14	w	ř	Ţ	GF	GA
New Jersey Wildcats	42 31	14	14 10	0	0	61 43	3 10
Western Mass Lady Pioneers	29	14	9	3	2	52	16
Boston Renegades Long Island Lady Riders	23	14	7	5	2	28	17
Northern Virginia Majestics	15	14	5	9	0	28	28
New York Magic	14	14	4	8	2	20	26
South Jersey Banshees	7	14	2	11	1	10	50
New Hampshire Lady Phantoms	2	14	ō	12	2	4	96
Northern Division	Pts	ĠP	w	ï	Ŧ	GF	ĞĀ
Ottawa Fury	31	12	10	1	1	38	7
Toronto Lady Lynx	25	12	7	1	4	37	4
Laval Comets	21	12	6	3	3	30	13
Hamilton Avalanche	19	12	6	5	1	20	25
Vermont Lady Voltage	13	12	4	7	1	12	24
Rochester Raging Rhinos	12	12	4	8	0	22	30
Sudbury Canadians	0	12	0	12	0	2	58
Western Conference	Pts	GP	w	L	Т	GF	GA
Vancouver Whitecaps	34	12	11	0	1	38	7
Seattle Sounders	40	12	5	4	3	21	40
	18						18
Mile High Edge	14	12	4	6	2	22	23
Real Colorado Cougars	14 14	12 12	4	6 4	3 2 5	22 25	23 27
Mile High Edge Real Colorado Cougars Fort Collins Force San Diego Gauchos Women	14	12	4	6	2 5 2	22	23

2006 W-LEAGUE PLAYOFFS

Central Conference Conference Playoffs

Semifinals - July 28 (Charlotte) Richmond 2 :: 0 Michigan Minnesota (4) 1 :: PK :: 1 (5) Charlotte Final - July 31

Richmond 0 :: 1 Charlotte

Eastern Conference Divisional Playoffs

Northern Division - July 26

Toronto 2 :: 3 Ottawa

Northeast Division - July 26

Long Island 1 :: 0 Boston
Northern Virginia 0 :: 1 Long Island
Conference Playoffs

Semifinals - July 29 (New Jersey) Western Mass 0 :: 3 Ottawa

Long Island 2 :: OT :: 3 New Jersey

Final - July 30 Ottawa 3 :: 2 New Jersey

Western Conference

Final - July 30 (Seattle) Mile High 0 :: 1 Seattle

W-League Semifinals August 4 - Vancouver, BC

Charlotte 1 :: 2 Ottawa Seattle 0 :: 5 Vancouver

Third Place August 6

Seattle 1 :: 0 Charlotte

W-League Championship

August 6 Ottawa 0 :: 3 Vancouver

VAN: Sinclair (Milbrett) 33 VAN: Franko 45

VAN: Andrews (Franko) 74



2005 W-LEAGUE STANDINGS

Central Conference Atlantic Division Charlotte Lady Eagles Central Florida Krush Atlanta Silverbacks Richmond Kickers Destiny Hampton Roads Piranhas Northern Virginia Majestics Bradenton Athletics Carolina Dynamo Midwest Division Detroit Jaguars Cleveland Internationals London Gryphons Cincinnat Ladyhawks Fort Wayne Fever Chicago Gaels West Michigan Firewomen	Pts 34 33 25 18 15 5 Pts 33 27 26 19 15 14 10	GP 14 14 14 14 14 14 GP 14 14 14 14 14	W 11 11 8 6 5 5 4 1 W 11 9 8 6 5 4 3	L 2 3 5 8 6 9 7 11 L 3 5 4 7 9 8 10	T 1 0 1 0 3 0 3 2 T 0 0 2 1 0 2 1	GF 37 32 30 20 28 22 10 GF 38 36 31 33 24 27 21	GA 11 13 20 23 29 33 25 37 GA 13 40 36 38 45
Eastern Conference Northeast Division New Jersey Wildcats Boston Renegades Long Island Lady Riders Western Mass Lady Pioneers New York Magic New Hampshire Lady Phantoms (-3) South Jersey Banshees Northern Division Ottawa Fury Women Toronto Lady Lynx Vermont Lady Voltage Sudbury Canadians Rochester Ravens Western Conference Vancouver Whitecaps Arizona Heatwave Mile High Mustangs Denver Lady Cougars Seattle Sounders Fort Collins Force San Diego Gauchos	Pts 399 224 222 16 6 3 Pts 39 33 21 9 9 Pts 39 31 30 22 16 7 0	GP 14 14 14 14 14 14 14 14 14 14 14 14 14	W 13 9 8 7 5 3 1 W 13 11 7 3 3 W 13 10 10 7 5 2 0	L 1 5 6 6 8 8 11 13 7 11 11 L 1 3 4 6 8 8 11 14	T 0 0 0 0 1 1 0 0 0 T 0 0 1 1 1 0 0 1 1 1 0 0	GF 57 43 24 17 19 14 6 GF 64 44 21 15 40 40 26 25 13 4	GA 2 233 14 16 26 56 57 GA 7 16 21 50 50 GA 4 17 20 24 27 44 59

2005 W-LEAGUE PLAYOFFS

Central Conference Conference Playoffs Semifinals - July 30 (Cincinnati) Central Florida 3 :: 2 Detroit Cleveland 2 :: 6 Charlotte Final - July 31 Central Florida 1 :: 0 Charlotte **Fastern Conference** Divisional Playoffs Northern Division - July 27 Nortnern Division - July 27 Vermont 0: 6 Toronto Northeast Division - July 27 Western Mass 1:: 3 Long Island New York 0:: 4 Boston Conference Playoffs Semifinals - July 30 (Ottawa) Boston 1:: 2 Toronto Long Island 1 :: 5 Ottawa Final - July 31
Toronto 0 :: 2 Ottawa Western Conference Final - July 30 (Vancouver) Arizona 0 :: 4 Vancouver W-League Semifinals August 5 - Trenton, New Jersey Vancouver 1 :: 2 New Jersey Central Florida 1 :: 2 Ottawa Third Place August 7 Central Florida 1 :: 3 Vancouver

W-League Championship August 7 Ottawa 0 :: 3 New Jersey NJ: Unitt (Welsh) 13 NJ: White (penalty) 62 NJ: O'Reilly (White) 70

2004 W-LEAGUE STANDINGS

EUU4 W-LEAGUE 3	I A	ADII	VU3				
Central Conference Atlantic Division Hampton Roads Piranhas Charlotte Lady Eagles Asheville Splash Richmond Kickers Destiny Carolina Dynamo Women	Pts 37 34 24 17 16	GP 14 14 14 14	W 12 11 7 5	L 1 2 4 7 8	T 1 1 3 2 1	GF 30 45 32 32 24	GA 8 16 13 29 35
Northern Virginia Majestics Bradenton Athletics Midwest Division	7 7	14 14	2	11 11	1	17 18	44 53
Chicago Cobras Fort Wayne Fever Women Detroit Jaguars Cleveland Internationals Women Cincinnati Ladyhawks Windy City Bluez West Michigan Edge Women London Gryphons St Louis Archers	37 31 24 21 12 12 3 3	13 13 13 13 13 13 13 2	12 10 8 7 4 4 1 1	0 2 5 6 9 12 2	1 1 0 0 0 0 0 0	42 48 33 27 14 21 6 4	12 16 18 16 28 39 36 16
Eastern Conference New England Division Boston Renegades Western Mass Lady Pioneers New Hampshire Lady Phantoms Rhode Island Lady Stingrays North Central Division	Pts 30 21 9 6	GP 14 14 14 14	W 10 7 3 2	L 4 7 11 12	T 0 0 0 0	GF 56 30 13 10	GA 28 23 40 68
Ottawa Fury Montreal Xtreme Rochester Ravens Toronto Inferno Sudbury Canadians Northeast Division	39 33 24 9 3	14 14 14 14 14	13 11 8 3	1 3 6 11 13	0 0 0 0	68 57 33 18 15	7 19 26 38 77
New Jersey Wildcats Long Island Lady Riders New Jersey Lady Stallions New York Magic South Jersey Banshees	42 33 30 9 6	14 14 14 14 14	14 11 10 3 2	0 3 4 11 12	0 0 0 0	76 48 44 13 13	5 29 22 47 65
Western Conference Vancouver Whitecaps Women Seattle Sounders Women Edmonton Aviators Women Denver Lady Cougars Arizona Heatwave Mile High Mustangs Calgary Wildfire Fort Collins Force	40 34 23 19 19 15 6	14 14 14 14 14 14 14	13 11 7 6 6 4 2	0 2 5 7 7 7 12 10	1 1 2 1 1 3 0 3	57 44 21 24 25 18 13	11 12 16 25 36 34 41 45

2004 W-LEAGUE PLAYOFFS

Central Conference Division Finals
Charlotte 2 :: 0 Hampton Roads
Fort Wayne 2 :: 3 Chicago Conference Final Charlotte 1 :: OT :: 2 Chicago Eastern Conference Division Finals Division Finals
Rochester 0 :: 3 Montreal
New Jersey LS 0 :: OT :: 1 Long Island
Western Mass 0 :: OT :: 1 Boston
Conference Semifinals
Montreal 5 :: OT :: 4 Long Island
Boston 0 :: 2 New Jersey W Conference Final Montreal 5 :: 6 New Jersey W Western Conference Conference Final Seattle 0 :: 1 Vancouver **Championship Tournament** @ Ottawa, Ontario August 7-8 Semifianals Chicago 1 :: 2 Vancouver Ottawa 1 :: 2 New Jersey W Third Place Chicago 0 :: 1 Ottawa W-League Championship Vancouver (4) 0 :: PK :: 0 (2) New Jersey W



2003 W-LEAGUE STANDINGS

Central Conference Atlantic Division Hampton Roads Piranhas Charlotte Lady Eagles Northern Virginia Majestics Asheville Splash Greensboro Twisters Midwest Division	Pts 36 27 15 9 6	GP 12 12 12 12 12	W 12 9 5 3	L 0 3 7 9	T 0 0 0 0 0	GF 33 35 16 14 8	GA 5 11 21 24 34
Chicago Cobras Northern Kentucky TC Stars Columbus Lady Shooting Stars Cincinnati Ladyhawks Windy City Bluez	31 17 15 13	12 12 12 12 12	10 5 4 4 3	1 5 5 7 8	1 2 3 1 1	33 16 11 12 18	8 21 15 17 29
Eastern Conference Northeast Division New Jersey Lady Stallions Long Island Lady Riders New Jersey Wildcats New York Magic South Jersey Banshees^ Northern Division	33 27 21 21 0	14 14 14 14 14	11 9 7 7	3 5 7 7 13	0 0 0 0	36 35 29 33 8	11 21 20 25 48
Notine Briston Boston Renegades Ottawa Fury Toronto Inferno New Hampshire Lady Phantoms Rochester Ravens	40 34 19 9	14 14 14 14 14	13 11 6 3 0	0 2 7 11 13	1 1 1 0 1	60 61 32 21 4	5 9 31 53 96
Western Conference Vancouver Whitecaps Women Seattle Sounders Women Denver Lady Cougars Arizona Heatwave Fort Collins Force Mile High Mustangs	31 25 20 18 10 1	12 12 12 12 12 12	10 8 6 6 3 0	1 3 4 6 8 11	1 1 2 0 1	51 35 36 21 16 5	10 8 24 24 39 62

Note: ^ denotes forfeited match and three point deduction

2003 W-LEAGUE PLAYOFFS

Central Conference Division Finals Northern Kentucky 1 :: 9 Chicago Northern Virginia 1 :: 4 Charlotte

Conference Final Charlotte 1 :: 3 Chicago Eastern Conference **Division Finals**

Ottawa 3 :: 2 Boston Long Island 1 :: 3 New Jersey Conference Final New Jersey 2 :: 4 Ottawa

Western Conference

Conference Final Seattle (3) 2 : PK : 2 (1) Vancouver

Championship Tournament @ Virginia Beach, VA August 8 & 10

Semifinals Ottawa 0 :: 3 Chicago Seattle 1 :: 4 Hampton Roads

Third Place Seattle 4 :: 1 Ottawa

ВΡ

8

5

3

8

5 3 3

0

0

8

4

5

1

11

4 4

4 0

Championship Chicago 0 : OT : 1 Hampton Roads

2002 W-LEAGUE STANDINGS

Central Conference Atlantic Division	Pts	Pt%	GP	w	L	т	GF	GA	GD	
Charlotte Lady Eagles	56	0.80	14	12	2	0	42	15	27	
Northern Virginia Majestics	43	0.61	14	9	5	Ö	32	24	8	
Hampton Roads Piranhas	42	0.60	14	8	5	ĭ	36	21	15	
Jacksonville Jade	34	0.49	14	7	6	1	40	38	2	
Greensboro Twisters	23	0.33	14	5	7	2	14	18	-4	
Asheville Splash	15	0.21	14	3	9	2	11	27	-16	
Tampa Bay Extreme	13	0.19	14	2	10	2	14	41	-27	
Midwest Division										
Kansas City Mystics	52	0.80	13	11	2	0	45	16	29	
Memphis Mercury	50	0.77	13	10	2	1	41	20	21	
Chicago Cobras	42	0.65	13	9	3	1	32	18	14	
Windy City Bluez	31	0.48	13	7	6	0	26	25	1	
Cincinnati Ladyhawks	19	0.29	13	4	9	0	21	31	-10	
Northern Kentucky TC Stars	8	0.12	13	2	11 4	0	9	26	-17	
Kentucky Fillies	0	0.00	4	U	4	0	0	18	-18	
Eastern Conference										
Northeast Division						_				
Long Island Lady Riders	48	0.69	14	11	3	0	35	13	22	
New York Magic	45	0.64	14 14	9	3 5	2	44 48	21	23 18	
Maryland Pride New Jersey Wildcats	38 33	0.54	14	7	6	1	48 29	30 21	18	
New Jersey Lady Stallions	26	0.47	14	5	8	1	33	28	5	
South Jersey Banshees	13	0.37	14	3	11	0	21	39	-18	
Rochester Ravens	1	0.13	14	Õ	14	Ô	8	101	-93	
Northern Division		0.01		•	• •	•	•		-	
Boston Renegades	55	0.92	12	11	1	0	55	13	42	
Toronto Inferno	33	0.55	12	7	4	1	26	12	14	
New Hampshire Lady Phantoms	28	0.47	12	6	6	0	23	29	-6	
Ottawa Fury	26	0.43	12	5	5	2	32	15	17	
Rhode Island Rays	0	0.00	11	0	11	0	7	51	-44	
Western Conference										
Vancouver Breakers	49	0.82	12	11	1	0	35	11	24	
Denver Lady Cougars	46	0.77	12	10	2	0	32	14	18	
Arizona Heatwave	37	0.62	12	8	4	0	30	19	11	
Seattle Sounders Select	33	0.55	12	7	5	0	27	16	11	
Mile High Mustangs	15	0.25	12	3	8	1	16	30	-14	
Oklahoma Outrage	16	0.27	12	3	8	1	20	33	-13	
Fort Collins Force	9	0.15	12	2	10	0	14	33	-19	
Albuquerque Crush	6	0.10	12	1	11	0	11	44	-33	

2002 W-LEAGUE PLAYOFFS

Chicago 2 @ Memphis 4 Hampton Roads 3 @ Northern Virginia 2 Conference Semifinals @ Kansas City Memphis 2, Charlotte 4 Hampton Roads 6, Kansas City 0 Conference Final @ Kansas City Hampton Roads 1, Charlotte 2 (OT) Eastern Conference Conference Semifinals Toronto 0 @ Boston 8

New York 1 @ Long Island 3 Conference Final Long Island 2 @ Boston 4 Western Conference First Round @ Denver Seattle 5, Arizona 1 Conference Final @ Denver

Seattle 1, Denver 2 (OT) Semifinals @ Vancouver Denver 1, Boston 2 Charlotte 1 (5), Vancouver 1 (4) (PK) Third Place

@ Vancouver Denver 0, Vancouver 2 Championship @ Vancouver Saturday, August 9, 2002 Charlotte 0, Boston 3



2001 W-1 STANDINGS

Eastern Conference Maryland Pride Hampton Roads Piranhas Tampa Bay Extreme New Jersey Lady Stallions Jacksonville Jade	GP 14 14 14 14 14	W 13 10 5 5	L 0 2 7 9	T 1 2 2 0 1	GF 32 38 22 19	GA 11 9 22 26 30	BP 6 7 3 3 2	Pts 59 49 25 23 23
Northern Conference Long Island Lady Riders Toronto Inferno Boston Renegades Springfield Sirens Ottawa Fury Laval Dynamites New York Magic Rochester Ravens	14 14 14 14 14 14 14 14	11 9 9 5 3 2	2 3 2 3 6 10 10	1 2 3 2 3 1 2	36 40 40 33 22 22 21 1	11 18 9 14 17 32 36 85	6 9 5 5 3 5 3 0	51 47 44 43 26 18 13 0
Western Conference Vancouver Breakers Texas Odyssey Seattle Sounders Select Women Fort Collins Force Mile High Mustangs Arizona Heatwave	14 14 14 14 14 14	12 7 7 6 5	1 6 3 7 6 9	1 1 4 1 3 0	39 34 19 20 23 18	9 21 15 25 22 30	7 5 2 3 4 3	56 34 34 28 27 23
2001 W-2 STANDING Central Conference* Chicago Cobras Cincinnati Ladybawks	NG5 GP 11	W 9	L 2 3	T 0	GF 29	GA 6	BP 6	Pts 42

LUUI II L JIANUN								
Central Conference [^]	GP	w	L	Т	GF	GA	BP	Pts
Chicago Cobras	11	9	2	0	29	6	6	42
Cincinnati Ladyhawks	12	8	3	1	35	20	6	39
Kentucky Fillies	12	7	4	1	22	21	3	32
Indiana Blaze	12	4	7	1	14	17	1	18
Cleveland Eclipse	11	3	7	1	14	23	1	14
Windy City Bluez	12	0	10	2	10	37	0	2
Eastern Conference [^]								
Charlotte Lady Eagles	12	11	1	0	50	9	11	55
South Jersey Banshees	12	7	4	1	23	15	5	34
New Hampshire Lady Phantoms	11	5	6	0	23	35	5	25
Northern Virginia Majestics	12	4	7	1	23	21	4	21
Piedmont Spark	12	4	8	0	19	35	1	17
Rhode Island Rays	9	2	7	0	13	29	2	10
New Jersey Wildcats	10	2	8	0	10	41	0	8
Western Conference								
Memphis Mercury	12	11	1	0	54	12	10	54
Kansas City Mystics	12	7	4	1	27	23	5	34
Oklahoma Outrage	12	6	5	1	36	29	4	29
Denver Lady Cougars	12	5	6	1	29	22	2	23
Houston Tornados	12	0	12	0	1	74	0	0
A Decetes standings beard as asist as			- 40.04			-161-16		1

^{^ -} Denotes standings based on point percentage (points divided by points possible) for unequal games

2001 W-1 PLAYOFF5

Northern Conference
Semifinals
Boston 4 @ Toronto 1
Springfield 1 @ Long Island 2
Final
Boston 3 @ Long Island 1
Eastern Conference
Final
Tampa Bay 0 @ Maryland 2
Western Conference
Final
Texas 0 @ Vancouver 3
Semifinals
Boston 3, Maryland 0
Vancouver 1, Hampton Roads 0
Final
Boston 5, Vancouver 1
2001 W-2 PLAYOFF5

2001 W-2 PLAYOFF5 Central Conference

Central Conference
Oklahoma 8 @ Kansas City 5
Eastern Conference
South Jersey 0 @ Charlotte 4
Semifinals
Memphis 3, Chicago 2
Charlotte 3, Oklahoma 1
Final
Final
Charlotte 3, Memphis 1

2000 W-1 STANDINGS

Northern Conference Toronto Inferno Laval Dynamites Ottawa Fury Rochester Ravens	GP 14 14 14 14	W 8 7 6 2	L 5 6 5	T 1 1 3 0	GF 24 29 21 19	GA 28 18 15 40	BP 2 6 2 3	Pts 35 35 29 11
Northeastern Conference Boston Renegades Long Island Lady Riders Maryland Pride New Jersey Lady Stallions	14 14 14 14	11 10 9 4	2 3 4 9	1 1 1	43 40 32 20	11 14 19 29	7 7 6 3	52 48 43 20
Southern Conference Raleigh Wings Tampa Bay Extreme Hampton Roads Piranhas Jacksonville Jade	14 14 14 14	12 7 7 3	0 6 6 11	2 1 1 0	50 30 32 11	7 20 21 47	8 6 6 1	58 35 35 13
Western Conference Chicago Cobras Denver Diamonds Fort Collins Force North Texas Heat	14 14 14 14	14 9 8 7	0 4 5 7	0 1 1 0	51 49 36 35	2 8 21 25	10 8 6 5	66 45 39 33

2000 W-1 PLAYOFF5

Semifinals
@ Raleigh, North Carolina
Friday, August 11, 2000
Toronto 1 vs. Chicago 3
Boston 0 vs. Raleigh 3
Third Place
@ Raleigh, North Carolina
Sunday, August 13, 2000
Toronto 1 vs. Boston 6
Championship
@ Raleigh, North Carolina
Sunday, August 13, 2000
Raleigh 1 (2) vs. Chicago 1 (4) (PK)



2000 W-2 STANDINGS

Atlantic Conference Charlotte Lady Eagles Atlanta Classics Northern Virginia Majestics Piedmont Spark Delaware Genies	GP 12 12 12 12 12	W 8 7 5 2 2	L 3 4 5 10	T 1 1 2 0 0	GF 24 20 30 25 7	GA 20 21 18 38 46	BP 4 3 5 1	Pts 37 32 27 11 9
Central Conference Indiana Blaze Cincinnati Ladyhawks Cleveland Eclipse Kentucky Fillies Rockford Dactyls	12 12 12 12 12	9 6 4 3 2	2 4 7 7 10	1 2 1 2 0	34 35 26 21 12	20 21 28 30 61	6 6 4 3 3	43 32 21 17 11
Northern Conference Springfield Sirens New Brunswick Power New York Magic New Hampshire Lady Phantoms Rhode Island Rays New Jersey Wildcats	12 12 12 12 12 12	11 6 6 5 4 2	1 5 5 7 8 10	0 1 1 0 0	35 29 27 23 22 15	19 19 20 37 39 44	6 6 4 4 4 3	50 31 29 24 20 11
Western Conference Oklahoma Outrage Colorado Gold Houston Tornados Austin Lady Lone Stars	12 12 12 12	7 7 3 0	4 4 9 12	1 1 0 0	29 33 13 3	24 18 54 52	5 4 0 0	34 33 12 0

2000 W-2 PLAYOFFS

@ Springfield, Massachusetts Friday, August 4, 2000 Charlotte 2 vs. Indiana 1 (OT) Oklahoma 1 vs. Springfield 5 Third Place @ Springfield, Massachusetts Sunday, August 6, 2000 Oklahoma 1 vs. Indiana 2 (OT) Championship @ Springfield, Massachusetts Sunday, August 6, 2000 Charlotte 1 vs. Springfield 2

1999 W-1 STANDINGS

Northern Conf	erence	GP	w	L	sw	SL	GF	GA	BP	Pts
Maryland Pride		14	10	4	0	1	43	16	7	48
Long Island Lad		14	10	4	1	1	30	12	7	46
Boston Renega	ides	14	11	3	2	1	35	12	4	45
New Jersey La	dy Stallions	14	9	5	1	2	39	21	4	40
Laval Dynamite	is.	14	5	9	0	1	19	28	3	24
Delaware Geni	es	14	2	12	2	0	5	47	0	4
Southern Conf	ference									
Raleigh Wings		14	13	1	1	0	51	5	8	58
Atlanta Classic	S	14	10	4	0	0	52	21	8	48
Tampa Bay Ext	reme	14	8	6	1	0	20	28	3	33
Charlotte Spee	d	14	4	10	0	1	19	45	2	19
Jackson Calyps	80	14	1	13	0	0	8	52	1	5
Central Confe	rence									
Chicago Cobra	S	14	14	0	0	0	54	4	10	66
Denver Diamor	nds	14	12	2	0	0	36	10	10	55
Fort Collins For	ce	14	6	8	0	1	18	28	1	26
Toronto Inferno		14	3	11	0	0	24	40	3	15
Rochester Rave	ens	14	2	12	0	1	10	38	1	10

1999 W-1 PLAYOFF5

Divisional Playoffs
Long Island 1 @ Maryland 4
Tampa Bay 0 @ Atlanta 1
Denver 0 @ Chicago 1
W-1 Championship
Friday August 13, 1999
@ Raleigh, North Carolina
Atlanta 1, Chicago 4
Maryland 1, Raleigh 4
Sunday August 15, 1999
@ Raleigh, North Carolina
Third Place
Atlanta 0, Maryland 3
Championship
Raleigh 2 (SO)

1999 W-2 STANDINGS

North Conference	GP 12	W 9	L 3	SW 0	SL 0	GF 27	GA 10	BP 5	PTS 41
Springfield Sirens New York Magic	12	8	4	0	0	45	17	6	38
Central Jersey Splash	12	8	4	Ô	Ö	30	15	5	37
New Jersey Wildcats [^]	12	4	8	Ö	1	29	37	3	17
Rhode Island Ravs	11	3	8	ō	0	11	36	1	13
New Hampshire Lady Phantoms^	12	1	11	1	0	10	61	0	0
South Conference									
Piedmont Spark	12	9	3	0	1	33	22	6	43
Hampton Roads Piranhas	12	8	4	0	0	32	23	7	39
Jacksonville Jade	12	6	6	1	0	20	22	2	24
Miami Gliders [^]	11	4	7	1	0	16	19	3	11
Northern Virginia Majestics	11	0	11	0	0	10	53	0	0
Central Conference									
Midwest Division									
Indiana Blaze	12	8	4	0	0	33	16	7	39
Cleveland Eclipse	12	8	4	0	0	31	18	6	38
Kalamazoo Quest	12	5	7	1	0	15	35	3	21
Rockford Dactyls	12	1	11	0	1	11	35	2	7
Southwest Division									
North Texas Heat	10	8	2	0	1	46	8	7	40
Austin Lady Lone Stars	10	6	4	1	0	23	16	3	25
Houston Tornados	10	2	8	0	0	11	28	1	9

[^] New Jersey & New Hampshire received a three point deduction, Miami six points, due to forfeits

1999 W-2 PLAYOFF5

Hampton Roads 1 @ Piedmont 0.

New York 4 @ Cent. Jersey 3 (SO)
Indiana 0 @ North Texas 1 (OT)
Championships
Friday August 6,1999
@ Springfield, Massachusetts
New York 0, North Texas 1 (SO)
Hampton Roads 3, Springfield 4
Sunday August 8,1999
@ Springfield, Massachusetts
Third Place
Hampton Roads 0, New York 1
Championship
North Texas 5, Springfield 1



1998 W-1 STANDINGS

Northern Conference	GP	W	Ļ	GF	GΑ	PTS	SW	SL
Boston Renagades	14	11	3	30	14	33	0	0
Maryland Pride	14	10	4	24	11	28	1	0
Long Island Lady Riders	14	10	4	31	14	24	3	0
Delaware Genies	14	5	9	23	27	13	1	2
New Jersey Wildcats	14	3	11	18	53	7	1	1
Central Conference								
Chicago Cobras	14	11	3	54	15	33	0	0
Denver Diamonds	14	11	3	45	21	33	0	0
New Jersey Lady Stallions	14	11	3	43	10	33	0	0
Columbus Ziggx	14	7	7	34	31	21	0	0
Rochester Ravens	14	4	10	18	29	12	0	2
Buffalo Ffillies	6	0	6	6	24	0	0	0
Southern Conference								
Raleigh Wings	14	14	0	58	9	42	0	0
Atlanta Classics	14	9	5	38	27	27	0	0
Jackson Calypso	14	6	8	25	36	18	0	0
Tampa Bay Extreme	14	6	8	32	24	18	0	0
Charlotte Speed	14	5	9	36	31	15	0	1

1998 W-2 STANDINGS

Northern Conference New York Magic Finger Lakes Heartbreakers Central Jersey Splash Connecticut Lady Wolves New Hampshire Lady Phantoms Rhode Island Rays	GP 11 12 12 12 12 12	W 9 6 5 4 5 2	L 2 6 7 8 7 10	GF 33 14 16 11 11	GA 2 24 19 20 32 34	Pts 27 16 15 12 9 6	SW 0 1 0 0 3 0	SL 1 0 0 0 2
Central Conference Cleveland Eclipse Fort Collins Force Indiana Blaze Kalamazoo Quest Rockford Dactyls	12 12 12 12 12	9 7 5 4 2	3 5 7 8 10	31 36 17 14 18	20 23 34 44 30	23 21 13 10 6	2 0 1 1 0	0 0 1 0 3
Southern Conference Miami Gilders Hampton Roads Piranhas Alabama Angels Orlando Ladyhawks	12 12 12 12	9 5 2 0	3 7 10 12	51 21 7 4	18 28 62 61	27 13 6 0	0 1 0 0	0 0 0

1998 W-1 PLAYOFFS

Conference Finals Northern Conference Maryland 2, Long Island 1 Southern Conference Raleigh 2, Atlanta 1 **Central Conference** New Jersey 1, Chicago 0 Semifinals Raleigh 5, Maryland 0 Boston 2, New Jersey 0 Third Place Game New Jersey 1, Maryland 0 (SO) W-1 Championship Raleigh 4, Boston 3

1998 W-2 PLAYOFFS

Conference Finals Northern Conference New York 1, Finger Lakes 0 Central Conference Fort Collins 1, Cleveland 0 Semifinals Hampton Roads 2, New York 1 Fort Collins 4, Miami 0 Third Place New York 3, Miami 0 Championship Fort Collins 3, Hampton Roads 1

1997 W-LEAGUE STANDINGS

West Division California Storm Denver Diamonds NorCal Shockwaves Silicon Valley Red Devils San Francisco Night Hawks Fort Collins Force	GP 10 10 10 10 10	W 9 9 5 4 2	L 1 1 5 6 8 9	GF 27 25 20 15 14 10	GA 12 5 17 17 23 37	PTS 27 25 13 12 6 1	SW 0 1 1 0 0	SL 0 0 1 2 0
Midwest Division Chicago Cobras Columbus Ziggx Indiana Blaze Rockford Dactyls Cleveland Eclipse Madison Freeze	10 10 10 10 10 10	9 6 5 4 1	1 4 5 5 6 9	24 26 28 21 17	8 22 20 16 27 36	27 16 15 15 12 3	0 1 0 0 0	0 0 1 0 0
Northeast Division Long Island Lady Riders Rochester Ravens Boston Renegades Connecticut Lady Wolves New York Magic Buffalo Ffillies Rhode Island Rays	10 10 10 10 10 10	9 8 7 4 3 3	1 2 3 6 7 7	19 23 23 26 15 14 7	5 12 13 19 18 26 33	25 24 21 12 9 9	1 0 0 0 0	1 0 0 0 1 0
Mid-Atlantic Division Maryland Pride Hampton Roads Piranhas Delaware Genies Central Jersey Splash Philadelphia Frenzy New Jersey Wildcats	9 10 10 9 10	8 7 6 4 3	1 3 4 5 7 8	24 20 19 22 12 12	12 14 15 15 23 29	22 21 18 12 3 3	1 0 0 0 0	0 0 0 1 0
South Division Atlanta Classics Carolina Speed Dallas Lightning Tampa Bay Extreme Jackson Calypso Mississippi Gulf Coast Chaos Alabama Angels	10 10 9 10 10 9	7 7 6 5 5 3 2	3 3 5 5 6 8	30 20 25 17 17 8 12	8 10 14 16 24 15 28	21 19 16 15 15 7 6	0 1 1 0 0 1	2 0 0 0 0 1

1997 W-LEAGUE PLAYOFF5

Divisional Playoffs West Division Long Island 1, Boston 0 (SO) Mid-Atlantic Division Maryland 7, Hampton Roads 0 **South Division** Atlanta 1. Carolina 0 **Midwest Division** Chicago 2, Columbus 1 (OT) **West Division** California 5, NorCal 1 Swizzlin' Six Long Island 1, Maryland 0 California 2, Atlanta 0 Chicago 5, Rochester 0 Maryland 3, Chicago 2 California 3, Long Island 2 Rochester 1, Atlanta 0 Third Place Maryland 4, California 3 W-League Championship Long Island 2, Chicago 1 (SO)



1996 W-LEAGUE STANDINGS

Western Conference	GP	W	L	GF	GA	Pts	SW
Denver Diamonds	10	8	2	23	8	24	0
Nitemares of Southern California	10	7	3	24	15	21	0
Silicon Valley Red Devils	10	7	3	26	20	19	1
Sacramento Storm	10	6	4	20	18	18	0
San Francisco Night Hawks	9	4	5	11	15	12	0
NorCal Shockwaves	10	1	9	11	23	1	1
Central Conference							
Dallas Lightning	10	9	1	41	10	27	0
Chicago Cobras	10	8	2	35	11	24	0
Columbus Ziggx	10	7	3	27	15	21	0
Rockford Dactyls	9	4	5	21	23	12	0
Cleveland Eclipse	5	3	2	17	10	9	0
Madison Freeze	6	2	4	9	16	6	0
Buffalo Ffillies	10	0	10	6	41	0	0
Eastern Conference							
Maryland Pride	10	9	1	34	11	27	0
Long Island Lady Riders	10	7	3	18	9	21	0
Connecticut Lady Wolves	10	6	4	20	14	18	0
Rochester Ravens	10	7	3	20	11	17	2
Hampton Roads Piranhas	10	5	5	16	12	15	0
Boston Renegades	9	5	4	14	12	13	1
New Jersey Wildcats	10	5	5	19	26	13	1
Philadelphia Frenzy	10	4	6	16	18	12	0
Alabama Angels	5	3	2	11	9	9	0
Rhode Island Lady Rays	10	1	9	13	32	3	0

1996 W-LEAGUE PLAYOFFS

Swizzlin' Six Denver 3, Columbus 1 Maryland 1, Chicago 0 Dallas 4, Rockford 0 Chicago 3, Denver 0 Columbus 1, Dallas 0 (SO) Maryland 4, Rockford 0 W-League Championship Maryland 3, Dallas 0

1995 W-LEAGUE STANDINGS

Western Division Southern California Nitemares San Francisco Wings Sacramento Storm San Diego Lady Top Guns Arizona Heatwave Central Division	GP 9 9 9	W 7 7 5 2 2	L 2 2 4 7 6	GF 31 20 22 16 5	GA 12 12 17 20 25	PTS 64 62 49 24 15	SW 0 0 0 0	SL 0 0 0 1
Rockford Dactyls Texas Lightning Cincinnati Leopards Columbus Ziggx	9 8 9 10	8 6 5 5	1 2 4 5	38 31 22 24	5 12 26 26	72 56 49 47	0 0 0	0 0 0
Eastern Division Long Island Lady Riders Pennsylvania Freedom Connecticut Lady Wolves Massachusetts Bay Crusaders Boston Tornado Baltimore Lady Bays Hampton Roads Piranhas Rhode Island Rays	10 10 10 10 10 9 6	9 7 4 6 4 4 0	1 3 6 4 6 5 6 9	30 11 16 20 16 16 7	11 10 16 14 17 14 26 22	78 53 52 49 44 37 7	1 1 1 2 0 0 0	0 1 1 1 2 0 0

1995 W-LEAGUE PLAYOFF5

Swizzlin' Six Southern California 3, Rockford 0 Texas 1, Pennsylvania 0 Long Island 0, Cincinnati 0 Rockford 2, Pennsylvania 1 Long Island 1, Texas 0 Southern California 2, Cincinnati 0 W-League Championship Long Island 2, Southern California 0







2011 Champions Boys U20 Columbus Crew Juniors U17 Ironbound SC U16 TSF Academy U15 Princeton Soccer U14 Brandon Flames U13 Brandon Flames U12 Cleveland Internationals 2010 Champions U20 Columbus Crew Juniors U17 TSF Academy Ironbound SC U16 U15 Coquitlam Metro-Ford SC U14 Chicago Magic **Ū13** Chicago Magic 2009 Champions 1120 New York Red Bulls U17 Schulz Academy Coastal WFC U16 U15 RSL Florida 1114 Schulz Academy West Pines United 1113 2008 Champions Chicago Fire TSF Academy 1117 Mountain WFC 1116 U15 West Coast FC 1114 Cal Odyssey U13 Diablo SC 2007 Champions U20 PDA U17 Chicago Magic U16 Los Angeles Football Club U15 Arsenal FC U14 Arsenal FC U13 Weston SC 2006 Champions U20 West Kendall HC United U17 U16 Schulz Academy U15 Chicago Magic U14 Chicago Magic U13 Cal Odyssey 2005 Champions U19 HC United U18 MPS Boston Bulldogs 1117 Storm Academy 1116 MetroStars U15 Schulz Academy 1114 De Anza SC 1113 Michigan Wolves 2004 Champions U19 Ruckus SC U17 Chicago Magic U16 Chicago Magic U15 Charlotte SC U14 Schulz Academy 2003 Champions U19 Cleveland Force Jrs U17 West Kendall U16 Santa Rosa United U15 Chicago Magic 1114 Chicago Magic 2002 Champions U17 CASL New York Freedoms U16 U15 Fremont SC CASL U14 2001 Champions Boston Bulldogs 1118 1116 FC Delco

DC United

Atlanta Fire

CASL

Super Nova & SYCSO (weather)

West Kendall Optimist

Central Jersey Riptide

Girls
Triangle FC
MPS Renegades
Seacoast United
Seacoast United
Kalamazoo Kingdom
Atlanta Fire
Long Island Rough Riders

Princeton Soccer Ottawa Fury Washington Freedom Washington Freedom Northern Virginia Majestics Kings Soccer Academy

Triangle FC Cleveland Internationals Coastal WFC Quickstrike Seacoast United Northern Virginia Majestics

Triangle FC MPS Cape Cod Chicago Magic Arsenal FC Atlanta Silverbacks CASL

Parsippany SC
Ohio Elite Soccer Academy
Cleveland Internationals
Cleveland Internationals
Santa Clarita United
Cleveland Internationals

Washington Freedom West Coast FC Chicago Magic Real Southern California Washington Crossfire Arsenal FC

Northern Virginia Majestics Black Watch SC Match Fit Academy Parsippany SC Chicago Magic Match Fit Academy Cleveland Internationals

Cape Cod Lady Crusaders Boston Renegades Mustang SC Seacoast United Cleveland Internationals

Intense Soccer Academy Cape Cod Lady Crusaders Parsippany SC Mustang SC

PDA

Northern Virginia Majestics

U14 2000 Champions

U15

U14

U14

1999 Champions

UMBRO - A LONG HISTORY WITH USL

Umbro's involvement with USL since 1996 will continue into 2012 as the two organizations continue a new partnership following the sale of USL by Nike.

Umbro was acquired by Nike at the beginning of 2008, and Nike maintained Umbro as its own unique identity and brand as it has done with other subsidiaries such as Converse, Cole Haan and Hurley.

Formerly a part owner of USL, Umbro had reaffirmed its commitment to United Soccer Leagues in 1999 and 2006 when it announced Umbro International, Ltd. had purchased an additional 30 percent of USISL, Inc. stock on both occasions. The apparel manufacturers had been involved with the ownership of USL since first acquiring partial ownership in 1996.

Umbro, one of the world's leading international brands of soccer uniforms, footwear, equipment and soccer-related apparel, is the proud sponsor and official equipment supplier of United Soccer Leagues.

Founded in 1924, Umbro built a strong reputation as supplier to the world's best soccer teams and leading grass roots sponsor of the game in the United States. Umbro and its double diamond logo are recognized on all seven continents, in the sport's largest arenas, which are home to the world's greatest soccer teams.

Umbro's vast knowledge of the equipment needs of soccer players, its commitment to excellence, and its dedication to producing the very best soccer products are major factors in the company's emergence as a complete soccer resource and one of the leading soccer apparel companies in the United States.

Utilizing four major hubs in the United States,

USL PARTNERSHIPS

United Soccer Leagues has outstanding partners in various categories which enhance the operations of its leagues and teams. The current partnership roster includes Prozone Sports, The Sport Source, Demosphere, Uni-Sport, T4 Soccer and Enterprise Rent-A-Car.



England, Brazil and the Far East (Hong Kong), the company is structured as a multi-national organization, a key to making an impact on a truly international sport.

Umbro's knowledge of what it takes to play soccer, along with its long association with the world's best players, has positively influenced the company's ability to produce high-performance soccer products.

Well-positioned as a technological leader, Umbro has also been highly successful in spearheading soccer performance fabrics for match play and training sessions. Umbro uniforms are built with superior moisture transportation qualities, making them equally comfortable in autumn weather, when most of the world plays soccer, to the hot, humid environments that surround the World Cup.

Umbro was the first company to take fabric made from recycled materials and put it on the professional playing field.

The name Umbro is derived from the original name of the business – Humphreys Brothers. In 1924, Harold and Wallace Humphreys started their company with \$50 in capital, two sewing machines, a slot-knife cutter and a delivery motorcycle.











MLS DIRECTORY



420 5th Avenue, 7th Floor • New York, NY 10018 www.mlssoccer.com • P: (212) 450-1200 • F: (212) 450-1300

MSL/SOCCER UNITED MARKETING EXECUTIVES

Commissioner - Don Garber
Major League Soccer President - Mark Abbott
Soccer United Marketing President - Kathy Carter

MLS/SUM COMMUNICATIONS

Executive Vice President, Communications - Dan Courtemanche (212) 450-1225, dan.courtemanche@mlssoccer.com
Senior Director, International Communications - Marisabel Munoz

(212) 450-1262, marisabel.munoz@mlssoccer.com

Director, Communications - Will Kuhns

(212) 450-1206, will.kuhns@mlssoccer.com

Director, Corporate Communications - Sean Dennison

(212) 450-1223, sean.dennison@mlssoccer.com

Manager, Communications – Lauren Brophy (212) 450-1227, lauren.brophy@mlssoccer.com

Chicago Fire

P.R. Contact: Brendan Hannan - (708) 496-6764 bhannan@chicago-fire.com

Chivas USA

P.R. Contact: Rodrigo Ochoa – (310) 630-3619 rochoa@cdchivasusa.com Richard Castillo – (310) 630-4583 reastillo@cdchivasusa.com

Colorado Rapids

P.R. Contacts:
David Lindholm – (303) 727-3503
Dlindholm@dsgpark.com
Rachel Sweeney – (303) 727-3508
RSweeney@dsgpark.com

Columbus Crew

P.R. Contact: Dave Stephany - (614) 447-4190 dstephany@thecrew.com Marco Rosa – (614) 447-4176 MRosa@thecrew.com

D.C. United

P.R. Contact: Kyle Sheldon - (202) 587-5450 ksheldon@dcunited.com Ryan Tronovich - (202) 587-5429 RTronovitch@dcunited.com

FC Dallas

P.R. Contacts: Leigh Anne Gullett - (469) 365-0054 Igullett@fcdallas.net Jason Minnick - (469) 365-0068 JMinnick@fcdallas.net

Houston Dynamo

P.R. Contact: Lester Gretsch - (713) 276-7522 Igretsch@houstondynamo.com Matt Pedersen – (713) 276-7520 MPedersen@houtsondynamo.com

Sporting Kansas City

P.R. Contacts: Rob Thomson - (913) 387-3405 rthomson@sportingkc.com Kurt Austin - (913) 387-3417 KAustin@sportingkc.com

Los Angeles Galaxy

P.R. Contacts: Justin Pearson - (310) 630-2216 jpearson@lagalaxy.com Jaime Cardenas - (310) 630-2215 jcardenas@lagalaxy.com

New England Revolution

P.R. Contacts: Lizz Summers - (508) 549-0496 lizzs@revolutionsoccer.net Missy Wade - (508) 384-4372 MissyW@revolutionsoccer.net

Red Bull New York

P.R. Contacts: Jurgen Mainka - (973) 268-7247 Jurgen.Mainka@newyorkredbulls.com Brian Tsao - (201) 583-7016 btsao@newyorkredbulls.com

Philadelphia Union

P.R. Contacts: Aimee Cicero - (610) 497-8186 acicero@philadelphiaunion.com

Portland Timbers

P.R. Contacts: Chris Metz - (503) 553-5433 CMetz@pgepark.com Mark Kostic - (503) 553-5415 MKostic@pgepark.com

Real Salt Lake

P.R. Contacts: Trey Fitz-Gerald - (801) 924-8583 tfitz@realsalttake.com John Koluder - (801) 924-8584 ikoluder@realsaltlake.com

San Jose Earthquakes

P.R. Contacts: Jed Mettee - (408) 556-7723 jmettee@sjearthquakes.com Frank Stranzl - (408) 556-7774 FStranzl@sjearthquakes.com

Seattle Sounders FC

P.R. Contacts:
Mike Ferris - (425) 203-8304
MikeFe@soundersfc.com
Suzanne Lavender - (425) 203-8024
suzannel@seahawkssoundersfc.com

Toronto FC

P.R. Contacts: Mike Masaro - (416) 815-5400 x 5375 MMasaro@torontofc.ca

Vancouver Whitecaps FC

P.R. Contacts:
Carly Thorson Jokic – (604) 669-9283 x2260
CThorsonJokic@whitecapsfc.com
Nathan Vanstone - (604) 629-2251
nvanstone@whitecapsfc.com



FEDERATION DIRECTORIES



Canadian Soccer Association

237 Metcalfe Street Ottawa, ON K2P 1R2

media@soccercan.ca • www.canadasoccer.com

P: (613) 237-7678 • F: (613) 237-1516

Administration General Secretary - Peter Montopoli

Director of Communications - Richard Scott

Marketing Manager - Dominic Martin



Bermuda Football Association

48 Cedar Avenue

P.O. Box HM 745 • Hamilton, Bermuda

bfa@northrock.bm • www.bermudafa.com P: 441.295.2199 • F: 441.295.0773

Administration

President - Larry Mussenden

General Secretary - David Sabir



United States Soccer Federation

1801 South Prairie Avenue

Chicago, IL 60616

(first initial)(last name)@ussoccer.org • www.ussoccer.com

P: (312) 808-1300 • F: (312) 808-1301

Administration

President - Sunil Gulati

Executive Vice President - Mike Edwards

Chief Executive Officer / Secretary General - Dan Flynn

Communications

Senior Manager of Communications - Neil Buethe

Men's National Team Press Officer - Michael Kammarman

Women's National Teams Press Officer (@ HDC) - Aaron Heifetz

Communications Coordinators - David Applegate, Elizabeth Sanchez, Kate

McMaster, Phillip Faniola

At Large Council Members - US Soccer Federation

American Youth Soccer Organization (AYSO)

P: 800-USA-AYSO

F: 310-643-5310

www.soccer.org

Soccer Association for Youth (SAY)

P: 513-769-3800

F: 769-0500

www.saysoccer.org

United States Specialty Sports Association

www.usssa.com

US Power Soccer

www.powersoccerusa.net

PDL & W-LEAGUE PLAYERS SELECTED IN PRO DRAFTS

MAJOR LEAGUE SOCCER

Led by No. 1 overall selection Andrew Wenger, the PDL saw 26 players move into the professional ranks at the 2012 Major League Soccer SuperDraft in January, continuing the league's success in helping develop young professionals for the next level.

Wenger, who played for Reading United in 2010 and the Carolina Dynamo in 2011, was selected by expansion franchise the Montreal Impact. Six PDL players were selected in the Top 10, with Wenger being joined by former Washington Crossfire standout Kelyn Rowe selected third by the New England Revolution and Orange County Blue Star's Luis Silva fourth by Toronto FC.

The standout franchise of the SuperDraft was the Chicago Fire's PDL side, which produced a record 11 selections overall. Led by Austin Berry, who was selected by the Fire's senior side, the Fire also saw Aaron Maund (Toronto), Andrew Duran (Seattle), Tommy Meyer (L.A. Galaxy), Calum Mallace (Montreal), Chris Estridge (Vancouver), Tyler Polak (New England), Brendan King (Portland), Greg Jordan (Philadelphia) and Kenney Walker (L.A. Galaxy) taken in the first two rounds.

In addition to Wenger, Reading also saw Matt Hedges selected by FC Dallas and Raymon Gaddis join United's MLS affiliate the Philadelphia Union. Silva was joined in being selected by Blue Star All-League selection Chandler Hoffman, now with the Philadelphia Union, while Southwest Division rivals the Ventura County Fusion saw alumni Sam Garza and Jacob Hustedt both selected by San Jose.

All of this year's selections are hoping to follow in the footsteps of Reading United alum C.J. Sapong, who had a stellar rookie season for Sporting Kansas City to earn MLS Rookie of the Year honors. With 111 alumni selected in the past three seasons - more than 70 percent of the players selected - the PDL continues to act as a proving ground for future professionals.

WOMEN'S PROFESSIONAL SOCCER

2011 W-League Rookie of the Year Sydney Leroux led the W-League alumni as the No. 1 selection in the Women's Professional Soccer Draft, with 11 of the 23 selections having previously played in the league.

Leroux was the third consecutive W-League alum taken with the No. 1 pick, following the Pali Blues duo of Tobin Heath and Alex Morgan. She was set to be joined on the Atlanta Beat by the Atlanta Silverback's Katy Frierson, and Seattle Sounders Women's Kate Deines.

The trio, and other drafted players such as Camille Levin (Pali Blues), Ingrid Wells (New Jersey Rangers) and Tori Huster (Colorado Rush), were left without a team in late January, however, as WPS cancelled its 2012 season.

Leroux and Deines will be teammates this summer, along with U.S. Women's National Team members Morgan and Hope Solo, with the Seattle Sounders Women for the upcoming W-League season as the longest continually operated women's league in North America assumed the mantle of the top competitive women's league on the continent



Sydney Leroux



USL MAKING A DIFFERENCE KIDS KICKING CANCER



A cancer diagnosis for a child can translate into missing typical childhood experiences, such as playing soccer, that are often taken for granted. Due to treatment and other various factors, some children may find it challenging to participate in sports teams and athletic events with their friends and family. However, exercise and activity can lead to a healthier lifestyle for kids – physically and emotionally – and frequently aid childhood and adolescent cancer survivors in their development. USL has teamed up with Iris S. & Bert L. Wolstein's Kids Kicking Cancer program in an effort to provide children with this opportunity.

United Soccer Leagues recognizes and understands the importance of the outstanding work being done by Kids Kicking Cancer, and has chosen to offer its unwavering support to this much-needed program.

Although the initiative has expanded since its founding to include golf, tennis, basketball, and swimming, the Kids Kicking Cancer program began with a soccer clinic in 2006. To this point, UH-Rainbow Babies and Children's Hospital has been the primary host of this annual soccer event in Cleveland for the past four years. With the support and reach of USL, which has teams in more than 100 markets, the Kids Kicking Cancer program will collaborate with USL clubs to expand the initiative across North America. The clinics at the local level will continue to serve the same purpose: encouraging cancer patients to be active and to recognize the health benefits of physical activity.



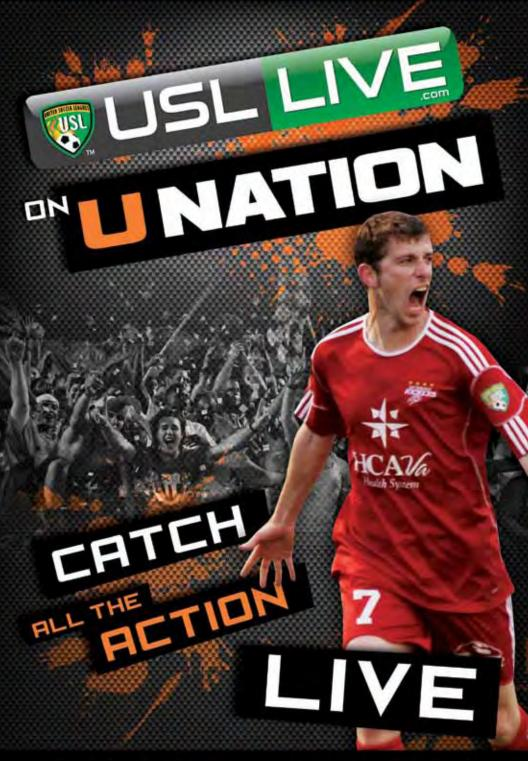
ABOUT IRIS S. & BERT L. WOLSTEIN S KIDS KICKING CANCER PROGRAM

Iris S. & Bert L. Wolstein's Kids Kicking Cancer (http://www.rainbowbabies.org/kkc) program emerged from a generous \$1 million gift from Iris S. Wolstein, in memory of her husband Bert L. Wolstein, and a tradition was born. It is the largest gift UH Rainbow Babies & Children's Hospital (http://www.rainbowbabies.org) in Cleveland, Ohio has ever received to address physical fitness in chronically ill children. Kids Kicking Cancer allows UH Rainbow Babies & Children's Hospital, in partnership with the University Hospitals Ireland Cancer Center, to offer a series of annual athletic skills clinics for children on and off treatment for cancer.

In addition to offering free soccer, golf, tennis, basketball and swimming clinics, Kids Kicking Cancer presents an annual 12-week exercise program to encourage physical activity and fitness at home year-round. Pediatric sports medicine experts and licensed physical therapists incorporate athletic conditioning; registered dieticians teach proper diet and nutrition; and skilled therapists lead group psychosocial support and lessons in self-esteem, confidence and self-awareness.







WWW USLLIVE COM





UMBRO GEOMETRA



UMBRO IS THE PROUD SPONSOR OF UNITED SOCCER LEAGUES